

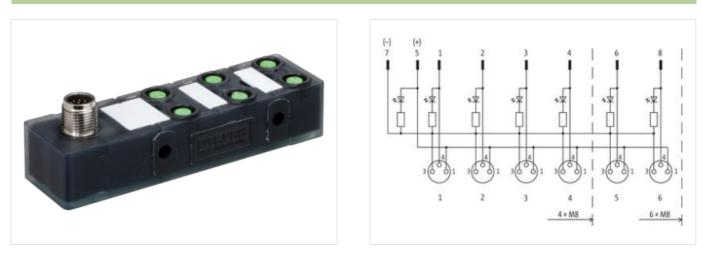
EXACT8, 6XM8, 3 POLE

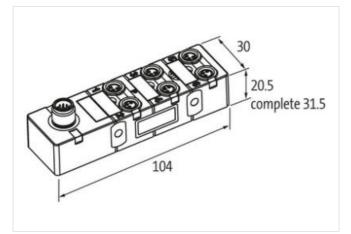
Connector M12 8-pole

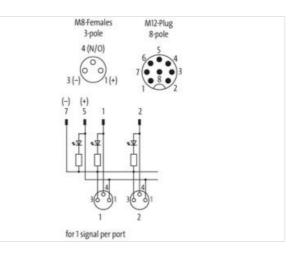
6-way, 3-pole M12 (8-pole) Inline face or side mounting Plastic housings with good resistance against chemicals and oils. The resistance to aggressive media should be individually tested for your application. Further details on request.

Link to Product

Illustration







Product may differ from Image



Commercial data		
ECLASS-6.0	27143423	
ECLASS-6.1	27279219	
ECLASS-7.0	27279219	
ECLASS-8.0	27279219	

The information in this Product-PDF has been compiled with the utmost care. Liability for the correctness completeness and topicality of the information is restricted to gross negligence. Version: 2024-05-16

Murrelektronik Power Oy | Jussilankatu 6 | 15680 Lahti | Fon +358 20 7789810 | Fax +358 20 7789811 | shop@murrelektronik.fi | shop.murrelektronik.fi



ECLASS-9.0	27440111
ECLASS-10.1	27440111
ECLASS-11.1	27440111
ECLASS-12.0	27440111
ETIM-5.0	EC002585
customs tariff number	85369010
GTIN	4048879055017
Packaging unit	1
Electrical data Supply	
Operating voltage DC	24 V
Current operating per contact max.	2 A
Device protection Electrical	
Degree of protection (EN IEC 60529)	IP65, IP67
Device protection Media	
Flame resistance	flame retardant
Mechanical data Material data	
Material housing	Plastic
Environmental characteristics Climatic	
Operating temperature min.	-20 °C
Operating temperature max.	70 °C
Additional condition temperature range	depending on cable quality
Connection type 2	
Connection type 2 Family construction form	M12
Family construction form	M12
Family construction form Gender	M12 male
Family construction form Gender Color contact carrier	M12 male black
Family construction form Gender Color contact carrier Coding	M12 male black A
Family construction form Gender Color contact carrier Coding No. of poles	M12 male black A 8
Family construction form Gender Color contact carrier Coding No. of poles PIN 1	M12 male black A 8 S 1
Family construction form Gender Color contact carrier Coding No. of poles PIN 1 PIN 2	M12 male black A 8 5 1 5 2
Family construction form Gender Color contact carrier Coding No. of poles PIN 1 PIN 2 PIN 3	M12 male black A 8 \$1 \$2 \$3
Family construction form Gender Color contact carrier Coding No. of poles PIN 1 PIN 2 PIN 3 PIN 4	M12 male black A 8 \$1 \$2 \$3 \$3 \$4
Family construction form Gender Color contact carrier Coding No. of poles PIN 1 PIN 2 PIN 3 PIN 4 PIN 5	M12 male black A 8 8 5 1 5 2 5 3 5 3 5 4 24 V DC
Family construction form Gender Color contact carrier Coding No. of poles PIN 1 PIN 2 PIN 3 PIN 4 PIN 5 PIN 6	M12 male black A 8 8 51 52 53 53 54 24 V DC 55
Family construction form Gender Color contact carrier Coding No. of poles PIN 1 PIN 2 PIN 3 PIN 4 PIN 5 PIN 6 PIN 7	M12 male black A 8 \$1 \$1 \$2 \$3 \$3 \$4 24 V DC \$5 \$5 0 V
Family construction form Gender Color contact carrier Coding No. of poles PIN 1 PIN 2 PIN 3 PIN 4 PIN 5 PIN 6 PIN 7 PIN 8	M12 male black A 8 51 52 53 53 54 24 V DC 55 0 V 56
Family construction formGenderColor contact carrierCodingNo. of polesPIN 1PIN 2PIN 3PIN 4PIN 5PIN 6PIN 7PIN 8Family construction form	M12 male black A 8 51 52 53 53 54 24 V DC 55 0 V 56 M8
Family construction form Gender Color contact carrier Coding No. of poles PIN 1 PIN 2 PIN 3 PIN 4 PIN 5 PIN 6 PIN 7 PIN 8 Family construction form Gender	M12 male black A 8 S1 S2 S3 S4 24 V DC S5 0 V S6 M8 female
Family construction formGenderColor contact carrierCodingNo. of polesPIN 1PIN 2PIN 3PIN 4PIN 5PIN 6PIN 7PIN 8Family construction formGenderColor contact carrier	M12 male black A 8 S1 S2 S3 S4 24 V DC S5 0 V S6 M8 female black A 3
Family construction formGenderColor contact carrierCodingNo. of polesPIN 1PIN 2PIN 3PIN 4PIN 5PIN 6PIN 7PIN 8Family construction formGenderColor contact carrierCodingNo. of polesPIN 1	M12 male black A 8 S1 S2 S3 S4 24 V DC S5 0 V S6 M8 female black A
Family construction formGenderColor contact carrierCodingNo. of polesPIN 1PIN 2PIN 3PIN 4PIN 5PIN 6PIN 7PIN 8Family construction formGenderColor contact carrierCodingNo. of poles	M12 male black A 8 S1 S2 S3 S4 24 V DC S5 0 V S6 M8 female black A 3

The information in this Product-PDF has been compiled with the utmost care. Liability for the correctness completeness and topicality of the information is restricted to gross negligence. Version: 2024-05-16

Murrelektronik Power Oy | Jussilankatu 6 | 15680 Lahti | Fon +358 20 7789810 | Fax +358 20 7789811 | shop@murrelektronik.fi | shop.murrelektronik.fi