

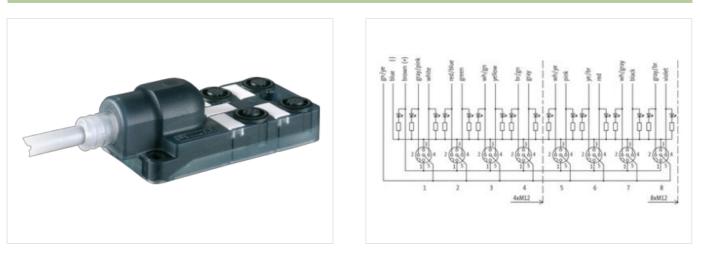
EXACT12, 4XM12, 5-POLE, MOULDED CABLE

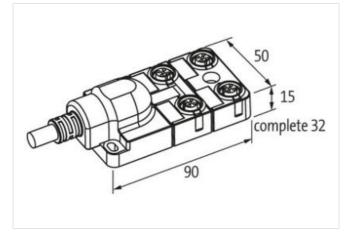
3.0m PUR/PVC 8x0,34+3X0.75, UL/CSA

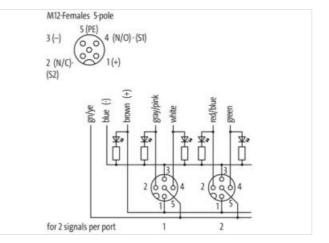
4-way, 5-pole PUR/PVC Further cable lengths on request. 3.0 m Plastic housings with good resistance against chemicals and oils. The resistance to aggressive media should be individually tested for your application. Further details on request.

Link to Product

Illustration







Product may differ from Image



Commercial data		
ECLASS-6.0	27279219	
ECLASS-6.1	27279219	
ECLASS-7.0	27279219	
ECLASS-8.0	27279219	

The information in this Product-PDF has been compiled with the utmost care. Liability for the correctness completeness and topicality of the information is restricted to gross negligence. Version: 2024-04-28



ECLASS-9.0	27440108
ECLASS-10.1	27440108
ECLASS-11.1	27440108
ECLASS-12.0	27440108
ETIM-5.0	EC002585
customs tariff number	85444290
GTIN	4048879055826
Packaging unit	1
Electrical data Supply	
Operating voltage DC	24 V 4 A
Current operating per contact max.	4 8
Installation Connection	
Mounting set	M12 x 1
Device protection Electrical	
Degree of protection (EN IEC 60529)	IP65, IP67
Device protection Media	
Flame resistance	flame retardant
Mechanical data Material data	
Material housing	Plastic
Mechanical data Mounting data	
Mounting method	Schraubgewinde
Environmental characteristics Climatic	
Operating temperature min.	-20 °C
Operating temperature max.	70 °C
Additional condition temperature range	depending on cable quality
Installation Cable	
·	200
Cable identification	363 2
Cable Type Jacket Color	
Type of Certificate	gray cURus
STOOW style jacket	Hybrid, Signal, Power
Amount stranding	
Stranding	2 wires with Filler twisted
Amount stranding (type 2)	2 with the twisted
Stranding (type 2)	9 wires around Stranding combination twisted
Cable shielding (type)	copper braiding, bare
Cable shielding (coverage)	85 %
Filler	yes
wire arrangement	white, yellow, (gray, gray-pink, red-blue, green, green-white, brown-green, blue, brown, green-yellow)
Cable weigth	143 g/m
Material jacket	PUR
Shore hardness jacket	87 ± 5 Shore A
Freedom from ingredients (jacket)	lead-free, cadmium-free, CFC-free, silicone-free
Outer-diameter (jacket)	8,1 mm
Tolerance outer diameter (sheath)	±5%
Material inner jacket	PVC
Color (inner jacket)	gray
Material wire insulation	PVC
Amount wires	8
Outer diameter insulation	1,3 mm
Outer diameter tolerance core insulation	±5%

The information in this Product-PDF has been compiled with the utmost care. Liability for the correctness completeness and topicality of the information is restricted to gross negligence. Version: 2024-04-28



Shore hardness wire insulation	43 ± 5 Shore D		
Material properties wire insulation	good machinability		
Ingredient freeness wire insulation	lead-free, cadmium-free, CFC-free, silicone-free		
Amount strands (wire)	19		
Diameter of single wires	0.15 mm		
Conductor crosssection (wire)	0.34 mm ²		
Material conductor wire	Stranded copper wire, bare		
Conductor type (wire)	Strand class 5		
Material wire insulation (Power)	PVC		
Outer diameter wire insulation (Power)	1.8 mm		
Tolerance outer diameter wire insulation			
(Power)	±5 %		
Shore hardness wire insulation (Power)	43±5 Shore D		
Material properties wire insulation (Power)	good machinability		
Ingredient freeness wire insulation (Power)	lead-free, cadmium-free, CFC-free, silicone-free		
Amount wires (Power)	3		
Amount strands wire (Power)	24		
Diameter of single wires (Power)	0,2 mm		
Wire conductor cross section (Power)	0,75 mm ²		
Material conductor wire (Power)	Stranded copper wire, bare		
Conductor type wire (Power)	Strand class 5		
Traversing distance (C-track)	5 m @ 25 °C		
Current load capacity (standard)	to DIN VDE 0298-4		
Current load capacity min. wire	4 A		
Electrical resistance line constant wire	57 Ω/km @ 20 °C		
Electrical resistance coating wire (Power)	26 Ω/km @20 °C		
Loop resistance	7,8 A		
Max. rated voltage power (conductor - ground)	300 V		
Max. rated voltage power (conductor - conductor)	300 V		
Power frequency withstand voltage power (wire - jacket)	2 kV @ 60 s		
AC withstand voltage power (wire - wire)	2 kV @ 60 s		
Min. operating temperature (static)	-30 °C		
Max. operating temperature (fixed)	80 °C		
Operating temperature min. (dynamic)	-5 °C		
Operating temperature max. (dynamic)	70 °C		
Flame resistance	UL 1581 § 1100 FT2 IEC 60332-2-2 UL 1581 § 1090		
chemical resistance	Good, application-related testing		
Gasoline resistance	Good, application-related testing		
Oil resistance	Good, application-related testing DIN EN 60811-404		
No. of bending cycles (C-track)	2 Mio. @ 25 °C		
Bending radius (fixed)	5 x Outer diameter		
Bending radius (dynamic)	10 x Outer diameter		
Connection type 2			
Family construction form	free cable end		
No. of poles	11		
Family construction form	M12		
Gender	female		
Color contact carrier	black		
	A		
No. of poles	5		
PIN 1	+		
PIN 2	NC S 2		
PIN 3 -			

The information in this Product-PDF has been compiled with the utmost care. Liability for the correctness completeness and topicality of the information is restricted to gross negligence. Version: 2024-04-28

NOS1

PE



PIN 4 PIN 5

The information in this Product-PDF has been compiled with the utmost care. Liability for the correctness completeness and topicality of the information is restricted to gross negligence. Version: 2024-04-28