

M8 female 0° A-cod. with cable

PUR 4x0.34 bk UL/CSA+drag ch. 10m

Female straight

M8, 4-pole

Art-No. 7005 - M8 Lite - (plastic hexagonal screw) on request

with cable sleeves


Plastic housings with good resistance against chemicals and oils.

The resistance to aggressive media should be individually tested for your application. Further details on request.

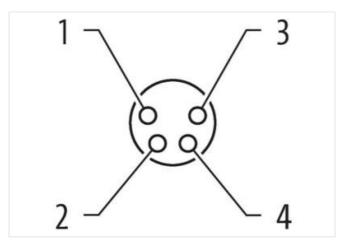
Further cable lengths on request.

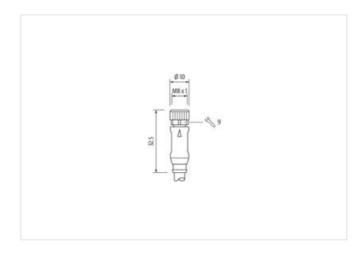
Link to Product

Illustration









Product may differ from Image











Cable length

10 m

Side 1

Tightening torque

0,4 Nm

The information in this Product-PDF has been compiled with the utmost care.

Liability for the correctness completeness and topicality of the information is restricted to gross negligence. Version: 2024-05-19



stay connected

Mounting method	inserted, screwed
Coating contact	gold plated
Family construction form	M8
Thread	M8 x 1
suitable for corrugated tube (internal Ø)	6.5 mm
Material contact	Copper alloy
No. of poles	4
Width across flats	SW9
Degree of protection (EN IEC 60529)	IP67
Side 2	
Stripping length (jacket)	20 mm
Coating contact	gold plated
Commercial data	3. · p. · · ·
ECLASS-6.0	27279218
ECLASS-6.1	27279218
ECLASS-7.0	27279218
ECLASS-7.0	27279218
ECLASS-9.0	27060311
ECLASS-10.1	27060311
ECLASS-11.1	27060311
ECLASS-12.0	27060311
ETIM-5.0	EC001855
customs tariff number	85444290
GTIN	4048879388856
Packaging unit	1
Electrical data Supply	
Operating voltage AC max.	50 V
Operating voltage DC max.	60 V
Operating voltage AC (UL-listed)	30 V
Operating voltage DC (UL-listed)	30 V
Current operating per contact max.	4 A
Diagnostics	
Status indication LED	no
Installation Connection	
Stripping length (jacket)	20 mm
Device protection Electrical	
Additional condition protection degree	inserted, screwed
Pollution Degree	3
Rated surge voltage	1,5 kV
Material group (IEC 60664-1)	I
Mechanical data Material data	
Coating locking	Nickeled
Material gasket	FKM
Material housing	PUR
Locking material	Zinc die-casting
Mechanical data Mounting data	
Mounting method	inserted, screwed, Shaking protection
Environmental characteristics Climatic	
Operating temperature min.	-25 °C
Operating temperature max.	85 °C
Additional condition temperature range	depending on cable quality



stay connected

ote on strain relief	Protect the connectors by suitable measures from mechanical loads, e.g. by the usage of cable ties.
ote on bending radius	Attention: Observe the permissible bending radii when laying cables, as the IP protection class can be endangered by excessive bending forces.
Conformity	
roduct standard	DIN EN 61076-2-114 (M8)
nstallation Cable	
·	house blad, bloom 69a
ire arrangement	brown, black, blue, white
able identification	634
able Type	3
acket Color	black
ype of Certificate	cURus
mount stranding	1
tranding	4 wires twisted
ire arrangement	brown, black, blue, white
able weigth	36,3 g/m
laterial jacket	PUR
hore hardness jacket	90 ± 5 Shore A
reedom from ingredients (jacket)	lead-free, cadmium-free, CFC-free, halogen-free, silicone-free
uter-diameter (jacket)	4,5 mm
olerance outer diameter (sheath)	± 5 %
laterial wire insulation	PP
mount wires	4
uter diameter insulation	1,25 mm
uter diameter tolerance core insulation	± 5 %
hore hardness wire insulation	70 ± 5 Shore D
gredient freeness wire insulation	lead-free, cadmium-free, CFC-free, halogen-free, silicone-free
mount strands (wire)	42
iameter of single wires	0,1 mm
onductor crosssection (wire)	0,34 mm ²
laterial conductor wire	Stranded copper wire, bare
onductor type (wire)	strand class 6
ominal voltage AC max.	300 V
urrent load capacity (standard)	to DIN VDE 0298-4
urrent load capacity min. wire	4,8 A
lectrical resistance line constant wire	57 Ω/km @ 20 °C
C withstand voltage (wire - wire)	2,5 kV @ 60 s
ower frequency withstand voltage (wire -	2,5 kV @ 60 s
lin. operating temperature (static)	-40 °C
ax. operating temperature (fixed)	80 °C / 90 °C @ 10000 h Operation
perating temperature min. (dynamic)	-25 °C
perating temperature max. (dynamic)	80 °C / 90 °C @ 10000 h Operation
V resistance	DIN EN ISO 4892-2 A
ame resistance	UL 1581 § 1090 IEC 60332-2-2 UL 1581 § 1100 FT2
nemical resistance	Good, application-related testing
asoline resistance	Good, application-related testing
il resistance	Good, application-related testing DIN EN 60811-404
ending radius (fixed)	5 x Outer diameter
ending radius (dynamic)	10 x Outer diameter
o. of bending cycles (C-track)	10 Mio. @ 25 °C
raversing distance (C-track)	10 m @ 25 °C horizontal
ravel speed (C-track)	3 m/s @ 25 °C
o. of torsion cycles	2 Mio.

Product-PDF for Article 7999-08061-6341000



Torsion stress ± 180 °/m

Torsion speed 35 cycles/min