

M12 female 0° A-cod. with cable shielded

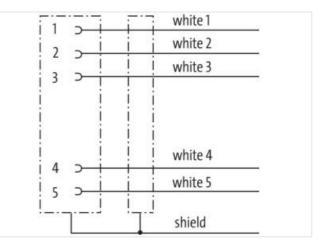
RADOX EM 104 5x0.5 shielded bk 0.7m

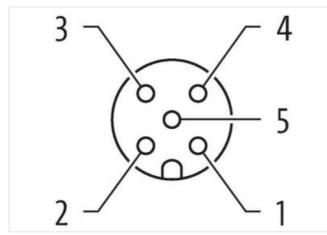
Female straight M12, 5-pole shielded with cable sleeves Plastic housings with good resistance against chemicals and oils. The resistance to aggressive media should be individually tested for your application. Further details on request. Further cable lengths on request.

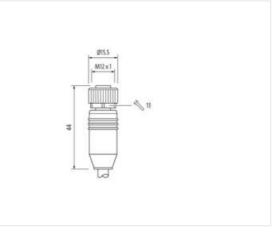
Link to Product

Illustration









Product may differ from Image

Cable length	0,7 m	
Side 1		
Tightening torque	0,6 Nm	
Family construction form	M12	
Thread	M12 x 1	
Coding	А	
Width across flats	SW13	

The information in this Product-PDF has been compiled with the utmost care. Liability for the correctness completeness and topicality of the information is restricted to gross negligence. Version: 2024-05-14

Murrelektronik Power Oy | Jussilankatu 6 | 15680 Lahti | Fon +358 20 7789810 | Fax +358 20 7789811 | shop@murrelektronik.fi | shop.murrelektronik.fi



Side 2

Stranding	5 wires around Filler twisted	
Amount stranding	1	
Jacket Color	black	
Printing spacing of wire insulation	15 mm	
Printing color of wire insulation	black (white isolation)	
Cable identification	R14	
Installation Cable		
Product standard	DIN EN 61076-2-101 (M12)	
Conformity		
Note on bending radius	Attention: Observe the permissible bending radii when laying cables, as the IP protection class can be endangered by excessive bending forces.	
Note on strain relief	Protect the connectors by suitable measures from mechanical loads, e.g. by the usage of cable ties.	
Important installation notes		
Additional condition temperature range	depending on cable quality	
Operating temperature max.	85 °C	
Operating temperature min.	-25 °C	
Environmental characteristics Climatic		
Mounting method	inserted, screwed, Shaking protection	
Mechanical data Mounting data		
ocking material	Zinc die-casting	
Material housing	PUR Zing die gesting	
Coating locking	Nickeled	
Mechanical data Material data		
Contour for corrugated hose	without	
Machanical data		
Rated surge voltage Material group (IEC 60664-1)	1,5 KV	
Pollution Degree	3 1,5 kV	
Device protection Electrical		
Stripping length (jacket)	40 mm	
Installation Connection		
Current operating per contact max.	4 A	
Dperating voltage DC max.	60 V	
Dperating voltage AC max.	60 V	
Electrical data Supply		
Packaging unit	1	
GTIN	85444290 4065909105290	
ETIM-5.0	EC001855	
ECLASS-12.0	27060311	
ECLASS-11.1	27060311	
ECLASS-10.1	27060311	
ECLASS-9.0	27060311	
ECLASS-8.0	27279218	
ECLASS-7.0	27279218	
ECLASS-6.1	27279218	
ECLASS-6.0	27279218	
Commercial data		
Stripping length (jacket)	40 mm	
Side 2		

The information in this Product-PDF has been compiled with the utmost care. Liability for the correctness completeness and topicality of the information is restricted to gross negligence. Version: 2024-05-14

Murrelektronik Power Oy | Jussilankatu 6 | 15680 Lahti | Fon +358 20 7789810 | Fax +358 20 7789811 | shop@murrelektronik.fi | shop.murrelektronik.fi



Cable shielding (type)	copper braid, tinned
Banding	Fleece, Foil
Filler	yes
wire arrangement	white 5, white 4, white 3, white 2, white 1
Cable weigth	77 g/m
Material jacket	Radox EM 104
Freedom from ingredients (jacket)	lead-free, CFC-free, halogen-free
Outer-diameter (jacket)	6,2 mm
Tolerance outer diameter (sheath)	±5%
Material wire insulation	Radox El 303
Amount wires	5
Outer diameter insulation	1,42 mm
Outer diameter tolerance core insulation	±5%
Ingredient freeness wire insulation	lead-free, CFC-free, halogen-free
Printing color of wire insulation	black (white isolation)
Printing spacing of wire insulation	15 mm
Amount strands (wire)	19
Diameter of single wires	0,18 mm
Conductor crosssection (wire)	0,5 mm ²
Material conductor wire	copper stranded wire, tinned
Max. rated voltage (conductor - conductor)	1000 V
Max. rated voltage (conductor - ground)	600 V
Current load capacity (standard)	to DIN VDE 0298-4
Current load capacity min. wire	6,8 A
Electrical resistance line constant wire	40,1 Ω/km @ 20 °C
AC withstand voltage (wire - wire)	3,5 kV @ 60 s
Power frequency withstand voltage (wire - jacket)	3,5 kV @ 60 s
Min. operating temperature (static)	-50 °C
Max. operating temperature (fixed)	120 °C
Operating temperature min. (dynamic)	-25 °C
Operating temperature max. (dynamic)	0° 00
UV resistance	DIN EN ISO 4892-2 A
Flame resistance	IEC 60332-2-2 UL 1581 § 1090 UL 1581 § 1100 FT2
chemical resistance	Good, application-related testing
Gasoline resistance	Good, application-related testing
Oil resistance	DIN EN 60811-404 Good, application-related testing
Bending radius (fixed)	3 x Outer diameter
Bending radius (dynamic)	4 x Outer diameter

The information in this Product-PDF has been compiled with the utmost care. Liability for the correctness completeness and topicality of the information is restricted to gross negligence. Version: 2024-05-14

Murrelektronik Power Oy | Jussilankatu 6 | 15680 Lahti | Fon +358 20 7789810 | Fax +358 20 7789811 | shop@murrelektronik.fi | shop.murrelektronik.fi