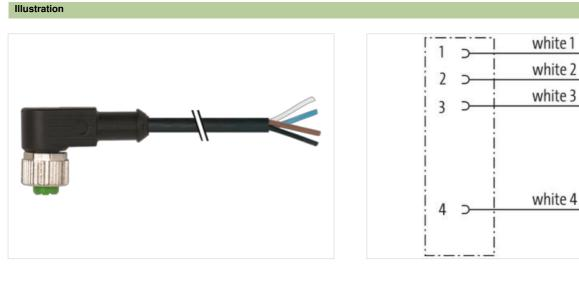


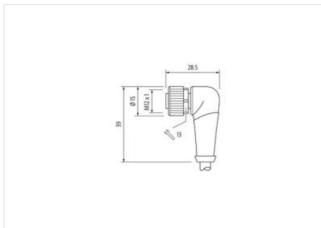
M12 female 90° A-cod. with cable

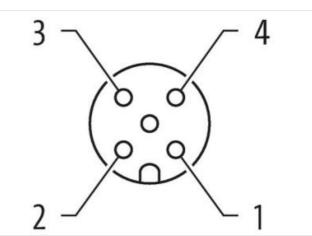
RADOX EM 104 4x0.5 bk 10m

Female 90° M12, 4-pole with cable sleeves Plastic housings with good resistance against chemicals and oils. The resistance to aggressive media should be individually tested for your application. Further details on request. Further cable lengths on request.

Link to Product







Product may differ from Image

| 10 m |
|-------------------|
| |
| 0,6 Nm |
| inserted, screwed |
| M12 |
| M12 x 1 |
| 10 mm |
| A |
| |

The information in this Product-PDF has been compiled with the utmost care. Liability for the correctness completeness and topicality of the information is restricted to gross negligence. Version: 2024-04-19

Murrelektronik Power Oy | Jussilankatu 6 | 15680 Lahti | Fon +358 20 7789810 | Fax +358 20 7789811 | shop@murrelektronik.fi | shop.murrelektronik.fi



| Width across flats | SW13 |
|------------------------------------------|---------------------------------------|
| Side 2 | |
| Stripping length (jacket) | 40 mm |
| | |
| Commercial data | |
| ECLASS-6.0 | 27279218 |
| ECLASS-7.0 | 27279218 |
| ECLASS-8.0 | 27279218 |
| ECLASS-9.0 | 27060311 |
| ECLASS-10.1 | 27060311 |
| ECLASS-11.1 | 27060311 |
| ECLASS-12.0 | 27060311 |
| ETIM-5.0 | EC001855 |
| customs tariff number | 85444290 |
| GTIN | 4048879670661 |
| Packaging unit | 1 |
| Electrical data Supply | |
| Operating voltage AC max. | 250 V |
| Operating voltage DC max. | 250 V |
| Current operating per contact max. | 4 A |
| Installation Connection | |
| Stripping length (jacket) | 40 mm |
| Device protection Electrical | |
| Pollution Degree | 3 |
| | 2,5 kV |
| Rated surge voltage | 2,5 KV |
| Material group (IEC 60664-1) | |
| Mechanical data Material data | |
| Coating locking | Nickeled |
| Material housing | PUR |
| Locking material | Zinc die-casting |
| Mechanical data Mounting data | |
| Mounting method | inserted, screwed, Shaking protection |
| Environmental characteristics Climatic | |
| Operating temperature min. | -25 °C |
| Operating temperature max. | 85 °C |
| Additional condition temperature range | depending on cable quality |
| Conformity | |
| Product standard | DIN EN 61076-2-101 (M12) |
| Installation Cable | |
| Cable identification | R03 |
| Printing color of wire insulation | black (white isolation) |
| Printing spacing of wire insulation | 15 mm |
| Jacket Color | black |
| Amount stranding | 1 |
| Stranding | 4 wires twisted |
| wire arrangement | white 1, white 2, white 3, white 4 |
| Cable weigth | 50,6 g/m |
| Material jacket | Radox EM 104 |
| Outer-diameter (jacket) | 5 mm |
| Tolerance outer diameter (sheath) | ±5% |
| Material wire insulation | Radox El 303 |
| | |

The information in this Product-PDF has been compiled with the utmost care. Liability for the correctness completeness and topicality of the information is restricted to gross negligence. Version: 2024-04-19

Murrelektronik Power Oy | Jussilankatu 6 | 15680 Lahti | Fon +358 20 7789810 | Fax +358 20 7789811 | shop@murrelektronik.fi | shop.murrelektronik.fi



| Amount wires | 4 |
|---------------------------------------------------------|------------------------------------------------------|
| Outer diameter insulation | 1,42 mm |
| Outer diameter tolerance core insulation | ±5% |
| Printing color of wire insulation | black (white isolation) |
| Printing spacing of wire insulation | 15 mm |
| Amount strands (wire) | 19 |
| Diameter of single wires | 0,18 mm |
| Conductor crosssection (wire) | 0,5 mm ² |
| Material conductor wire | copper stranded wire, tinned |
| Current load capacity (standard) | to DIN VDE 0298-4 |
| Current load capacity min. wire | 7,2 A |
| Electrical resistance line constant wire | 40,1 Ω/km @ 20 °C |
| Max. rated voltage power (conductor - ground) | 600 V |
| Max. rated voltage power (conductor - conductor) | 1000 V |
| Power frequency withstand voltage power (wire - jacket) | 3,5 kV |
| AC withstand voltage power (wire - wire) | 3,5 kV |
| Min. operating temperature (static) | -50 °C |
| Max. operating temperature (fixed) | 120 °C |
| Operating temperature min. (dynamic) | -25 °C |
| Operating temperature max. (dynamic) | 90 °C |
| Flame resistance | UL 1581 § 1100 FT2 UL 1581 § 1090 IEC 60332-2-2 |
| chemical resistance | Good, application-related testing |
| Gasoline resistance | Good, application-related testing |
| Oil resistance | DIN EN 60811-404 Good, application-related testing |
| Bending radius (fixed) | 3 x Outer diameter |
| Bending radius (dynamic) | 4 x Outer diameter |

The information in this Product-PDF has been compiled with the utmost care. Liability for the correctness completeness and topicality of the information is restricted to gross negligence. Version: 2024-04-19

Murrelektronik Power Oy | Jussilankatu 6 | 15680 Lahti | Fon +358 20 7789810 | Fax +358 20 7789811 | shop@murrelektronik.fi | shop.murrelektronik.fi