

## MQ12 female 90° A-cod. with cable LED

PVC 4x0.34 ye UL/CSA 1.5m

Female 90° MQ12, 4-pole 3× LED (PNP) with cable sleeves


Further cable lengths on request.

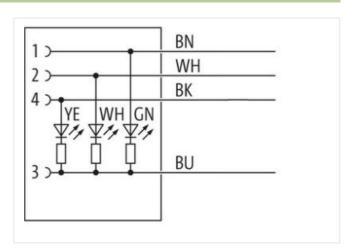
Plastic housings with good resistance against chemicals and oils.

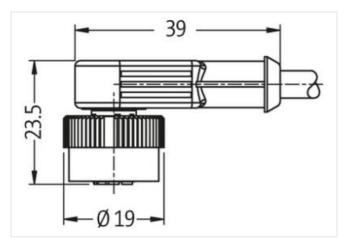
The resistance to aggressive media should be individually tested for your application. Further details on request.

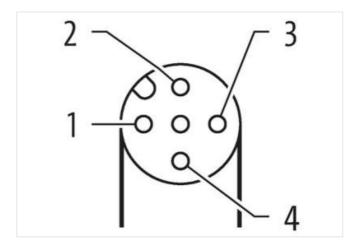
## **Link to Product**

## Illustration









Product may differ from Image



Cable length

1,5 m

Side 1



stay connected

Family construction form	MQ12
Degree of protection (EN IEC 60529)	IP65, IP67
Commercial data	
ECLASS-6.0	27279218
ECLASS-6.1	27279218
ECLASS-7.0	27279218
ECLASS-8.0	27279218
ECLASS-9.0	27060311
ECLASS-10.1	27060311
ECLASS-11.1	27060311
ECLASS-12.0	27060311
ETIM-5.0	EC001855
customs tariff number	85444290
GTIN	4048879796873
Packaging unit	1
Electrical data   Supply	
Operating voltage DC	24 V
Operating voltage DC min.	18 V
Operating voltage DC max.	30 V
Current operating per contact max.	4 A
Device protection   Electrical	
	inserted annual
Additional condition protection degree	inserted, screwed  0,8 kV
Rated surge voltage	U,6 KV
Mechanical data   Mounting data	
Mounting method	inserted, screwed
Looking techniques	bayonet-locking
Environmental characteristics   Climatic	
Operating temperature min.	-25 °C
Operating temperature max.	85 °C
Additional condition temperature range	depending on cable quality
Important installation notes	
Note on strain relief	Protect the connectors by suitable measures from mechanical loads, e.g. by the usage of cable ties.
Note on bending radius	Attention: Observe the permissible bending radii when laying cables, as the IP protection class can be endangered by excessive bending forces.
Installation   Cable	
Cable identification	014
Cable Type	1
Jacket Color	yellow
Type of Certificate	•
. Jpo or comments	cUBus
Amount stranding	cURus 1
Amount stranding Stranding	cURus  1 4 wires twisted
Amount stranding Stranding wire arrangement	1 4 wires twisted
Stranding	1 4 wires twisted brown, black, blue, white
Stranding wire arrangement Cable weigth	1 4 wires twisted
Stranding wire arrangement	1 4 wires twisted brown, black, blue, white 40,7 g/m
Stranding wire arrangement Cable weigth Material jacket	1 4 wires twisted brown, black, blue, white 40,7 g/m PVC
Stranding wire arrangement Cable weigth Material jacket Shore hardness jacket Freedom from ingredients (jacket)	1 4 wires twisted brown, black, blue, white 40,7 g/m PVC 85 ± 5 Shore A
Stranding wire arrangement Cable weigth Material jacket Shore hardness jacket	1 4 wires twisted brown, black, blue, white 40,7 g/m PVC 85 ± 5 Shore A lead-free, cadmium-free, CFC-free, silicone-free
Stranding wire arrangement Cable weigth Material jacket Shore hardness jacket Freedom from ingredients (jacket) Outer-diameter (jacket)	1 4 wires twisted brown, black, blue, white 40,7 g/m PVC 85 ± 5 Shore A lead-free, cadmium-free, CFC-free, silicone-free 5 mm
Stranding wire arrangement Cable weigth Material jacket Shore hardness jacket Freedom from ingredients (jacket) Outer-diameter (jacket) Tolerance outer diameter (sheath)	1 4 wires twisted brown, black, blue, white 40,7 g/m PVC 85 ± 5 Shore A lead-free, cadmium-free, CFC-free, silicone-free 5 mm ± 5 %



stay connected

Outer diameter tolerance core insulation	± 5 %
Shore hardness wire insulation	45 ± 5 Shore D
Material properties wire insulation	good machinability
Ingredient freeness wire insulation	lead-free, cadmium-free, CFC-free, silicone-free
Amount strands (wire)	19
Diameter of single wires	0,15 mm
Conductor crosssection (wire)	0,34 mm <sup>2</sup>
Material conductor wire	Stranded copper wire, bare
Conductor type (wire)	Strand class 5
Nominal voltage AC max.	300 V
Current load capacity (standard)	to DIN VDE 0298-4
Current load capacity min. wire	4,8 A
Electrical resistance line constant wire	57 Ω/km @ 20 °C
AC withstand voltage (wire - wire)	2 kV @ 60 s
Power frequency withstand voltage (wire - jacket)	2 kV @ 60 s
Min. operating temperature (static)	-30 °C
Max. operating temperature (fixed)	80 °C
Operating temperature min. (dynamic)	-5 °C
Operating temperature max. (dynamic)	80 °C
Flame resistance	UL 1581 § 1100 FT2   UL 1581 § 1090   IEC 60332-2-2
chemical resistance	Good, application-related testing
Gasoline resistance	Good, application-related testing
Oil resistance	Good, application-related testing   DIN EN 60811-404
Bending radius (fixed)	5 x Outer diameter
Bending radius (dynamic)	10 x Outer diameter