

M8 male 0° A-cod. / MSUD valve plug B-10mm

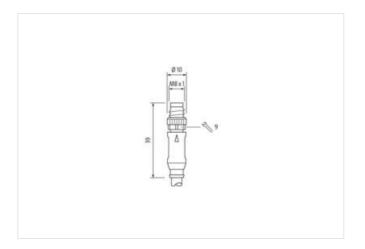
PVC 3x0.34 bk UL/CSA 1m

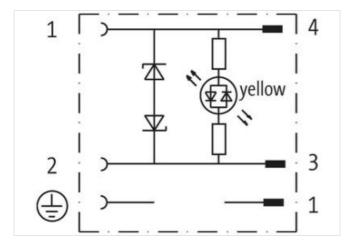
MSUD Plastic housings with good resistance against chemicals and oils. Form B (10 mm) Male M8 straight 24 V AC ±20% / DC ±25% 3-pole Z-Diode + LED Art-No. 7005 - M8 Lite - (plastic hexagonal screw) on request Further cable lengths on request.

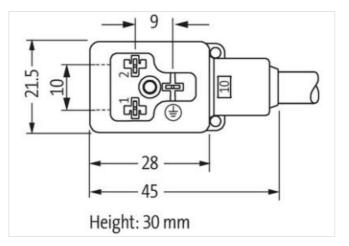
Link to Product

Illustration



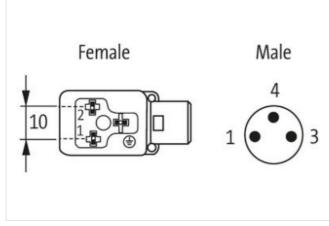






The information in this Product-PDF has been compiled with the utmost care. Liability for the correctness completeness and topicality of the information is restricted to gross negligence. Version: 2024-05-20





Product may differ from Image



Cable length	1 m
Side 1	
Tightening torque	0,4 Nm
Mounting method	inserted, screwed
Coating contact	silver-plated
Family construction form	MSUD
Thread	M3
suitable for corrugated tube (internal $Ø$)	6,5 mm
Material contact	Copper alloy
Material	PUR
No. of poles	3
Side 2	
Tightening torque	0,4 Nm
Mounting method	inserted, screwed
Coating contact	gold plated
Family construction form	M8
Thread	M8 x 1
Material contact	Copper alloy
Material	PBT
No. of poles	4
Width across flats	SW9
Commercial data	
ECLASS-6.0	27279218
ECLASS-7.0	27279218
ECLASS-8.0	27279218
ECLASS-9.0	27060311
ECLASS-10.1	27060312
ECLASS-11.1	27060312
ECLASS-12.0	27060312
ETIM-5.0	EC001855
customs tariff number	85444290
GTIN	4048879117531
Packaging unit	1

The information in this Product-PDF has been compiled with the utmost care. Liability for the correctness completeness and topicality of the information is restricted to gross negligence. Version: 2024-05-20



Electrical data | Supply

Operating voltage AC24 VOperating voltage AC min.19,2 VOperating voltage AC max.28,8 VOperating voltage DC24 VOperating voltage DC min.18 VOperating voltage DC max.30 VCut-off peak voltage max.55 V	
Operating voltage AC max. 28,8 V Operating voltage DC 24 V Operating voltage DC min. 18 V Operating voltage DC max. 30 V	
Operating voltage DC 24 V Operating voltage DC min. 18 V Operating voltage DC max. 30 V	· · · · · · · · · · · · · · · · · · ·
Operating voltage DC min. 18 V Operating voltage DC max. 30 V	
Operating voltage DC max. 30 V	
Cut-off peak voltage max. 55 V	
Current operating per contact max. 4 A	
Current consumption max. 15 mA	
Diagnostics	
Status indication LED yellow	
Device protection Electrical	
Degree of protection (EN IEC 60529) IP65, IP67	
Additional condition protection degree inserted, screwed	
Pollution Degree 3	
Rated surge voltage 0,8 kV	
Material group (IEC 60664-1) I	
Additional suppressor Diode, Z-Diode	
Mechanical data Material data	
Coating locking Nickeled	
Color housing black	
Material gasket PUR	
Material housing Plastic	
Locking material Zinc die-casting	
Mechanical data Mounting data	
Mounting method inserted, screwed	
Environmental characteristics Climatic	
Operating temperature min25 °C	
Operating temperature max. 85 °C	
Additional condition temperature range depending on cable quality	
Important installation notes	
	alda Bas
Note on strain relief Protect the connectors by suitable measures from mechanical loads, e.g. by the usage of c	
Note on bending radius Attention: Observe the permissible bending radii when laying cables, as the IP protection endangered by excessive bending forces.	class can be
Conformity	
Product standard DIN EN 61076-2-114 (M8)	
Installation Cable	
wire arrangement brown, black, blue	
Cable identification 613	
Cable Type 1	
Jacket Color black	
Type of Certificate cURus	
Amount stranding 1	
Stranding 3 wires twisted	
wire arrangement brown, black, blue	
Cable weigth 34,1 g/m	
Material jacket PVC	
Shore hardness jacket 85 ± 5 Shore A	
Freedom from ingredients (jacket) lead-free, cadmium-free, CFC-free, silicone-free	
- • · · · · · · ·	

The information in this Product-PDF has been compiled with the utmost care. Liability for the correctness completeness and topicality of the information is restricted to gross negligence. Version: 2024-05-20



Tolerance outer diameter (sheath)	±5%
Material wire insulation	PVC
Amount wires	3
Outer diameter insulation	1,25 mm
Outer diameter tolerance core insulation	±5%
Shore hardness wire insulation	45 ± 5 Shore D
Material properties wire insulation	good machinability
Ingredient freeness wire insulation	lead-free, cadmium-free, CFC-free, silicone-free
Amount strands (wire)	19
Diameter of single wires	0,15 mm
Conductor crosssection (wire)	0,34 mm ²
Material conductor wire	Stranded copper wire, bare
Conductor type (wire)	Strand class 5
Nominal voltage AC max.	300 V
Current load capacity (standard)	to DIN VDE 0298-4
Current load capacity min. wire	6 A
Electrical resistance line constant wire	57 Ω/km @ 20 °C
AC withstand voltage (wire - wire)	2 kV @ 60 s
Power frequency withstand voltage (wire - jacket)	2 kV @ 60 s
Min. operating temperature (static)	-30 °C
Max. operating temperature (fixed)	0° 08
Operating temperature min. (dynamic)	-5 °C
Operating temperature max. (dynamic)	0° 08
UV resistance	DIN EN ISO 4892-2 A
Flame resistance	IEC 60332-2-2 UL 1581 § 1100 FT2 UL 1581 § 1090
chemical resistance	Good, application-related testing
Gasoline resistance	Good, application-related testing
Oil resistance	Good, application-related testing DIN EN 60811-404
Bending radius (fixed)	5 x Outer diameter
Bending radius (dynamic)	10 x Outer diameter

The information in this Product-PDF has been compiled with the utmost care. Liability for the correctness completeness and topicality of the information is restricted to gross negligence. Version: 2024-05-20