

M8 male 0° A-cod. / MSUD valve plug CI-9.4mm small

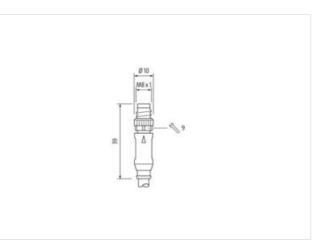
PUR 3x0.34 bk UL/CSA+drag ch. 0.6m

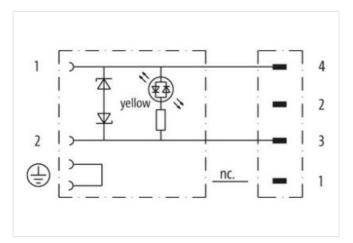
MSUD Plastic housings with good resistance against chemicals and oils. Form CI (9.4 mm) Male M8 straight 24 V AC ±20% / DC ±25% 4-pole Z-Diode + LED Art-No. 7005 - M8 Lite - (plastic hexagonal screw) on request Further cable lengths on request.

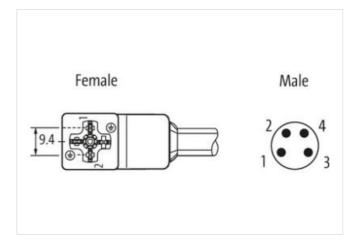
Link to Product

Illustration



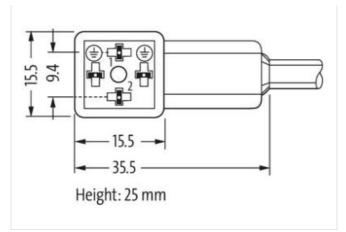






The information in this Product-PDF has been compiled with the utmost care. Liability for the correctness completeness and topicality of the information is restricted to gross negligence. Version: 2024-05-19





Product may differ from Image

Cable length	0,6 m
Side 1	
Tightening torque	0,4 Nm
Mounting method	inserted, screwed
Coating contact	silver-plated
Family construction form	MSUD
Thread	M3
suitable for corrugated tube (internal Ø)	6,5 mm
Material contact	Copper alloy
Material	PUR
No. of poles	4
Side 2	
Tightening torque	0,4 Nm
Mounting method	inserted, screwed
Coating contact	gold plated
Family construction form	M8
Thread	M8 x 1
Material contact	Copper alloy
Material	PBT
No. of poles	4
Width across flats	SW9
Commercial data	
ECLASS-6.0	27279218
ECLASS-7.0	27279218
ECLASS-8.0	27279218
ECLASS-9.0	27060311
ECLASS-10.1	27060312
ECLASS-11.1	27060312
ECLASS-12.0	27060312
ETIM-5.0	EC001855
customs tariff number	85444290
GTIN	4048879118989
Packaging unit	1
Electrical data Supply	
Operating voltage AC	24 V
Operating voltage AC min.	19,2 V
Operating voltage AC max.	28,8 V

The information in this Product-PDF has been compiled with the utmost care. Liability for the correctness completeness and topicality of the information is restricted to gross negligence. Version: 2024-05-19



Operating voltage DC	24 V	
Operating voltage DC min.	18 V	
Operating voltage DC max.	30 V	
Cut-off peak voltage max.	55 V	
Current operating per contact max.	4 A	
Current consumption max.	15 mA	
Diagnostics		
Status indication LED	yellow	
	Jonon	
Device protection Electrical		
Degree of protection (EN IEC 60529)	IP65, IP67	
Additional condition protection degree	inserted, screwed	
Pollution Degree	3	
Rated surge voltage	0,8 kV	
Material group (IEC 60664-1)		
Additional suppressor	Diode, Z-Diode	
Mechanical data Material data		
Coating locking	Nickeled	
Color housing	black	
Material gasket	PUR	
Material housing	Plastic	
Locking material	Zinc die-casting	
Mechanical data Mounting data		
Mounting method	inserted, screwed	
Environmental characteristics Climatic		
Operating temperature min.	-25 °C	
Operating temperature max.	85 °C	
Additional condition temperature range	depending on cable quality	
Important installation notes		
Note on strain relief	Protect the connectors by suitable measures from mechanical loads, e.g. by the usage of cable ties.	
Note on bending radius	Attention: Observe the permissible bending radii when laying cables, as the IP protection class can be endangered by excessive bending forces.	
Conformity		
Product standard	DIN EN 61076-2-114 (M8)	
Installation Cable		
·		
Cable identification	633	
Cable Type	3	
Jacket Color	black	
Type of Certificate	cURus	
Amount stranding		
Stranding	3 wires twisted	
wire arrangement	brown, black, blue	
Cable weigth	29,7 g/m	
Material jacket	PUR	
Shore hardness jacket	90 ± 5 Shore A	
Freedom from ingredients (jacket)	lead-free, cadmium-free, CFC-free, halogen-free, silicone-free	
Outer-diameter (jacket)	4,1 mm	
Tolerance outer diameter (sheath)	±5%	
Material wire insulation	РР	
Amount wires	3	
Outer diameter insulation	1,25 mm	
Outer diameter tolerance core insulation	± 5 %	
rmetion in this Draduct DDE has been compiled with the utmost ears		

The information in this Product-PDF has been compiled with the utmost care. Liability for the correctness completeness and topicality of the information is restricted to gross negligence. Version: 2024-05-19



Shore hardness wire insulation	70 ± 5 Shore D
Ingredient freeness wire insulation	lead-free, cadmium-free, CFC-free, halogen-free, silicone-free
Amount strands (wire)	42
Diameter of single wires	0,1 mm
Conductor crosssection (wire)	0,34 mm ²
Material conductor wire	Stranded copper wire, bare
Conductor type (wire)	strand class 6
Traversing distance (C-track)	10 m @ 25 °C horizontal
Nominal voltage AC max.	300 V
Current load capacity (standard)	to DIN VDE 0298-4
Current load capacity min. wire	6 A
Electrical resistance line constant wire	57 Ω/km @ 20 °C
AC withstand voltage (wire - wire)	2,5 kV @ 60 s
Power frequency withstand voltage (wire - jacket)	2,5 kV @ 60 s
Min. operating temperature (static)	-40 °C
Max. operating temperature (fixed)	80 °C / 90 °C @ 10000 h Operation
Operating temperature min. (dynamic)	-25 °C
Operating temperature max. (dynamic)	80 °C / 90 °C @ 10000 h Operation
UV resistance	DIN EN ISO 4892-2 A
Flame resistance	UL 1581 § 1090 UL 1581 § 1100 FT2 IEC 60332-2-2
chemical resistance	Good, application-related testing
Gasoline resistance	Good, application-related testing
Oil resistance	Good, application-related testing DIN EN 60811-404
Bending radius (fixed)	5 x Outer diameter
Bending radius (dynamic)	10 x Outer diameter
Travel speed (C-track)	10 Mio. @ 25 °C
No. of torsion cycles	2 Mio.
Torsion stress	± 180 °/m
Torsion speed	35 cycles/min

The information in this Product-PDF has been compiled with the utmost care. Liability for the correctness completeness and topicality of the information is restricted to gross negligence. Version: 2024-05-19