

M8 male 0° A-cod. / MSUD valve plug C-8mm small

PVC 3x0.34 ye UL/CSA 1m

MSUD

Form C (8 mm) - M8, male straight 24 V AC ±20% / DC ±25% 2-pole used

LED and suppression

Further cable lengths on request.

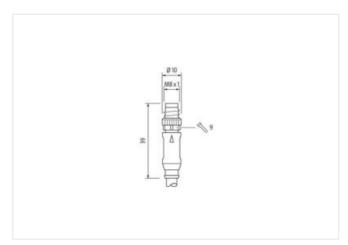
Plastic housings with good resistance against chemicals and oils.

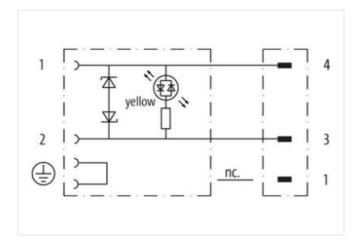
The resistance to aggressive media should be individually tested for your application. Further details on request.

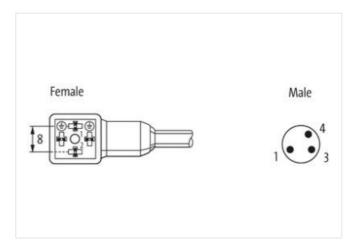
Link to Product

Illustration



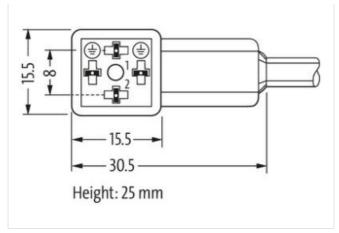








stay connected



Product may differ from Image

Cable length	1 m
Side 1	
Tightening torque	0,4 Nm
Family construction form	M8
Thread	M2.5
Material	PUR
Width across flats	SW9
Side 2	
Tightening torque	0,4 Nm
Thread	M8 x 1
Material	PBT
Commercial data	
ECLASS-6.0	27279218
ECLASS-7.0	27279218
ECLASS-8.0	27279218
ECLASS-9.0	27060311
ECLASS-10.1	27060312
ECLASS-11.1	27060312
ECLASS-12.0	27060312
ETIM-5.0	EC001855
customs tariff number	85444290
GTIN	4048879119726
Packaging unit	1
Electrical data	
Capacity CX	20 ms
Electrical data Supply	
Operating voltage AC	24 V
Operating voltage AC min.	19,2 V
Operating voltage AC max.	28,8 V
Operating voltage DC	24 V
Operating voltage DC min.	18 V
Operating voltage DC max.	30 V
Cut-off peak voltage max.	55 V
Current operating per contact max.	4 A
Diagnostics	
Status indication LED	yellow



stay connected

Additional condition protection degree Rated surge voltage O,additional suppressor Di Mechanical data Material data Coating locking Material housing Locking material Mechanical data Mounting data Mounting method Environmental characteristics Climatic Operating temperature min. Operating temperature max. Additional condition temperature range Important installation notes Note on strain relief Pr Note on bending radius Installation Cable Cable identification Cable Type 1 Jacket Color Type of Certificate Amount stranding Stranding Wire arrangement Cable weigth Material jacket Preedom from ingredients (jacket) Freedom from ingredients (jacket) Cuter-diameter (jacket) Amount wires Outer diameter insulation Amount wires Outer diameter insulation Amount wires Outer diameter insulation Outer diameter insulation Cable hardness wire insulation Shore hardness wire insulation	ellow URus wires twisted rown, black, blue
Rated surge voltage Additional suppressor Di Mechanical data Material data Coating locking Material housing Locking material Mechanical data Mounting data Mounting method Environmental characteristics Climatic Operating temperature min. Operating temperature max. Additional condition temperature range Important installation notes Note on strain relief Pr Note on bending radius Installation Cable Cable identification Cable Type 1 Jacket Color Type of Certificate Amount stranding Stranding wire arrangement Cable weigth Material jacket Preedom from ingredients (jacket) Duter-diameter (jacket) Freedom from ingredients (jacket) Amount wires 3 Outer diameter insulation Outer diameter tolerance core insulation Shore hardness wire insulation Other hardness wire insulation Shore hardness wire insulation	ilickeled lickeled lack Plastic Cinc die-casting serted, screwed 25 °C 15 °C lepending on cable quality Protect the connectors by suitable measures from mechanical loads, e.g. by the usage of cable ties. Attention: Observe the permissible bending radii when laying cables, as the IP protection class can be indangered by excessive bending forces.
Mechanical data Material data Coating locking Ni Color housing Di Material housing Pl Locking material Zii Mechanical data Mounting data Mounting method Institute Color time Mechanical data Mounting data Mounting method Institute Color time Material housing Coking material Zii Mechanical data Mounting data Mounting method Institute Material temperature min. -2 Deperating temperature max. 85 Additional condition temperature range defended Important installation notes Note on strain relief Pr Note on bending radius Attended Installation Cable Cable identification O1 Cable Type 1 Jacket Color Yea Jacket Color Yea Amount stranding 1 Stranding 3 Wire arrangement Dr Cable weigth 34 Material jacket Pr Shore hardness jacket 85 Freedom from ingredients (jacket) Iea Duter-diameter (jacket) 4,4 Folerance outer diameter (sheath) ± 1 Material wire insulation Pr Amount wires 3 Duter diameter tolerance core insulation 5 Chore hardness wire insulation 45 Shore hardness wire insulation 45	Dickeled Dickeled Diack Diastic Direction die-casting Diserted, screwed Diserted, s
Mechanical data Material data Coating locking Ni Color housing Dia Material housing Pl. Locking material Zii Mechanical data Mounting data Mounting method Institute Climatic Coperating temperature min. -2. Coperating temperature max. 85. Additional condition temperature range definition definition Important installation notes Note on strain relief Pr. Note on bending radius At en Installation Cable Cable identification O1 Cable Type 1 Jacket Color ye Type of Certificate CL Amount stranding 1 Stranding 3 Wire arrangement Dr. Cable weigth 34 Material jacket Pr. Shore hardness jacket 85 Freedom from ingredients (jacket) Lea Couter-diameter (jacket) 4,4 Tolerance outer diameter (sheath) ± 1 Material wire insulation Pr. Amount wires 3 Couter diameter tolerance core insulation 45 Shore hardness wire insulation	dickeled lack Plastic Cinc die-casting Inserted, screwed 25 °C 15 °C Idepending on cable quality Protect the connectors by suitable measures from mechanical loads, e.g. by the usage of cable ties. Attention: Observe the permissible bending radii when laying cables, as the IP protection class can be indangered by excessive bending forces. In 13 In 14 In 15 In 16 In 17 In 17 In 17 In 18 In 18 In 18 In 19 In
Coating locking Color housing Material housing Locking material Mechanical data Mounting data Mounting method Environmental characteristics Climatic Operating temperature min. Operating temperature max. Additional condition temperature range Important installation notes Note on strain relief Provice on bending radius Installation Cable Cable identification Cable Type 1 Jacket Color Type of Certificate Amount stranding 1 Stranding wire arrangement Cable weigth Material jacket Shore hardness jacket Freedom from ingredients (jacket) Material wire insulation Amount wires 3 Outer diameter (sheath) At the color weight Additional condition temperature range Note on strain relief Provided the color of	Plastic Clinc die-casting Inserted, screwed Inse
Color housing PI Material housing PI Locking material Zii Mechanical data Mounting data Mounting method ins Environmental characteristics Climatic Operating temperature min2 Operating temperature max. 85 Additional condition temperature range december of the color strain relief Pr Note on strain relief Pr Note on bending radius At encoder of the color strain relief Pr Jacket Color Yee Cable identification 01 Cable Type 1 Jacket Color Yee Amount stranding 1 Stranding 3 Wire arrangement Cable weigth 34 Material jacket Pr Shore hardness jacket 85 Freedom from ingredients (jacket) lead outer-diameter (jacket) 1 Material wire insulation Pr Amount wires 3 Outer diameter insulation 1,4 Outer diameter tolerance core insulation 5 Shore hardness wire insulation 45	Plastic Clinc die-casting Inserted, screwed Inse
Material housing Placking material Zin Mechanical data Mounting data Mounting data Mounting method Instantial temperature min. -2 Operating temperature max. 85 Additional condition temperature range Important installation notes Provided in the provid	Plastic Finc die-casting Inserted, screwed 25 °C 25 °C Repending on cable quality Protect the connectors by suitable measures from mechanical loads, e.g. by the usage of cable ties. Attention: Observe the permissible bending radii when laying cables, as the IP protection class can be indangered by excessive bending forces. In 13 Rellow URus Wires twisted rown, black, blue
Mechanical data Mounting data Mounting method ins Environmental characteristics Climatic Operating temperature min2. Operating temperature max. 85 Additional condition temperature range de Important installation notes Note on strain relief Pr Note on bending radius Installation Cable Cable identification 01 Cable Type 1 Jacket Color ye Type of Certificate clamount stranding 1 Stranding 3 Wire arrangement brication 34 Material jacket Preedom from ingredients (jacket) lead outer-diameter (jacket) 4,4 Tolerance outer diameter (sheath) ± 1 Material wire insulation 1,4 Material diameter insulation 1,5 Outer diameter tolerance core insulation 45 Shore hardness wire insulation 45	Incode-casting Inserted, screwed 25 °C 25 °C Idepending on cable quality Protect the connectors by suitable measures from mechanical loads, e.g. by the usage of cable ties. Attention: Observe the permissible bending radii when laying cables, as the IP protection class can be included by excessive bending forces. In 13 Identicated the connectors by suitable measures from mechanical loads, e.g. by the usage of cable ties. Attention: Observe the permissible bending radii when laying cables, as the IP protection class can be included by excessive bending forces. In 13 In 16 In 17 I
Mechanical data Mounting data Mounting method ins Environmental characteristics Climatic Operating temperature min2. Operating temperature max. 85 Additional condition temperature range description description of the protection of the	nserted, screwed 25 °C 25 °C Repending on cable quality Protect the connectors by suitable measures from mechanical loads, e.g. by the usage of cable ties. Attention: Observe the permissible bending radii when laying cables, as the IP protection class can be included by excessive bending forces. 113 Rellow URus I wires twisted I wires twisted I wires twisted I wires, blue
Environmental characteristics Climatic Operating temperature min2 Operating temperature max. 85 Additional condition temperature range de Important installation notes Note on strain relief Pr Note on bending radius At en Installation Cable Cable identification 01 Cable Type 1 Jacket Color ye Type of Certificate cL Amount stranding 1 Stranding 3 Wire arrangement br Cable weigth 34 Material jacket Pr Shore hardness jacket 85 Freedom from ingredients (jacket) lea Outer-diameter (jacket) 4, Material wire insulation Pr Amount wires 3 Outer diameter tolerance core insulation 45 Shore hardness wire insulation 45	25 °C 15 °C lepending on cable quality Protect the connectors by suitable measures from mechanical loads, e.g. by the usage of cable ties. Attention: Observe the permissible bending radii when laying cables, as the IP protection class can be indangered by excessive bending forces. 113 ellow URus wires twisted frown, black, blue
Environmental characteristics Climatic Operating temperature min. Operating temperature max. Additional condition temperature range Important installation notes Note on strain relief Note on bending radius Installation Cable Cable identification Cable Type 1 Jacket Color Type of Certificate Amount stranding Stranding wire arrangement Cable weigth Material jacket Shore hardness jacket Preedom from ingredients (jacket) Duter-diameter (jacket) Amount wires 3 Outer diameter insulation Outer diameter tolerance core insulation Shore hardness wire insulation Associated and services Climatic Cl	25 °C 15 °C lepending on cable quality Protect the connectors by suitable measures from mechanical loads, e.g. by the usage of cable ties. Attention: Observe the permissible bending radii when laying cables, as the IP protection class can be indangered by excessive bending forces. 113 ellow URus wires twisted frown, black, blue
Operating temperature min. Operating temperature max. Additional condition temperature range Important installation notes Note on strain relief Provide an activity of the provided responsibility of the provided respon	epending on cable quality Protect the connectors by suitable measures from mechanical loads, e.g. by the usage of cable ties. Attention: Observe the permissible bending radii when laying cables, as the IP protection class can be indangered by excessive bending forces. 113 ellow URus wires twisted rown, black, blue
Operating temperature max. Additional condition temperature range Important installation notes Note on strain relief Provide on bending radius Installation Cable Cable identification Cable Type Jacket Color Type of Certificate Amount stranding Stranding wire arrangement Cable weigth Material jacket Shore hardness jacket Freedom from ingredients (jacket) Material wire insulation Amount wires 3 Outer diameter tolerance core insulation Shore hardness wire insulation Agont	epending on cable quality Protect the connectors by suitable measures from mechanical loads, e.g. by the usage of cable ties. Attention: Observe the permissible bending radii when laying cables, as the IP protection class can be indangered by excessive bending forces. 113 ellow URus wires twisted rown, black, blue
Operating temperature max. Additional condition temperature range Important installation notes Note on strain relief Provide an absolute identification Cable identification Cable Type Jacket Color Type of Certificate Amount stranding Stranding wire arrangement Cable weigth Material jacket Freedom from ingredients (jacket) Material wire insulation Provide Amount wires Amount wires Couter diameter tolerance core insulation Shore hardness wire insulation Agona Amount wires Couter diameter tolerance core insulation Provide Amount wires insulation Anouter diameter tolerance core insulation Anouter diameter tolerance core insulation Couter hardness wire insulation Couter diameter tolerance core insulation Couter hardness wire insulation	Protect the connectors by suitable measures from mechanical loads, e.g. by the usage of cable ties. Attention: Observe the permissible bending radii when laying cables, as the IP protection class can be indangered by excessive bending forces. 113 ellow URus wires twisted rown, black, blue
Additional condition temperature range Important installation notes Note on strain relief Properties of the properties	Protect the connectors by suitable measures from mechanical loads, e.g. by the usage of cable ties. Attention: Observe the permissible bending radii when laying cables, as the IP protection class can be indangered by excessive bending forces. 113 ellow URus wires twisted rown, black, blue
Important installation notes Note on strain relief Properties Pro	Protect the connectors by suitable measures from mechanical loads, e.g. by the usage of cable ties. Attention: Observe the permissible bending radii when laying cables, as the IP protection class can be indangered by excessive bending forces. 113 ellow URus wires twisted rown, black, blue
Note on strain relief Note on bending radius Installation Cable Cable identification Cable Type Jacket Color Type of Certificate Amount stranding Stranding wire arrangement Cable weigth Material jacket Freedom from ingredients (jacket) Outer-diameter (jacket) Material wire insulation Amount wires 3 Outer diameter tolerance core insulation Shore hardness wire insulation Agent Property Attention Property Attention Anount wires Anount wir	Attention: Observe the permissible bending radii when laying cables, as the IP protection class can be indangered by excessive bending forces. 113 ellow URus wires twisted rown, black, blue
Installation Cable Cable identification 01 Cable Type 1 Jacket Color ye Type of Certificate clamount stranding 1 Stranding 3 Wire arrangement bracket Shore hardness jacket 85 Freedom from ingredients (jacket) let Outer-diameter (jacket) 4,4 Material wire insulation Product of the mount wires 3 Outer diameter tolerance core insulation 45 Shore hardness wire insulation 45	Attention: Observe the permissible bending radii when laying cables, as the IP protection class can be indangered by excessive bending forces. 113 ellow URus wires twisted rown, black, blue
Installation Cable Cable identification 01 Cable Type 1 Jacket Color ye Type of Certificate cL Amount stranding 1 Stranding 3 Wire arrangement br Cable weigth 34 Material jacket P\ Shore hardness jacket 85 Freedom from ingredients (jacket) leady of the stranding 1 Tolerance outer diameter (sheath) ± 1 Material wire insulation P\ Material wire insulation 1,5 Outer diameter tolerance core insulation 45 Shore hardness wire insulation 45	ellow URus wires twisted rown, black, blue
Cable identification 01 Cable Type 1 Jacket Color ye Type of Certificate cL Amount stranding 1 Stranding 3 Wire arrangement br Cable weigth 34 Material jacket P\ Shore hardness jacket 85 Freedom from ingredients (jacket) lea Outer-diameter (jacket) 4, Tolerance outer diameter (sheath) ± 1 Material wire insulation P\ Manunt wires 3 Outer diameter tolerance core insulation 45 Shore hardness wire insulation 45	ellow URus wires twisted rown, black, blue
Cable Type 1 Jacket Color ye Type of Certificate cL Amount stranding 1 Stranding 3 wire arrangement br Cable weigth 34 Material jacket P\ Shore hardness jacket 85 Freedom from ingredients (jacket) lea Outer-diameter (jacket) 4, Tolerance outer diameter (sheath) ± 1 Material wire insulation P\ Amount wires 3 Outer diameter insulation 1,, Outer diameter tolerance core insulation 45 Shore hardness wire insulation 45	ellow URus wires twisted rown, black, blue
Jacket Color Type of Certificate Amount stranding Stranding Wire arrangement Cable weigth Material jacket Shore hardness jacket Freedom from ingredients (jacket) Outer-diameter (jacket) Material wire insulation Amount wires 3 Outer diameter insulation Outer diameter tolerance core insulation Shore hardness wire insulation 45	ellow URus wires twisted rown, black, blue
Type of Certificate Amount stranding Stranding Wire arrangement Cable weigth Material jacket Shore hardness jacket Freedom from ingredients (jacket) Outer-diameter (jacket) Material wire insulation Amount wires 3 Outer diameter insulation Outer diameter tolerance core insulation Shore hardness wire insulation	URus wires twisted rown, black, blue
Amount stranding 1 Stranding 3 stranding 4 stranding	wires twisted brown, black, blue
Stranding 3 wire arrangement brown and stranding 3 wire arrangement brown and stranding 3 wire arrangement brown and stranding a	wires twisted arown, black, blue
wire arrangement bri Cable weigth 34 Material jacket P\ Shore hardness jacket 85 Freedom from ingredients (jacket) let Outer-diameter (jacket) 4, Tolerance outer diameter (sheath) ± 1 Material wire insulation P\ Amount wires 3 Outer diameter insulation 1,, Outer diameter tolerance core insulation 45 Shore hardness wire insulation 45	rown, black, blue
Cable weigth Material jacket Shore hardness jacket Freedom from ingredients (jacket) Outer-diameter (jacket) Anderial wire insulation Amount wires Outer diameter insulation Outer diameter insulation Outer diameter tolerance core insulation Shore hardness wire insulation 45	
Material jacket PN Shore hardness jacket 85 Freedom from ingredients (jacket) lea Outer-diameter (jacket) 4, Tolerance outer diameter (sheath) ± 1 Material wire insulation PN Amount wires 3 Outer diameter insulation 1, Outer diameter tolerance core insulation ± 1 Shore hardness wire insulation 45	
Shore hardness jacket Freedom from ingredients (jacket) Outer-diameter (jacket) Tolerance outer diameter (sheath) Material wire insulation Amount wires Outer diameter insulation Outer diameter tolerance core insulation Shore hardness wire insulation 85 85 85 85 85 85 85 85 85 8	4,1 g/m
Freedom from ingredients (jacket) Outer-diameter (jacket) Tolerance outer diameter (sheath) Material wire insulation Amount wires Outer diameter insulation Outer diameter tolerance core insulation Shore hardness wire insulation	VC
Outer-diameter (jacket) 4, Tolerance outer diameter (sheath) ± ! Material wire insulation P\ Amount wires 3 Outer diameter insulation 1, Outer diameter tolerance core insulation ± ! Shore hardness wire insulation 45	5 ± 5 Shore A
Outer-diameter (jacket) 4, Tolerance outer diameter (sheath) ± ! Material wire insulation P\ Amount wires 3 Outer diameter insulation 1, Outer diameter tolerance core insulation ± ! Shore hardness wire insulation 45	ead-free, cadmium-free, CFC-free, silicone-free
Material wire insulation PN Amount wires 3 Outer diameter insulation 1, Outer diameter tolerance core insulation ± 5 Shore hardness wire insulation 45	,6 mm
Amount wires 3 Outer diameter insulation 1, Outer diameter tolerance core insulation ± 5 Shore hardness wire insulation 45	5 %
Outer diameter insulation 1,3 Outer diameter tolerance core insulation ± 5 Shore hardness wire insulation 45	VC
Outer diameter tolerance core insulation ± 5 Shore hardness wire insulation 45	
Shore hardness wire insulation 45	,25 mm
	5 %
	5 ± 5 Shore D
wateriai properties wire irisulation — — — uc	ood machinability
	ead-free, cadmium-free, CFC-free, silicone-free
Amount strands (wire) 19	
<u> </u>	L15 mm
	,34 mm ²
	Stranded copper wire, bare
	Strand class 5
· · · · /	00 V
-	D DIN VDE 0298-4
1 7 7	V DIN V DE 0€30°4
	Δ
	A 7.0km @ 20.°C
Power frequency withstand voltage (wire -	7 Ω/km @ 20 °C kV @ 60 s



Min. operating temperature (static)	-30 °C
Max. operating temperature (fixed)	80 °C
Operating temperature min. (dynamic)	-5 °C
Operating temperature max. (dynamic)	80 °C
Flame resistance	UL 1581 § 1090 IEC 60332-2-2 UL 1581 § 1100 FT2
chemical resistance	Good, application-related testing
Gasoline resistance	Good, application-related testing
Oil resistance	Good, application-related testing DIN EN 60811-404
Bending radius (fixed)	5 x Outer diameter
Bending radius (dynamic)	10 x Outer diameter