

7/8" female 90° with cable

PUR 5x1.0 gy 5m

Female 90° 7/8" (5-pole) Power cable

with cable sleeves

Further cable lengths on request.


Plastic housings with good resistance against chemicals and oils.

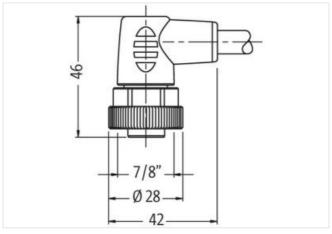
The resistance to aggressive media should be individually tested for your application. Further details on request.

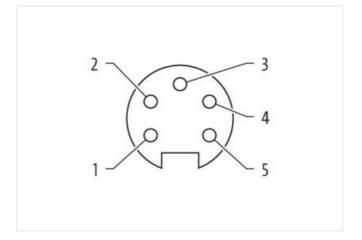
Link to Product

Illustration









Product may differ from Image



Cable length 5 m

Side 1

1,5 Nm Tightening torque

The information in this Product-PDF has been compiled with the utmost care.
Liability for the correctness completeness and topicality of the information is restricted to gross negligence. Version: 2024-05-20



stay connected

Family construction form	7/8"
Thread	7/8"
Commercial data	
	27279218
ECLASS-6.0	
ECLASS-6.1 ECLASS-7.0	27279218
	27279218
ECLASS-8.0	27279218
ECLASS-9.0	27060327
ECLASS-10.1 ECLASS-11.1	27060311
ECLASS-11.1	27060311
	27060327
ETIM-5.0	EC001855
customs tariff number	85444290
GTIN	4048879134828
Packaging unit	1
Electrical data Supply	
Current operating per contact max.	12 A
Current phase - neutral	230 V
Current phase - phase	400 V
Device protection Electrical	
Degree of protection (EN IEC 60529)	IP67
Additional condition protection degree	inserted, screwed
Mechanical data Mounting data	
Mounting method	inserted, screwed, Shaking protection
Environmental characteristics Climatic	
Operating temperature min.	-25 °C
Operating temperature min. Operating temperature max.	-25 °C 85 °C
Operating temperature max.	85 °C
Operating temperature max. Additional condition temperature range	85 °C
Operating temperature max. Additional condition temperature range Important installation notes	85 °C depending on cable quality
Operating temperature max. Additional condition temperature range Important installation notes Note on strain relief Note on bending radius	85 °C depending on cable quality Protect the connectors by suitable measures from mechanical loads, e.g. by the usage of cable ties. Attention: Observe the permissible bending radii when laying cables, as the IP protection class can be
Operating temperature max. Additional condition temperature range Important installation notes Note on strain relief Note on bending radius Installation Cable	85 °C depending on cable quality Protect the connectors by suitable measures from mechanical loads, e.g. by the usage of cable ties. Attention: Observe the permissible bending radii when laying cables, as the IP protection class can be endangered by excessive bending forces.
Operating temperature max. Additional condition temperature range Important installation notes Note on strain relief Note on bending radius Installation Cable wire arrangement	85 °C depending on cable quality Protect the connectors by suitable measures from mechanical loads, e.g. by the usage of cable ties. Attention: Observe the permissible bending radii when laying cables, as the IP protection class can be endangered by excessive bending forces. white 4, brown 3, green-yellow, blue 2, black 1
Operating temperature max. Additional condition temperature range Important installation notes Note on strain relief Note on bending radius Installation Cable wire arrangement Cable identification	85 °C depending on cable quality Protect the connectors by suitable measures from mechanical loads, e.g. by the usage of cable ties. Attention: Observe the permissible bending radii when laying cables, as the IP protection class can be endangered by excessive bending forces. white 4, brown 3, green-yellow, blue 2, black 1
Operating temperature max. Additional condition temperature range Important installation notes Note on strain relief Note on bending radius Installation Cable wire arrangement Cable identification Printing color of wire insulation	85 °C depending on cable quality Protect the connectors by suitable measures from mechanical loads, e.g. by the usage of cable ties. Attention: Observe the permissible bending radii when laying cables, as the IP protection class can be endangered by excessive bending forces. white 4, brown 3, green-yellow, blue 2, black 1 965 black (white isolation), white (isolation black), black (isolation brown), black (insulation blue)
Operating temperature max. Additional condition temperature range Important installation notes Note on strain relief Note on bending radius Installation Cable wire arrangement Cable identification Printing color of wire insulation Jacket Color	85 °C depending on cable quality Protect the connectors by suitable measures from mechanical loads, e.g. by the usage of cable ties. Attention: Observe the permissible bending radii when laying cables, as the IP protection class can be endangered by excessive bending forces. white 4, brown 3, green-yellow, blue 2, black 1 965 black (white isolation), white (isolation black), black (isolation brown), black (insulation blue) gray
Operating temperature max. Additional condition temperature range Important installation notes Note on strain relief Note on bending radius Installation Cable wire arrangement Cable identification Printing color of wire insulation Jacket Color Amount stranding	85 °C depending on cable quality Protect the connectors by suitable measures from mechanical loads, e.g. by the usage of cable ties. Attention: Observe the permissible bending radii when laying cables, as the IP protection class can be endangered by excessive bending forces. white 4, brown 3, green-yellow, blue 2, black 1 965 black (white isolation), white (isolation black), black (isolation brown), black (insulation blue) gray 1
Operating temperature max. Additional condition temperature range Important installation notes Note on strain relief Note on bending radius Installation Cable wire arrangement Cable identification Printing color of wire insulation Jacket Color Amount stranding Stranding	85 °C depending on cable quality Protect the connectors by suitable measures from mechanical loads, e.g. by the usage of cable ties. Attention: Observe the permissible bending radii when laying cables, as the IP protection class can be endangered by excessive bending forces. white 4, brown 3, green-yellow, blue 2, black 1 965 black (white isolation), white (isolation black), black (isolation brown), black (insulation blue) gray 1 5 wires around Filler twisted
Operating temperature max. Additional condition temperature range Important installation notes Note on strain relief Note on bending radius Installation Cable wire arrangement Cable identification Printing color of wire insulation Jacket Color Amount stranding Stranding Filler	85 °C depending on cable quality Protect the connectors by suitable measures from mechanical loads, e.g. by the usage of cable ties. Attention: Observe the permissible bending radii when laying cables, as the IP protection class can be endangered by excessive bending forces. white 4, brown 3, green-yellow, blue 2, black 1 965 black (white isolation), white (isolation black), black (isolation brown), black (insulation blue) gray 1 5 wires around Filler twisted yes
Operating temperature max. Additional condition temperature range Important installation notes Note on strain relief Note on bending radius Installation Cable wire arrangement Cable identification Printing color of wire insulation Jacket Color Amount stranding Stranding Filler wire arrangement	85 °C depending on cable quality Protect the connectors by suitable measures from mechanical loads, e.g. by the usage of cable ties. Attention: Observe the permissible bending radii when laying cables, as the IP protection class can be endangered by excessive bending forces. white 4, brown 3, green-yellow, blue 2, black 1 965 black (white isolation), white (isolation black), black (isolation brown), black (insulation blue) gray 1 5 wires around Filler twisted yes white 4, brown 3, green-yellow, blue 2, black 1
Operating temperature max. Additional condition temperature range Important installation notes Note on strain relief Note on bending radius Installation Cable wire arrangement Cable identification Printing color of wire insulation Jacket Color Amount stranding Stranding Filler wire arrangement Cable weigth	85 °C depending on cable quality Protect the connectors by suitable measures from mechanical loads, e.g. by the usage of cable ties. Attention: Observe the permissible bending radii when laying cables, as the IP protection class can be endangered by excessive bending forces. white 4, brown 3, green-yellow, blue 2, black 1 965 black (white isolation), white (isolation black), black (isolation brown), black (insulation blue) gray 1 5 wires around Filler twisted yes white 4, brown 3, green-yellow, blue 2, black 1 86,9 g/m
Operating temperature max. Additional condition temperature range Important installation notes Note on strain relief Note on bending radius Installation Cable wire arrangement Cable identification Printing color of wire insulation Jacket Color Amount stranding Stranding Filler wire arrangement Cable weigth Material jacket	depending on cable quality Protect the connectors by suitable measures from mechanical loads, e.g. by the usage of cable ties. Attention: Observe the permissible bending radii when laying cables, as the IP protection class can be endangered by excessive bending forces. white 4, brown 3, green-yellow, blue 2, black 1 965 black (white isolation), white (isolation black), black (isolation brown), black (insulation blue) gray 1 5 wires around Filler twisted yes white 4, brown 3, green-yellow, blue 2, black 1 86,9 g/m PUR
Operating temperature max. Additional condition temperature range Important installation notes Note on strain relief Note on bending radius Installation Cable wire arrangement Cable identification Printing color of wire insulation Jacket Color Amount stranding Stranding Filler wire arrangement Cable weigth Material jacket Shore hardness jacket	depending on cable quality Protect the connectors by suitable measures from mechanical loads, e.g. by the usage of cable ties. Attention: Observe the permissible bending radii when laying cables, as the IP protection class can be endangered by excessive bending forces. white 4, brown 3, green-yellow, blue 2, black 1 965 black (white isolation), white (isolation black), black (isolation brown), black (insulation blue) gray 1 5 wires around Filler twisted yes white 4, brown 3, green-yellow, blue 2, black 1 86,9 g/m PUR 90 ± 5 Shore A
Operating temperature max. Additional condition temperature range Important installation notes Note on strain relief Note on bending radius Installation Cable wire arrangement Cable identification Printing color of wire insulation Jacket Color Amount stranding Stranding Filler wire arrangement Cable weigth Material jacket Shore hardness jacket Freedom from ingredients (jacket)	depending on cable quality Protect the connectors by suitable measures from mechanical loads, e.g. by the usage of cable ties. Attention: Observe the permissible bending radii when laying cables, as the IP protection class can be endangered by excessive bending forces. white 4, brown 3, green-yellow, blue 2, black 1 965 black (white isolation), white (isolation black), black (isolation brown), black (insulation blue) gray 1 5 wires around Filler twisted yes white 4, brown 3, green-yellow, blue 2, black 1 86,9 g/m PUR 90 ± 5 Shore A lead-free, cadmium-free, CFC-free, silicone-free
Operating temperature max. Additional condition temperature range Important installation notes Note on strain relief Note on bending radius Installation Cable wire arrangement Cable identification Printing color of wire insulation Jacket Color Amount stranding Stranding Filler wire arrangement Cable weigth Material jacket Shore hardness jacket Freedom from ingredients (jacket) Outer-diameter (jacket)	depending on cable quality Protect the connectors by suitable measures from mechanical loads, e.g. by the usage of cable ties. Attention: Observe the permissible bending radii when laying cables, as the IP protection class can be endangered by excessive bending forces. white 4, brown 3, green-yellow, blue 2, black 1 965 black (white isolation), white (isolation black), black (isolation brown), black (insulation blue) gray 1 5 wires around Filler twisted yes white 4, brown 3, green-yellow, blue 2, black 1 86,9 g/m PUR 90 ± 5 Shore A lead-free, cadmium-free, CFC-free, silicone-free 7,2 mm
Operating temperature max. Additional condition temperature range Important installation notes Note on strain relief Note on bending radius Installation Cable wire arrangement Cable identification Printing color of wire insulation Jacket Color Amount stranding Stranding Filler wire arrangement Cable weigth Material jacket Shore hardness jacket Freedom from ingredients (jacket) Outer-diameter (jacket) Tolerance outer diameter (sheath)	depending on cable quality Protect the connectors by suitable measures from mechanical loads, e.g. by the usage of cable ties. Attention: Observe the permissible bending radii when laying cables, as the IP protection class can be endangered by excessive bending forces. white 4, brown 3, green-yellow, blue 2, black 1 965 black (white isolation), white (isolation black), black (isolation brown), black (insulation blue) gray 1 5 wires around Filler twisted yes white 4, brown 3, green-yellow, blue 2, black 1 86,9 g/m PUR 90 ± 5 Shore A lead-free, cadmium-free, CFC-free, silicone-free 7,2 mm ± 5 %
Operating temperature max. Additional condition temperature range Important installation notes Note on strain relief Note on bending radius Installation Cable wire arrangement Cable identification Printing color of wire insulation Jacket Color Amount stranding Stranding Filler wire arrangement Cable weigth Material jacket Shore hardness jacket Freedom from ingredients (jacket) Outer-diameter (jacket) Tolerance outer diameter (sheath) Material inner jacket	depending on cable quality Protect the connectors by suitable measures from mechanical loads, e.g. by the usage of cable ties. Attention: Observe the permissible bending radii when laying cables, as the IP protection class can be endangered by excessive bending forces. white 4, brown 3, green-yellow, blue 2, black 1 965 black (white isolation), white (isolation black), black (isolation brown), black (insulation blue) gray 1 5 wires around Filler twisted yes white 4, brown 3, green-yellow, blue 2, black 1 86,9 g/m PUR 90 ± 5 Shore A lead-free, cadmium-free, CFC-free, silicone-free 7,2 mm ± 5 % PVC
Operating temperature max. Additional condition temperature range Important installation notes Note on strain relief Note on bending radius Installation Cable wire arrangement Cable identification Printing color of wire insulation Jacket Color Amount stranding Stranding Filler wire arrangement Cable weigth Material jacket Shore hardness jacket Freedom from ingredients (jacket) Outer-diameter (jacket) Tolerance outer diameter (sheath) Material inner jacket Color (inner jacket)	depending on cable quality Protect the connectors by suitable measures from mechanical loads, e.g. by the usage of cable ties. Attention: Observe the permissible bending radii when laying cables, as the IP protection class can be endangered by excessive bending forces. white 4, brown 3, green-yellow, blue 2, black 1 965 black (white isolation), white (isolation black), black (isolation brown), black (insulation blue) gray 1 5 wires around Filler twisted yes white 4, brown 3, green-yellow, blue 2, black 1 86,9 g/m PUR 90 ± 5 Shore A lead-free, cadmium-free, CFC-free, silicone-free 7,2 mm ± 5 % PVC gray
Operating temperature max. Additional condition temperature range Important installation notes Note on strain relief Note on bending radius Installation Cable wire arrangement Cable identification Printing color of wire insulation Jacket Color Amount stranding Stranding Filler wire arrangement Cable weigth Material jacket Shore hardness jacket Freedom from ingredients (jacket) Outer-diameter (jacket) Tolerance outer diameter (sheath) Material inner jacket Color (inner jacket) Material wire insulation	depending on cable quality Protect the connectors by suitable measures from mechanical loads, e.g. by the usage of cable ties. Attention: Observe the permissible bending radii when laying cables, as the IP protection class can be endangered by excessive bending forces. white 4, brown 3, green-yellow, blue 2, black 1 965 black (white isolation), white (isolation black), black (isolation brown), black (insulation blue) gray 1 5 wires around Filler twisted yes white 4, brown 3, green-yellow, blue 2, black 1 86,9 g/m PUR 90 ± 5 Shore A lead-free, cadmium-free, CFC-free, silicone-free 7,2 mm ± 5 % PVC gray PP
Operating temperature max. Additional condition temperature range Important installation notes Note on strain relief Note on bending radius Installation Cable wire arrangement Cable identification Printing color of wire insulation Jacket Color Amount stranding Stranding Filler wire arrangement Cable weigth Material jacket Shore hardness jacket Freedom from ingredients (jacket) Outer-diameter (jacket) Tolerance outer diameter (sheath) Material inner jacket Color (inner jacket)	depending on cable quality Protect the connectors by suitable measures from mechanical loads, e.g. by the usage of cable ties. Attention: Observe the permissible bending radii when laying cables, as the IP protection class can be endangered by excessive bending forces. white 4, brown 3, green-yellow, blue 2, black 1 965 black (white isolation), white (isolation black), black (isolation brown), black (insulation blue) gray 1 5 wires around Filler twisted yes white 4, brown 3, green-yellow, blue 2, black 1 86,9 g/m PUR 90 ± 5 Shore A lead-free, cadmium-free, CFC-free, silicone-free 7,2 mm ± 5 % PVC gray



stay connected

Outer diameter tolerance core insulation	± 5 %
Shore hardness wire insulation	60 ± 5 Shore D
Ingredient freeness wire insulation	lead-free, CFC-free, halogen-free
Printing color of wire insulation	black (white isolation), white (isolation black), black (isolation brown), black (insulation blue)
Amount strands (wire)	28
Diameter of single wires	0,205 mm
Conductor crosssection (wire)	1 mm ²
Material conductor wire	Stranded copper wire, bare
Conductor type (wire)	Strand class 5
Nominal voltage AC max.	600 V
Current load capacity (standard)	to DIN VDE 0298-4
Current load capacity min. wire	11,3 A
Electrical resistance line constant wire	19,5 Ω/km @ 20 °C
AC withstand voltage (wire - wire)	3 kV @ 60 s
Power frequency withstand voltage (wire - jacket)	3 kV @ 60 s
Min. operating temperature (static)	-30 °C
Max. operating temperature (fixed)	70 °C
Operating temperature min. (dynamic)	-5 ℃
Operating temperature max. (dynamic)	70 °C
Flame resistance	IEC 60332-2-2 UL 1581 § 1100 FT2 UL 1581 § 1090
chemical resistance	Good, application-related testing
Gasoline resistance	Good, application-related testing
Oil resistance	Good, application-related testing DIN EN 60811-404
Bending radius (fixed)	7,5 x Outer diameter
Bending radius (dynamic)	10 x Outer diameter