

MSUD double valve A-18mm with cable

PUR 4x0.75 bk UL/CSA 3m

Form A (18 mm) 24 V AC ±20% / DC ±25% LED and suppression Connection cable L = 110 mm Further cable lengths on request.

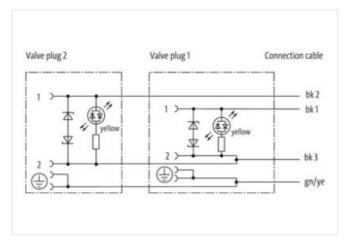
Plastic housings with good resistance against chemicals and oils.

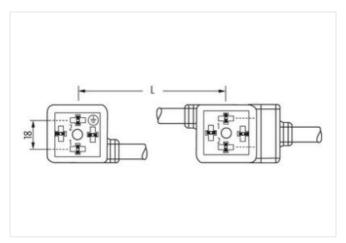
The resistance to aggressive media should be individually tested for your application. Further details on request.

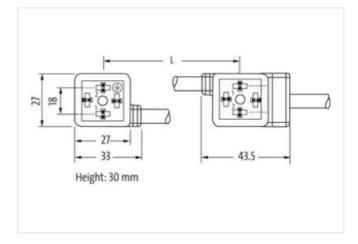
Link to Product

Illustration









Product may differ from Image



Cable length 3 m

Side 1

0,4 Nm Tightening torque



МЗ Thread PBT Material Side 2 0,4 Nm Tightening torque Thread МЗ Material PBT Commercial data ECLASS-6.0 27279218 ECLASS-6.1 27279218 ECLASS-7.0 27279218 ECLASS-8.0 27279218 ECLASS-9.0 27060312 ECLASS-10.1 27060312 ECLASS-11.1 27060312 ECLASS-12.0 27060312 ETIM-5.0 EC001855 customs tariff number 85444290 4048879137744 GTIN Packaging unit Electrical data Capacity CX 20 ms Electrical data | Supply Operating voltage AC 24 V Operating voltage AC min. 19,2 V Operating voltage AC max. 28,8 V Operating voltage DC 24 V Operating voltage DC min. 18 V Operating voltage DC max. 30 V Cut-off peak voltage max. 55 V Current operating per contact max. 4 A Current consumption max. 12 mA **Diagnostics** Status indication LED yellow Device protection | Electrical Degree of protection (EN IEC 60529) IP67 Additional condition protection degree inserted, screwed Pollution Degree 3 Rated surge voltage 0,8 kV Material group (IEC 60664-1) Diode, Z-Diode Additional suppressor Mechanical data | Material data Coating locking verzinkt Color housing black Material gasket PUR Locking material Steel Mechanical data | Mounting data Mounting method inserted screwed Environmental characteristics | Climatic Operating temperature min. -25 °C 85 °C Operating temperature max. Additional condition temperature range depending on cable quality

The information in this Product-PDF has been compiled with the utmost care.
Liability for the correctness completeness and topicality of the information is restricted to gross negligence. Version: 2024-05-20



stay connected

Protect the connectors by suitable measures from mechanical loads, e.g. by the usage of cable ties.
Attention: Observe the permissible bending radii when laying cables, as the IP protection class can be endangered by excessive bending forces.
627
2
white (isolation black)
black
cURus
1
4 wires twisted
black 1, black 2, black 3, green-yellow
74,8 g/m
PUR
85 ± 5 Shore A
lead-free, cadmium-free, CFC-free, silicone-free
6,5 mm
± 5 %
PVC
black
PVC
4
•
1,8 mm
±5%
43 ± 5 Shore D
lead-free, cadmium-free, CFC-free, silicone-free
white (isolation black)
42
0,15 mm
0,75 mm²
Stranded copper wire, bare
strand class 6
5 m @ 25 °C horizontal
300 V
to DIN VDE 0298-4
12 A
26 Ω/km @ 20 °C
2 kV @ 60 s
2 kV @ 60 s
-30 °C
80 °C
-5 °C
80 °C
DIN EN ISO 4892-2 A
UL 1581 § 1100 FT2 IEC 60332-2-2 UL 1581 § 1090
Good, application-related testing
Good, application-related testing
Good, application-related testing DIN EN 60811-404
Good, application-related testing DIN LIN 60011-404
10 x Outer diameter