

M12 male 0° / M12 female 0° A-cod. shielded

PUR 4x0.5+2x0.25 shielded gn UL/CSA+drag ch. 3m

Cube67
Male straight – female straight
M12 – M12, 6-pole
shielded
A-coded
Hybrid cable


Plastic housings with good resistance against chemicals and oils.

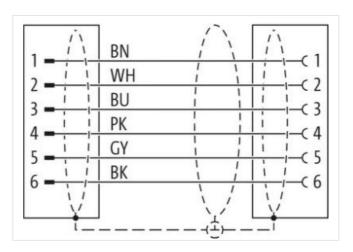
The resistance to aggressive media should be individually tested for your application. Further details on request.

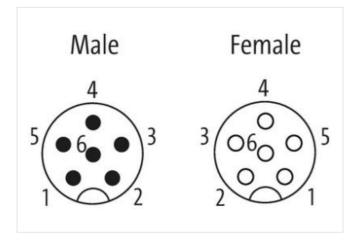
Further cable lengths on request.

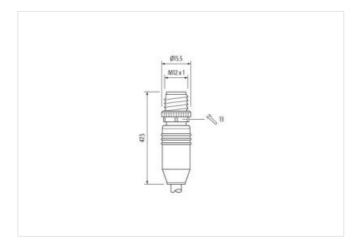
Link to Product

Illustration

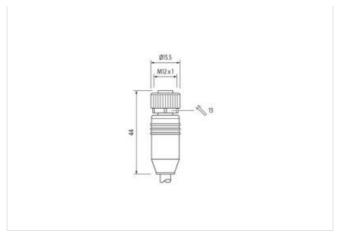












Product may differ from Image





Cable length	3 m	
Side 1		
Tightening torque	0,6 Nm	
Mounting method	inserted, screwed	
Coating contact	gold plated	
Family construction form	M12	
Thread	M12 x 1	
Coding	A	
Material contact	Copper alloy	
Material	PUR	
No. of poles	6	
Width across flats	SW13	
Side 2		
Tightening torque	0,6 Nm	
Mounting method	inserted, screwed	
Coating contact	gold plated	
Family construction form	M12	
Thread	M12 x 1	
Coding	A	
Material contact	Copper alloy	
Material	PUR	
No. of poles	6	
Commercial data		
ECLASS-6.0	27061801	
ECLASS-6.1	27060307	
ECLASS-7.0	27060307	
ECLASS-8.0	27060307	
ECLASS-9.0	27060307	
ECLASS-10.1	27060307	
ECLASS-11.1	27060307	
ECLASS-12.0	27060307	
ETIM-5.0	EC001855	



stay connected

85444290
4048879140454
1
30 V
30 V
30 V
30 V
4 A
no
IP65, IP67
inserted, screwed
3
0.8 kV
I I
Nickeled
FKM
Zinc die-casting
Zinc die-casting
inserted, screwed, Shaking protection
-25 °C
85 °C
depending on cable quality
Protect the connectors by suitable measures from mechanical loads, e.g. by the usage of cable ties.
Attention: Observe the permissible bending radii when laying cables, as the IP protection class can be endangered by excessive bending forces.
(gray, pink), blue, white, brown, black
802
Hybrid, Signal, Data
green
cURus
1
2 wires twisted
1
4 wires with Stranding combination with 3 Filler twisted
copper braid, tinned
80 %
Fleece
yes
(gray, pink), blue, white, brown, black
77 - 1
77 g/m
PUR
· · · · · · · · · · · · · · · · · · ·



stay connected

Outer diameter insulation Outer diameter foliamen core insulation I, 4 mm Outer diameter foliamen core insulation Ingredient freeness were insulation Outer diameter wise insulation (Wire) Ingredient freeness were insulation Outer diameter wire insulation (Data) Outer diameter vire insulation (Data) Outer di	Material wire insulation	PP
Outer dismeter tolerance core insulation ± 5 % Ingredient Treeness wire insulation lead-free, cadmium-free, CFC-free, halogen-free, silicone-free Diameter of single wires 0.1 mm Conductor crosssection (wire) 0.5 mm² Material conductor wire Stranded copper wire, bare Conductor type (wire) strand class 6 Material wire insulation (Data) PP Outer dismeter wire insulation (Data) 1,1 mm Tolerance outer clameter wire insulation (Data) 1,1 mm Tolerance outer clameter wire insulation (Data) 2 Amount strands wire (Data) 2 Amount strands wire (Data) 32 Diameter of single wires (Data) 32 Marterial conductor wire (Data) 2.5 mm² Ware conductor type (Data) 32 mm² Ware conductor type (Data) strand class 6 Normal voltage AC max. 300 V Current load capacity (standard) to IN VDE Capa-4 Current load capacity (standard) to IN VDE Capa-4 Current load capacity (standard) to IN VDE Capa-4 Current load capacity (standard) to IN VDE Gas	Amount wires	4
Ingredient freeness wire insulation Amount strands (wire) Billiander of single wies Conductor yes (vire) Billiander of single wies Conductor yes (vire) Stranded corper wire, bare Conductor yes (vire) Strand class 6 Material wire insulation (Data) PP Conductor yes (vire) Strand class 6 Material wire insulation (Data) PP Conductor yes (vire) Strand class 6 Material wire insulation (Data) PP Color diameter wire insulation (Data) Tolerance outer diameter wire insulation (Data) Stranded corper wire, bare Conductor yes (Data) Stranded corper wire, bare Stranded vire (Data) Stranded corper wire, bare Wire conductor yes (Data) Stranded copper wire, bare Wire conductor virey (Data) Stranded conductor vire (Data) Stranded copper wire, bare Wire conductor virey (Data) Stranded conductor virey (Data) Stranded conductor vire (Data) Stranded conductor virey (Data) Stranded conductor vire	Outer diameter insulation	1,4 mm
Amount strands (wire) 64 Diameter of single wires 0,1 mm Conductor of single wires 0,5 mm² Material conductor wire Stranded capper wire, bare Conductor type (wire) strand class 6 Material wire insulation (Data) PP Outer diameter wire insulation (Data) 1,1 mm Tolerance outer clameter wire insulation (Data) 1,1 mm Tolerance outer clameter wire insulation (Data) 2 mmount strands were (Data) Amount strands were (Data) 32 Amount strands were (Data) 32 Similareter of single wires (Data) 0,1 mm Conductor orisseaction wire (Data) 32 Material conductor wire (Data) 0,25 mm² Material conductor wire (Data) 5 mm² Meterial conductor wire (Data) 5 mm² Morninal voltage AC max 300 V Current load capacity min. wire 6,3 A Current load capacity min. wire (Data) 3,2 A Electrical resistance bine constant wire 6,3 A Current load capacity min. wire (Data) 79 c/km @ 20 °C AC withstand voltage (wire - wire) <	Outer diameter tolerance core insulation	±5%
Diameter of single wires 0,1 mm Conductor crosssection (wire) 0,5 mm² Material conductor were Stranded copper wire, baire Conductor type (wire) strand class 6 Material wire insulation (Data) PP Outer diameter wire insulation (Data) 1,1 mm Tolerance outer diameter wire insulation (Data) 1.5 % Impredient freeness wire insulation (Data) 2 Amount wires (Data) 32 Diameter of single wires (Data) 32 Diameter of single wires (Data) 32 Diameter of single wires (Data) 0.1 mm Conductor consecution wire (Data) 32 Wire conductor were (Data) Stranded copper wire, baire Wire conductor were (Data) Stranded copper wire, baire Wire conductor type (Data) Strand class 6 Nominal voltage AC max 300 V Current load capacity (standard) to DIN VDE 0298-4 Current load capacity (standard) to DIN VDE 0298-4 Current load capacity (wire wire) 5,5 kW @ 60 s Electrical resistance los constant wire 63 mH/km Electrical resistance	Ingredient freeness wire insulation	lead-free, cadmium-free, CFC-free, halogen-free, silicone-free
Conductor crossection (wire) 0.5 mm² Material conductor wire Stranded copper wire, bare Conductor type (wire) strand class 6 Material wire insulation (Data) PP Outer diameter wire insulation (Data) 1.1 mm Tolerance outer diameter wire insulation (Data) lead free, cadmium-free, CFC-free, halogen-free, silicone-free Ingredient freeness wire insulation (Data) lead free, cadmium-free, CFC-free, halogen-free, silicone-free Amount wires (Data) 2 Amount strands wire (Data) 32 Diameter of single wires (Data) 0.1 mm Conductor viressection wire (Data) 0.25 mm² Wire conductor type (Data) strand class 6 Wire conductor type (Data) strand class 6 Wire conductor type (Data) strand class 6 Current load capacity min. wire 6.3 A Current load capacity (standard) to DIN VDE 0998-4 Current load capacity (wire (Data) 3.2 A Electrical resistance coating wire (Data) 3.2 A Outher Load capacity line constant (wire - wire) 1.5 kV @ 0.5 Electrical capacity line constant (wire - wire) 1.5 kV @ 0.5	Amount strands (wire)	64
Material conductor wire Stranded copper wire, bare Conductor type (wire) strand class 6 Material wire insulation (Data) PP Outer diameter wire insulation (Data) 1,1 mm Tolerance outer diameter wire insulation (Data) ± 5 % Ingredient freeness wire insulation (Data) ± 5 % Ingredient freeness wire insulation (Data) 2 Amount wires (Data) 32 Diameter of single wires (Data) 32 Diameter of single wires (Data) 0,1 mm Conductor or sessection wire (Data) 0,25 mm² Material conductor wire (Data) 0,25 mm² Mice conductor type (Data) 0,25 mm² Mice conductor type (Data) 0,25 mm² Wire conductor type (Data) 0,25 mm² Wire conductor type (Data) 0,25 mm² Wire conductor type (Data) 30 V Current load capacity min. wire 6,3 A Current load capacity min. wire (Data) 3,2 A Electrical resistance line constant wire 39 Ω/km @ 20 °C Electrical resistance coating wire (Data) 7,2 R/m @ 20 °C Relieutrical capacity ine constant (Diameter of single wires	0,1 mm
Conductor type (wire) strand class 6 Material wire insulation (Data) PP Outer diameter wire insulation (Data) 1.1 mm Tolerance outer diameter wire insulation (Data) ± 5 % Ingredient freeness wire insulation (Data) Lead-free, cadmium-free, CFC-free, halogen-free, silicone-free Amount wires (Data) 2 Amount strands wire (Data) 32 Diameter of single wires (Data) 0,1 mm Conductor crosssection wire (Data) 52 mm² Material conductor wire (Data) Stranded copper wire, bare Wire conductor type (Data) strand class 6 Current load capacity (standard) to DIN VDE 0298-4 Current load capacity min. wire 6,3 A Current load capacity min. wire 6,3 A Current load capacity min. wire 6,3 A Current load capacity min. wire 6,5 Mm² @ 0 ° C Electrical resistance coaling wire (Data) 79 D/km @ 0 ° C Electrical capacity wire (Data) 9,5 Mm	Conductor crosssection (wire)	0,5 mm ²
Material wire insulation (Data) PP Outer diameter wire insulation (Data) 1,1 mm Tolerance outer diameter wire insulation (Data) ± 5 % Ingredient freeness wire insulation (Data) tead-free, cadmium-free, CFC-free, halogen-free, silicone-free Amount wires (Data) 2 Amount strands wire (Data) 0.1 mm Canductor crosssection wire (Data) 0.25 mm² Material conductor wire (Data) Stranded copper wire, bare Wire conductor type (Data) Strand class 6 Nominal voltage AC max. 300 V Current load capacity (strandard) 10 DIN VDE 0298-4 Current load capacity min. Wire (Data) 3.2 A Electrical resistance line constant wire 33 Ω/km @ 20 °C Electrical resistance line constant wire 39 Ω/km @ 20 °C Electrical capacity line constant (wire - wire) 1,5 kV @ 60 s Electrical capacity line constant (wire - wire) 1,5 kV @ 60 s Electrical capacity line constant (wire - wire) 1,5 kV @ 60 s Stolation resistance 2000 MΩ × km Min. operating temperature (Red) 90 °C Operating temperature (Red) 90 °C	Material conductor wire	Stranded copper wire, bare
Outer diameter wire insulation (Data) 1,1 mm Tolerace outer diameter wire insulation (data) ± 5 %. Ingredient freeness wire insulation (Data) bead-free, cadmium-free, CFC-free, halogen-free, silicone-free Amount strands wire (Data) 2 Amount strands wire (Data) 32 Diameter of single wires (Data) 0.1 mm Conductor crossection wire (Data) Stranded copper wire, bare Wire conductor type (Data) Stranded copper wire, bare Wire conductor type (Data) Stranded copper wire, bare Wire conductor type (Data) Strand class 6 Nominal voltage AC max. 300 V Current load capacity (standard) to DIN VDE 0298-4 Current load capacity (standard) to DIN VDE 0298-4 Current load capacity (wire wire) 3.2 A Electrical resistance line constant wire 39 Ω km @ 20 °C Electrical resistance coating wire (Data) 79 Ω km @ 20 °C AC withstand voltage (wire - wire) 1,5 kV @ 60 s Electrical capacity line constant (wire - wire) 1,5 kV @ 60 s AC withstand voltage (wire - shield) 1,2 kV @ 60 s Isolation resistance 2000 MC x km </td <td>Conductor type (wire)</td> <td>strand class 6</td>	Conductor type (wire)	strand class 6
Tolerance outer diameter wire insulation (data) ± 5 % Ingredient freeness wire insulation (Data) lead-free, cadmium-free, CFC-free, halogen-free, silicone-free Amount wires (Data) 2 Amount strands wire (Data) 32 Diameter of single wires (Data) 0,1 mm Conductor crossection wire (Data) Stranded copper wire, bare Wire conductor type (Data) Stranded copper wire, bare Wire conductor type (Data) strand class 6 Nominal voltage AC max. 300 V Current load capacity (standard) to DIN VDE 0298-4 Current load capacity min. wire 6,3 A Current load capacity min. Wire (Data) 3,2 A Electrical resistance line constant wire 39 Ω/km @ 20 °C Electrical resistance coating wire (Data) 79 Ω/km @ 20 °C AC withstand voltage (wire - wire) 1,5 kV @ 60 s Electrical resistance viril inductivity line constant (wire - wire) 6,5 mH/km Fleetrical capacity wire constant (wire - wire) 1,5 kV @ 60 s Isolation resistance 2000 MC × km Min. operating temperature (static) 50 °C Querating temperature (static) 50 °C	Material wire insulation (Data)	PP
Ingredient freeness wire insulation (Data) lead-free, cadmium-free, CFC-free, halogen-free, silicone-free	Outer diameter wire insulation (Data)	1,1 mm
Amount wires (Data) 2 Amount strands wire (Data) 32 Diameter of single wires (Data) 0.1 mm Conductor crosssection wire (Data) 0.25 mm² Material conductor wire (Data) Stranded copper wire, bare Wire conductor type (Data) strand class 6 Nominal voltage &C max. 300 V Current load capacity (standard) to DIN VDE 0298-4 Current load capacity min. Wire 6,3 A Current load capacity min. Wire (Data) 3.2 A Electrical resistance line constant wire 39 Ω/km @ 20 °C Electrical resistance coating wire (Data) 7.5 kV @ 60 s Electrical questive ine constant (wire - wire) 1.5 kV @ 60 s Electrical capacity line constant (wire - wire) 63000 pF/km Power frequency withstand voltage (wire - shield) 1.5 kV @ 60 s AC withstand voltage (wire - shield) 1.2 kV @ 60 s AC withstand voltage (wire - shield) 1.2 kV @ 60 s Isolation resistance 2000 MΩ × km Min. operating temperature (fixed) 90 °C Operating temperature min. (dynamic) 70 °C Flame resistance Good, appli	Tolerance outer diameter wire insulation (data)	±5%
Amount strands wire (Data) 32 Diameter of single wires (Data) 0.1 mm Conductor crosssection wire (Data) 0.25 mm² Material conductor wire (Data) Stranded copper wire, bare Wire conductor type (Data) strand class 6 Nominal voltage AC max. 300 V Current load capacity (standard) to DIN VDE 0298-4 Current load capacity min. Wire (Data) 3.2 A Electrical resistance line constant wire 39 Ω/km @ 20 °C Electrical resistance coating wire (Data) 79 Ω/km @ 20 °C AC withstand voltage (wire - wire) 1.5 kV @ 60 s Electric inductivity line constant 0.65 mH/km Electric inductivity line constant (wire - wire) 3500 pF/km Power frequency withstand voltage (wire - shield) 1.5 kV @ 60 s Electrical capacity line constant 0.65 mH/km Electrical resistance 2000 MΩ × km Min. operating temperature (with voltage (wire - shield) 1.2 kV @ 60 s Isolation resistance 2000 MΩ × km Min. operating temperature (static) -50 °C Max. operating temperature (static) -50 °C Operating temperat	Ingredient freeness wire insulation (Data)	lead-free, cadmium-free, CFC-free, halogen-free, silicone-free
Amount strands wire (Data) 32 Diameter of single wires (Data) 0,1 mm Conductor crosssection wire (Data) 0,25 mm² Material conductor wire (Data) Stranded copper wire, bare Wire conductor type (Data) strand class 6 Nominal voltage AC max. 300 V Current load capacity (standard) to DIN VDE 0298-4 Current load capacity min. Wire (Data) 3,2 A Electrical resistance line constant wire 39 Ω/km @ 20 °C Electrical resistance line constant wire 39 Ω/km @ 20 °C AC withstand voltage (wire - wire) 1,5 kV @ 60 s Electric inductivity line constant (wire - wire) 63000 pF/km Electric languacity inine constant (wire - wire) 83000 pF/km Electric languacity (wire shield) 1,5 kV @ 60 s Electrical capacity line constant (wire - wire) 83000 pF/km Electrical capacity (wire shield) 1,2 kV @ 60 s Electrical resistance 2000 MΩ × km Min. operating temperature (static) -50 °C Max. operating temperature (mix. dynamic) 30 °C Operating temperature (mix. dynamic) 70 °C Flame resista	Amount wires (Data)	2
Conductor crosssection wire (Data) 0,25 mm² Material conductor wire (Data) Stranded copper wire, bare Wire conductor type (Data) strand class 6 Wire conductor type (Data) strand class 6 Nominal voltage AC max. 300 V Current load capacity (standard) to DIN VDE 0298-4 Current load capacity min. Wire (Data) 3,2 A Electrical resistance line constant tive 39 Ω/km @ 20 °C Electrical resistance coating wire (Data) 79 Ω/km @ 20 °C AC withstand voltage (wire - wire) 1,5 kV @ 60 s Electric inductivity line constant (wire - wire) 63000 pF/km Power frequency withstand voltage (wire - shield) 1,2 kV @ 60 s Isolation resistance 2000 MΩ × km Min. operating temperature (static) -50 °C Max. operating temperature (fixed) 90 °C Operating temperature max. (dynamic) 70 °C Flame resistance IEC 60332-2-2 I UL 1581 § 1100 FT2 UL 1581 § 1090 chemical resistance Good, application-related testing Gasoline resistance DIN EN 60811-404 Good, application-related testing In section of the sistance DIN EN 60811	Amount strands wire (Data)	32
Conductor crosssection wire (Data) 0,25 mm² Material conductor wire (Data) Stranded copper wire, bare Wire conductor type (Data) strand class 6 Wire conductor type (Data) strand class 6 Nominal voltage AC max. 300 V Current load capacity (standard) to DIN VDE 0298-4 Current load capacity min. Wire (Data) 3,2 A Electrical resistance line constant tive 39 Ω/km @ 20 °C Electrical resistance coating wire (Data) 79 Ω/km @ 20 °C AC withstand voltage (wire - wire) 1,5 kV @ 60 s Electric inductivity line constant (wire - wire) 63000 pF/km Power frequency withstand voltage (wire - shield) 1,2 kV @ 60 s Isolation resistance 2000 MΩ × km Min. operating temperature (static) -50 °C Max. operating temperature (fixed) 90 °C Operating temperature max. (dynamic) 70 °C Flame resistance IEC 60332-2-2 I UL 1581 § 1100 FT2 UL 1581 § 1090 chemical resistance Good, application-related testing Gasoline resistance DIN EN 60811-404 Good, application-related testing In section of the sistance DIN EN 60811	Diameter of single wires (Data)	0,1 mm
Wire conductor type (Data) strand class 6 Nominal voltage AC max. 300 V Current load capacity (standard) to DIN VDE 0298-4 Current load capacity min. wire 6.3 A Current load capacity min. Wire (Data) 3,2 A Electrical resistance line constant wire 39 Ω/km @ 20 °C Electrical resistance coating wire (Data) 79 Ω/km @ 20 °C AC withstand voltage (wire - wire) 1,5 kV @ 60 s Electrical capacity line constant 0.65 mH/km Power frequency withstand voltage (wire - wire) 63000 pF/km Power frequency withstand voltage (wire - shield) 1,5 kV @ 60 s Isolation resistance 2000 MΩ × km Min. operating temperature (static) -50 °C Max. operating temperature (fixed) 90 °C Operating temperature min. (dynamic) -30 °C Operating temperature max. (dynamic) 70 °C Flame resistance IEC 60332-2-2 UL 1581 § 1100 FT2 UL 1581 § 1090 chemical resistance Good, application-related testing Gasoline resistance Good, application-related testing Garding radius (fixed) 5 × Cuter diameter <t< td=""><td>Conductor crosssection wire (Data)</td><td>0,25 mm²</td></t<>	Conductor crosssection wire (Data)	0,25 mm ²
Nominal voltage AC max. 300 V Current load capacity (standard) to DIN VDE 0298-4 Current load capacity min. Wire 6,3 A Current load capacity min. Wire (Data) 3,2 A Electrical resistance line constant wire 39 Ω/km @ 20 °C Electrical resistance coating wire (Data) 79 Ω/km @ 20 °C AC withstand voltage (wire - wire) 1,5 kV @ 60 s Electric inductivity line constant 0,655 mH/km Power frequency withstand voltage (wire - wire) 63000 pF/km Power frequency withstand voltage (wire - shield) 1,5 kV @ 60 s Isolation resistance 2000 MΩ x km Min. operating temperature (static) 50 °C Max. operating temperature (fixed) 90 °C Operating temperature min. (dynamic) -30 °C Operating temperature max. (dynamic) 70 °C Flame resistance IEC 60332-2-2 UL 1581 § 1100 FT2 UL 1581 § 1090 chemical resistance Good, application-related testing Gasoline resistance Good, application-related testing Oil resistance DIN EN 60811-404 Good, application-related testing Bending radius (fixed) 5 x Outer diameter	Material conductor wire (Data)	Stranded copper wire, bare
Current load capacity (standard) to DIN VDE 0298-4 Current load capacity min. wire 6,3 A Current load capacity min. Wire (Data) 3,2 A Electrical resistance line constant wire 39 Ω/km @ 20 °C Electrical resistance coating wire (Data) 79 Ω/km @ 20 °C AC withstand voltage (wire - wire) 1,5 kV @ 60 °S Electrical capacity line constant 0,65 mH/km Electrical capacity line constant (wire - wire) 63000 pF/km Power frequency withstand voltage (wire - wire) 1,5 kV @ 60 °S AC withstand voltage (wire - shield) 1,2 kV @ 60 °S Isolation resistance 2000 MΩ × km Min. operating temperature (static) -50 °C Max. operating temperature (fixed) 90 °C Operating temperature min. (dynamic) -30 °C Operating temperature max. (dynamic) 70 °C Flame resistance EC 60332-2-2 UL 1581 § 1100 FT2 UL 1581 § 1090 chemical resistance Good, application-related testing Gasoline resistance Good, application-related testing Oil resistance DIN EN 60811-404 Good, application-related testing Bending radius (fixed) 5 x Out	Wire conductor type (Data)	strand class 6
Current load capacity min. wire 6,3 A Current load capacity min. Wire (Data) 3,2 A Electrical resistance line constant wire 39 Ω/km @ 20 °C Electrical resistance coating wire (Data) 79 Ω/km @ 20 °C AC withstand voltage (wire - wire) 1,5 kV @ 60 s Electric inductivity line constant 0,65 mH/km Electrical capacity line constant (wire - wire) 63000 pF/km Power frequency withstand voltage (wire - shield) 1,5 kV @ 60 s Isolation resistance 2000 MΩ × km Min. operating temperature (static) -50 °C Max. operating temperature (fixed) 90 °C Operating temperature min. (dynamic) -30 °C Operating temperature max. (dynamic) 70 °C Flame resistance Good, application-related testing Gasoline resistance Good, application-related testing Oil resistance DIN EN 60811-404 Good, application-related testing Bending radius (fixed) 5 × Outer diameter Bending radius (fixed) 5 × Outer diameter No. of bending cycles (C-track) 5 Mio. @ 25 °C Traver sing distance (C-track) 10 m @ 25 °C	Nominal voltage AC max.	300 V
Current load capacity min. wire 6,3 A Current load capacity min. Wire (Data) 3,2 A Electrical resistance line constant wire 39 Ω/km @ 20 °C Electrical resistance coating wire (Data) 79 Ω/km @ 20 °C AC withstand voltage (wire - wire) 1,5 kV @ 60 s Electric inductivity line constant 0,65 mH/km Electrical capacity line constant (wire - wire) 63000 pF/km Power frequency withstand voltage (wire - shield) 1,5 kV @ 60 s Isolation resistance 2000 MΩ × km Min. operating temperature (static) -50 °C Max. operating temperature (fixed) 90 °C Operating temperature min. (dynamic) -30 °C Operating temperature max. (dynamic) 70 °C Flame resistance Good, application-related testing Gasoline resistance Good, application-related testing Oil resistance DIN EN 60811-404 Good, application-related testing Bending radius (fixed) 5 × Outer diameter Bending radius (fixed) 5 × Outer diameter No. of bending cycles (C-track) 5 Mio. @ 25 °C Traver sing distance (C-track) 10 m @ 25 °C	Current load capacity (standard)	to DIN VDE 0298-4
Electrical resistance line constant wire $39 \Omega / \text{km} \otimes 20 ^{\circ} \text{C}$ Electrical resistance coating wire (Data) $79 \Omega / \text{km} \otimes 20 ^{\circ} \text{C}$ AC withstand voltage (wire - wire) $1.5 \text{kV} \otimes 60 \text{s}$ Electric inductivity line constant 0.65mH/km Electrical capacity line constant (wire - wire) 63000pF/km Power frequency withstand voltage (wire - lack to 0.65mH/km Electrical capacity line constant (wire - wire) $0.55 \text{kV} \otimes 60 \text{s}$ AC withstand voltage (wire - shield) $0.5 \text{kW} \otimes 60 \text{s}$ Isolation resistance $0.50 \text{kW} \otimes 60 \text{s}$ Isolation resistance $0.50 \text{kW} \otimes 60 \text{s}$ Whin. operating temperature (static) $0.50 \text{kW} \otimes 60 \text{s}$ Max. operating temperature (fixed) $0.50 \text{kW} \otimes 60 \text{s}$ Max. operating temperature min. (dynamic) $0.50 \text{kW} \otimes 60 \text{s}$ Operating temperature max. (dynamic) $0.50 \text{kW} \otimes 60 \text{s}$ Flame resistance $0.50 \text{kW} \otimes 60 \text{s}$ Electroiant resistance $0.50 \text{kW} \otimes 60 \text{s}$ Bending resistance $0.50 \text{kW} \otimes 60 \text{s}$ Bending resistance $0.50 \text{kW} \otimes 60 \text{s}$ Bending radius (fixed) $0.50 \text{kW} \otimes 60 \text{s}$ Bending radius (fixed) $0.50 \text{kW} \otimes 60 \text{s}$ Traversing distance $0.50 $	Current load capacity min. wire	6,3 A
Electrical resistance coating wire (Data) 79 \(\Omega \)/20 °C AC withstand voltage (wire - wire) 1,5 kV \(\omega \) 60 s Electric inductivity line constant 0,65 mH/km Electrical capacity line constant (wire - wire) 63000 pF/km Power frequency withstand voltage (wire - jacket) 1,5 kV \(\omega \) 60 s AC withstand voltage (wire - shield) 1,2 kV \(\omega \) 60 s Isolation resistance 2000 M\(\Omega \) km Min. operating temperature (static) -50 °C Max. operating temperature (fixed) 90 °C Operating temperature min. (dynamic) -30 °C Operating temperature max. (dynamic) 70 °C Flame resistance IEC 60332-2-2 UL 1581 \(\) 1100 FT2 UL 1581 \(\) 1090 chemical resistance Good, application-related testing Gasoline resistance DIN EN 60811-404 Good, application-related testing Bending radius (fixed) 5 x Outer diameter Bending radius (dynamic) 10 x Outer diameter No. of bending cycles (C-track) 5 Mio. \(\omega 25 °C \) Traver sing distance (C-track) 10 m \(\omega 25 °C \) Travel speed (C-track) 2 m/s \(\omega 25 °C \)	Current load capacity min. Wire (Data)	3,2 A
AC withstand voltage (wire - wire) 1,5 kV @ 60 s Electric inductivity line constant 0,65 mH/km Electrical capacity line constant (wire - wire) 63000 pF/km Power frequency withstand voltage (wire - jacket) 1,5 kV @ 60 s AC withstand voltage (wire - shield) 1,2 kV @ 60 s Isolation resistance 2000 MΩ × km Min. operating temperature (static) -50 °C Max. operating temperature (fixed) 90 °C Operating temperature min. (dynamic) -30 °C Operating temperature max. (dynamic) 70 °C Flame resistance Good, application-related testing chemical resistance Good, application-related testing Gasoline resistance Good, application-related testing Oil resistance DIN EN 60811-404 Good, application-related testing Bending radius (fixed) 5 x Outer diameter Bending radius (dynamic) 10 x Outer diameter No. of bending cycles (C-track) 5 Mio. @ 25 °C Traversing distance (C-track) 10 m @ 25 °C Traversing distance (C-track) 2 m/s @ 25 °C	Electrical resistance line constant wire	39 Ω/km @ 20 °C
Electric inductivity line constant Some constant Some co	Electrical resistance coating wire (Data)	79 Ω/km @ 20 °C
Electrical capacity line constant (wire - wire) 63000 pF/km Power frequency withstand voltage (wire - jacket) 1,5 kV @ 60 s AC withstand voltage (wire - shield) 1,2 kV @ 60 s Isolation resistance 2000 MΩ × km Min. operating temperature (static) -50 °C Max. operating temperature (fixed) 90 °C Operating temperature min. (dynamic) -30 °C Operating temperature max. (dynamic) 70 °C Flame resistance IEC 60332-2-2 UL 1581 § 1100 FT2 UL 1581 § 1090 chemical resistance Good, application-related testing Gasoline resistance DIN EN 60811-404 Good, application-related testing Bending radius (fixed) 5 × Outer diameter Bending radius (dynamic) 10 × Outer diameter No. of bending cycles (C-track) 5 Mio. @ 25 °C Traversing distance (C-track) 10 m @ 25 °C Travel speed (C-track) 2 m/s @ 25 °C	AC withstand voltage (wire - wire)	1,5 kV @ 60 s
Power frequency withstand voltage (wire - jacket) $1.5 \text{ kV} \otimes 60 \text{ s}$ AC withstand voltage (wire - shield) $1.2 \text{ kV} \otimes 60 \text{ s}$ Isolation resistance $2000 \text{ M}\Omega \times \text{km}$ Min. operating temperature (static) -50 °C Max. operating temperature (fixed) 90 °C Operating temperature min. (dynamic) -30 °C Operating temperature max. (dynamic) 70 °C Flame resistance IEC $60332-2-2 \text{ JUL }1581 \text{ § }1100 \text{ FT2 JUL }1581 \text{ § }1090$ chemical resistance Good, application-related testing Gasoline resistance DIN EN $60811-404 \text{ J} \text{ Good, application-related testing}$ Bending radius (fixed) $5 \times \text{Outer diameter}$ Bending radius (dynamic) $10 \times \text{Outer diameter}$ No. of bending cycles (C-track) $5 \text{ Mio.} \otimes 25 \text{ °C}$ Traversing distance (C-track) $2 \text{ m/s} \otimes 25 \text{ °C}$	Electric inductivity line constant	0,65 mH/km
jacket)1,3 kV \oplus 60 sAC withstand voltage (wire - shield)1,2 kV \oplus 60 sIsolation resistance2000 MΩ × kmMin. operating temperature (static)-50 °CMax. operating temperature (fixed)90 °COperating temperature min. (dynamic)-30 °COperating temperature max. (dynamic)70 °CFlame resistanceIEC 60332-2-2 UL 1581 § 1100 FT2 UL 1581 § 1090chemical resistanceGood, application-related testingGasoline resistanceGood, application-related testingOil resistanceDIN EN 60811-404 Good, application-related testingBending radius (fixed)5 x Outer diameterBending radius (dynamic)10 x Outer diameterNo. of bending cycles (C-track)5 Mio. \oplus 25 °CTraversing distance (C-track)10 m \oplus 25 °CTravel speed (C-track)2 m/s \oplus 25 °C	Electrical capacity line constant (wire - wire)	63000 pF/km
Isolation resistance 2000 MΩ × km Min. operating temperature (static) -50 °C Max. operating temperature (fixed) 90 °C Operating temperature min. (dynamic) -30 °C Operating temperature max. (dynamic) 70 °C Flame resistance IEC 60332-2-2 UL 1581 § 1100 FT2 UL 1581 § 1090 chemical resistance Good, application-related testing Gasoline resistance Good, application-related testing Oil resistance DIN EN 60811-404 Good, application-related testing Bending radius (fixed) 5 x Outer diameter Bending radius (dynamic) 10 x Outer diameter No. of bending cycles (C-track) 5 Mio. @ 25 °C Traversing distance (C-track) 10 m @ 25 °C Travel speed (C-track) 2 m/s @ 25 °C	Power frequency withstand voltage (wire - jacket)	1,5 kV @ 60 s
Min. operating temperature (static) Max. operating temperature (fixed) Operating temperature min. (dynamic) Operating temperature max. (dynamic) Operating temperature max. (dynamic) To °C Flame resistance IEC 60332-2-2 UL 1581 § 1100 FT2 UL 1581 § 1090 Chemical resistance Good, application-related testing Gasoline resistance Good, application-related testing Oil resistance DIN EN 60811-404 Good, application-related testing Bending radius (fixed) 5 x Outer diameter Bending radius (dynamic) 10 x Outer diameter No. of bending cycles (C-track) 5 Mio. @ 25 °C Traversing distance (C-track) 2 m/s @ 25 °C	AC withstand voltage (wire - shield)	1,2 kV @ 60 s
Max. operating temperature (fixed) 90 °C Operating temperature min. (dynamic) -30 °C Operating temperature max. (dynamic) 70 °C Flame resistance IEC 60332-2-2 UL 1581 § 1100 FT2 UL 1581 § 1090 chemical resistance Good, application-related testing Gasoline resistance Good, application-related testing Oil resistance DIN EN 60811-404 Good, application-related testing Bending radius (fixed) 5 x Outer diameter Bending radius (dynamic) 10 x Outer diameter No. of bending cycles (C-track) 5 Mio. @ 25 °C Traversing distance (C-track) 2 m/s @ 25 °C Travel speed (C-track) 2 m/s @ 25 °C	Isolation resistance	$2000 \text{ M}Ω \times \text{km}$
Operating temperature min. (dynamic) Operating temperature max. (dynamic) Operating temperature max. (dynamic) 70 °C Flame resistance IEC 60332-2-2 UL 1581 § 1100 FT2 UL 1581 § 1090 chemical resistance Good, application-related testing Gasoline resistance Good, application-related testing Oil resistance DIN EN 60811-404 Good, application-related testing Bending radius (fixed) 5 x Outer diameter Bending radius (dynamic) 10 x Outer diameter No. of bending cycles (C-track) 5 Mio. @ 25 °C Traversing distance (C-track) 2 m/s @ 25 °C	Min. operating temperature (static)	-50 °C
Operating temperature max. (dynamic) Flame resistance IEC 60332-2-2 UL 1581 § 1100 FT2 UL 1581 § 1090 chemical resistance Good, application-related testing Gasoline resistance Oil resistance DIN EN 60811-404 Good, application-related testing Bending radius (fixed) 5 x Outer diameter Bending radius (dynamic) 10 x Outer diameter No. of bending cycles (C-track) 5 Mio. @ 25 °C Traver sing distance (C-track) 2 m/s @ 25 °C	Max. operating temperature (fixed)	90 °C
Flame resistance IEC 60332-2-2 UL 1581 § 1100 FT2 UL 1581 § 1090 chemical resistance Good, application-related testing Gasoline resistance DIN EN 60811-404 Good, application-related testing Oil resistance DIN EN 60811-404 Good, application-related testing Bending radius (fixed) 5 x Outer diameter Bending radius (dynamic) 10 x Outer diameter No. of bending cycles (C-track) 5 Mio. @ 25 °C Traversing distance (C-track) 10 m @ 25 °C Travel speed (C-track) 2 m/s @ 25 °C	Operating temperature min. (dynamic)	-30 °C
chemical resistance Good, application-related testing Gasoline resistance Good, application-related testing Oil resistance DIN EN 60811-404 Good, application-related testing Bending radius (fixed) 5 x Outer diameter Bending radius (dynamic) 10 x Outer diameter No. of bending cycles (C-track) 5 Mio. @ 25 °C Traversing distance (C-track) 10 m @ 25 °C Travel speed (C-track) 2 m/s @ 25 °C	Operating temperature max. (dynamic)	70 °C
Gasoline resistance Good, application-related testing Oil resistance DIN EN 60811-404 Good, application-related testing Bending radius (fixed) 5 x Outer diameter Bending radius (dynamic) 10 x Outer diameter No. of bending cycles (C-track) 5 Mio. @ 25 °C Traversing distance (C-track) 10 m @ 25 °C Travel speed (C-track) 2 m/s @ 25 °C	Flame resistance	IEC 60332-2-2 UL 1581 § 1100 FT2 UL 1581 § 1090
Oil resistance DIN EN 60811-404 Good, application-related testing Bending radius (fixed) 5 x Outer diameter Bending radius (dynamic) 10 x Outer diameter No. of bending cycles (C-track) 5 Mio. @ 25 °C Traversing distance (C-track) 10 m @ 25 °C Travel speed (C-track) 2 m/s @ 25 °C	chemical resistance	Good, application-related testing
Bending radius (fixed) 5 x Outer diameter Bending radius (dynamic) 10 x Outer diameter No. of bending cycles (C-track) 5 Mio. @ 25 °C Traversing distance (C-track) 10 m @ 25 °C Travel speed (C-track) 2 m/s @ 25 °C	Gasoline resistance	Good, application-related testing
Bending radius (dynamic) 10 x Outer diameter No. of bending cycles (C-track) 5 Mio. @ 25 °C Traversing distance (C-track) 10 m @ 25 °C Travel speed (C-track) 2 m/s @ 25 °C	Oil resistance	DIN EN 60811-404 Good, application-related testing
No. of bending cycles (C-track) 5 Mio. @ 25 °C Traversing distance (C-track) 10 m @ 25 °C Travel speed (C-track) 2 m/s @ 25 °C	Bending radius (fixed)	5 x Outer diameter
Traversing distance (C-track) 10 m @ 25 °C Travel speed (C-track) 2 m/s @ 25 °C	Bending radius (dynamic)	10 x Outer diameter
Travel speed (C-track) 2 m/s @ 25 °C	No. of bending cycles (C-track)	5 Mio. @ 25 °C
	Traversing distance (C-track)	10 m @ 25 °C
Torsion stress ± 180 °/m	Travel speed (C-track)	2 m/s @ 25 °C
	Torsion stress	± 180 °/m