

## M12 MALE ON TOP OF MSUD VALVE PLUG FORM B 10 MM

Form B (10 mm) – M12, connector top entry 24 V AC/DC ±25% LED (yellow)

3-pole

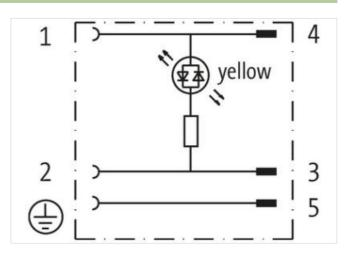
Plastic housings with good resistance against chemicals and oils.

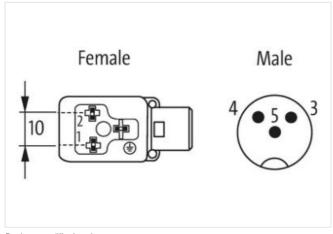
The resistance to aggressive media should be individually tested for your application. Further details on request.

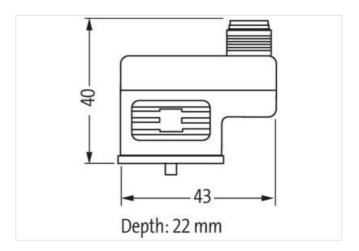
## **Link to Product**

## Illustration









Product may differ from Image



Side 1		
Tightening torque	0,4 Nm	
Family construction form	MSUD	
Side 2		
Tightening torque	0,6 Nm	
Family construction form	M12	



stay connected

Commercial data			
ECLASS-6.0	27143423		
ECLASS-6.1	27279221		
ECLASS-7.0	27440104		
ECLASS-8.0	27440104		
ECLASS-9.0	27440106		
ECLASS-10.1	27440106		
ECLASS-11.1	27440106		
ECLASS-12.0	27440106		
ETIM-5.0	EC001855		
customs tariff number	85366990		
GTIN	4048879143486		
Packaging unit	1		
Electrical data   Supply			
Operating voltage AC	24 V		
Operating voltage AC min.	18 V		
Operating voltage AC max.	30 V		
Operating voltage DC	24 V		
Operating voltage DC min.	18 V		
Operating voltage DC max.	30 V		
Current operating per contact max.	4 A		
Installation   Connection			
Mounting set	M3		
Installation   Pin assignment			
No. of poles	2 + PE		
Device protection   Electrical			
Degree of protection (EN IEC 60529)	IP67		
Additional condition protection degree	inserted, screwed		
Environmental characteristics   Climatic			
Operating temperature min.	-25 °C		
Operating temperature max.	85 °C		
Important installation notes			
Note on strain relief	Protect the connectors by suitable measures from mechanical loads, e.g. by the usage of cable ties.		
Note on bending radius	<b>Attention:</b> Observe the permissible bending radii when laying cables, as the IP protection class can be endangered by excessive bending forces.		