

## M12 male 0° A-cod. / MSUD valve plug B-10mm

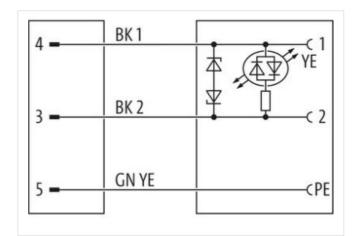
PUR 3x0.75 ye UL/CSA+drag ch. 3m

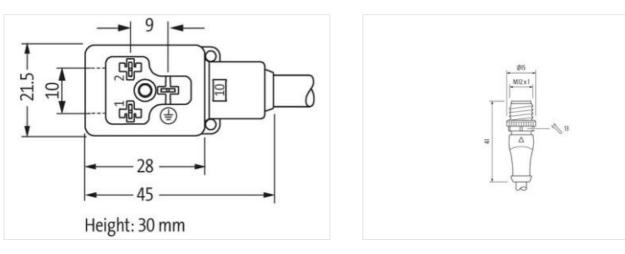
Form B (10 mm) – M12, male straight 24 V AC ±20% / DC ±25% LED and suppression Further cable lengths on request. Plastic housings with good resistance against chemicals and oils. The resistance to aggressive media should be individually tested for your application. Further details on request.

## Link to Product



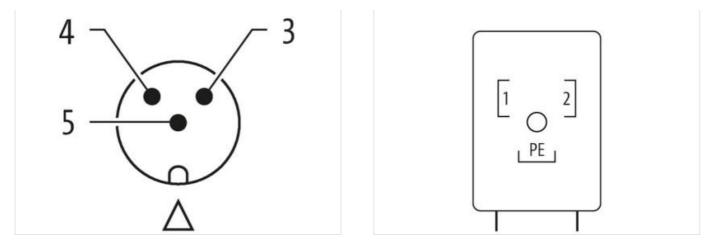






The information in this Product-PDF has been compiled with the utmost care. Liability for the correctness completeness and topicality of the information is restricted to gross negligence. Version: 2024-05-05





Product may differ from Image



Cable length	3 m
Side 1	
Tightening torque	0,6 Nm
Family construction form	M12
Thread	M12 x 1
suitable for corrugated tube (internal Ø)	10 mm
Coding	A
No. of poles	3
Width across flats	SW13
Degree of protection (EN IEC 60529)	IP67
Side 2	
Tightening torque	0,4 Nm
Family construction form	MSUD B
Thread	M3
No. of poles	3
Degree of protection (EN IEC 60529)	IP67
Commercial data	
ECLASS-6.0	27279218
ECLASS-6.1	27279218
ECLASS-7.0	27279218
ECLASS-8.0	27279218
ECLASS-9.0	27060312
ECLASS-10.1	27060312
ECLASS-11.1	27060312
ECLASS-12.0	27060312
ETIM-5.0	EC001855
customs tariff number	85444290
GTIN	4048879147972
Packaging unit	1
Electrical data	
Capacity CX	20 ms
Electrical data   Supply	

The information in this Product-PDF has been compiled with the utmost care. Liability for the correctness completeness and topicality of the information is restricted to gross negligence. Version: 2024-05-05



Operating voltage AC	24 V
Operating voltage AC min.	19,2 V
Operating voltage AC max.	28,8 V
Operating voltage DC	24 V
Operating voltage DC min.	18 V
Operating voltage DC max.	30 V
Cut-off peak voltage max.	55 V
Current operating per contact max.	4 A
Diagnostics	
Status indication LED	yellow
Device protection   Electrical	
Additional condition protection degree	inserted, screwed
Rated surge voltage	0,8 kV
Material group (IEC 60664-1)	1
Additional suppressor	Z-Diode
Mechanical data   Material data	
Coating locking	Nickeled
Locking screw coating	verzinkt
Color housing	black
Material housing	Plastic
Locking material	Zinc die-casting
č	
Mechanical data   Mounting data	inserted, screwed
-	
Environmental characteristics   Climatic	
Operating temperature min.	-25 °C
Operating temperature max.	85 °C
Operating temperature max. Additional condition temperature range	85 °C depending on cable quality
Additional condition temperature range	
Additional condition temperature range Important installation notes	depending on cable quality
Additional condition temperature range Important installation notes Note on strain relief	depending on cable quality Protect the connectors by suitable measures from mechanical loads, e.g. by the usage of cable ties. Attention: Observe the permissible bending radii when laying cables, as the IP protection class can be
Additional condition temperature range Important installation notes Note on strain relief Note on bending radius	depending on cable quality Protect the connectors by suitable measures from mechanical loads, e.g. by the usage of cable ties. Attention: Observe the permissible bending radii when laying cables, as the IP protection class can be
Additional condition temperature range         Important installation notes         Note on strain relief         Note on bending radius         Conformity         Product standard	depending on cable quality         Protect the connectors by suitable measures from mechanical loads, e.g. by the usage of cable ties.         Attention: Observe the permissible bending radii when laying cables, as the IP protection class can be endangered by excessive bending forces.
Additional condition temperature range         Important installation notes         Note on strain relief         Note on bending radius         Conformity         Product standard         Installation   Cable	depending on cable quality Protect the connectors by suitable measures from mechanical loads, e.g. by the usage of cable ties. Attention: Observe the permissible bending radii when laying cables, as the IP protection class can be endangered by excessive bending forces. DIN EN 61076-2-101 (M12), DIN EN 175301-803 (MSUD)
Additional condition temperature range         Important installation notes         Note on strain relief         Note on bending radius         Conformity         Product standard         Installation   Cable         Cable identification	depending on cable quality Protect the connectors by suitable measures from mechanical loads, e.g. by the usage of cable ties. Attention: Observe the permissible bending radii when laying cables, as the IP protection class can be endangered by excessive bending forces. DIN EN 61076-2-101 (M12), DIN EN 175301-803 (MSUD) 036
Additional condition temperature range         Important installation notes         Note on strain relief         Note on bending radius         Conformity         Product standard         Installation   Cable         Cable identification         Cable Type	depending on cable quality         Protect the connectors by suitable measures from mechanical loads, e.g. by the usage of cable ties.         Attention: Observe the permissible bending radii when laying cables, as the IP protection class can be endangered by excessive bending forces.         DIN EN 61076-2-101 (M12), DIN EN 175301-803 (MSUD)         036         3
Additional condition temperature range         Important installation notes         Note on strain relief         Note on bending radius         Conformity         Product standard         Installation   Cable         Cable identification         Cable Type         Printing color of wire insulation	depending on cable quality         Protect the connectors by suitable measures from mechanical loads, e.g. by the usage of cable ties.         Attention: Observe the permissible bending radii when laying cables, as the IP protection class can be endangered by excessive bending forces.         DIN EN 61076-2-101 (M12), DIN EN 175301-803 (MSUD)         036         3         white (isolation black)
Additional condition temperature range         Important installation notes         Note on strain relief         Note on bending radius         Conformity         Product standard         Installation   Cable         Cable identification         Cable Type         Printing color of wire insulation         Jacket Color	depending on cable quality         Protect the connectors by suitable measures from mechanical loads, e.g. by the usage of cable ties.         Attention: Observe the permissible bending radii when laying cables, as the IP protection class can be endangered by excessive bending forces.         DIN EN 61076-2-101 (M12), DIN EN 175301-803 (MSUD)         036         3         white (isolation black)         yellow
Additional condition temperature range         Important installation notes         Note on strain relief         Note on bending radius         Conformity         Product standard         Installation   Cable         Cable identification         Cable Type         Printing color of wire insulation         Jacket Color         Type of Certificate	depending on cable quality         Protect the connectors by suitable measures from mechanical loads, e.g. by the usage of cable ties.         Attention: Observe the permissible bending radii when laying cables, as the IP protection class can be endangered by excessive bending forces.         DIN EN 61076-2-101 (M12), DIN EN 175301-803 (MSUD)         036         3         white (isolation black)         yellow         cURus
Additional condition temperature range         Important installation notes         Note on strain relief         Note on bending radius         Conformity         Product standard         Installation   Cable         Cable identification         Cable Type         Printing color of wire insulation         Jacket Color         Type of Certificate         Amount stranding	depending on cable quality         Protect the connectors by suitable measures from mechanical loads, e.g. by the usage of cable ties.         Attention: Observe the permissible bending radii when laying cables, as the IP protection class can be endangered by excessive bending forces.         DIN EN 61076-2-101 (M12), DIN EN 175301-803 (MSUD)         036         3         white (isolation black)         yellow         cURus         1
Additional condition temperature range         Important installation notes         Note on strain relief         Note on bending radius         Conformity         Product standard         Installation   Cable         Cable identification         Cable Type         Printing color of wire insulation         Jacket Color         Type of Certificate         Amount stranding         Stranding	depending on cable quality         Protect the connectors by suitable measures from mechanical loads, e.g. by the usage of cable ties.         Attention: Observe the permissible bending radii when laying cables, as the IP protection class can be endangered by excessive bending forces.         DIN EN 61076-2-101 (M12), DIN EN 175301-803 (MSUD)         036         3         white (isolation black)         yellow         cURus         1         3 wires twisted
Additional condition temperature range         Important installation notes         Note on strain relief         Note on bending radius         Conformity         Product standard         Installation   Cable         Cable identification         Cable Type         Printing color of wire insulation         Jacket Color         Type of Certificate         Amount stranding         Stranding         wire arrangement	depending on cable quality         Protect the connectors by suitable measures from mechanical loads, e.g. by the usage of cable ties.         Attention: Observe the permissible bending radii when laying cables, as the IP protection class can be endangered by excessive bending forces.         DIN EN 61076-2-101 (M12), DIN EN 175301-803 (MSUD)         036         3         white (isolation black)         yellow         cURus         1         3 wires twisted         black 1, black 2, green-yellow
Additional condition temperature range         Important installation notes         Note on strain relief         Note on bending radius         Conformity         Product standard         Installation   Cable         Cable identification         Cable Type         Printing color of wire insulation         Jacket Color         Type of Certificate         Amount stranding         Stranding         wire arrangement         Traversing distance (C-track)	depending on cable quality         Protect the connectors by suitable measures from mechanical loads, e.g. by the usage of cable ties.         Attention: Observe the permissible bending radii when laying cables, as the IP protection class can be endangered by excessive bending forces.         DIN EN 61076-2-101 (M12), DIN EN 175301-803 (MSUD)         036         3         white (isolation black)         yellow         cURus         1         3 wires twisted         black 1, black 2, green-yellow         10 m @ 25 °C   horizontal
Additional condition temperature range         Important installation notes         Note on strain relief         Note on bending radius         Conformity         Product standard         Installation   Cable         Cable identification         Cable Type         Printing color of wire insulation         Jacket Color         Type of Certificate         Amount stranding         Stranding         wire arrangement         Traversing distance (C-track)         Cable weigth	depending on cable quality         Protect the connectors by suitable measures from mechanical loads, e.g. by the usage of cable ties.         Attention: Observe the permissible bending radii when laying cables, as the IP protection class can be endangered by excessive bending forces.         DIN EN 61076-2-101 (M12), DIN EN 175301-803 (MSUD)         036         3         white (isolation black)         yellow         cURus         1         3 wires twisted         black 1, black 2, green-yellow         10 m @ 25 °C   horizontal         56,1 g/m
Additional condition temperature range         Important installation notes         Note on strain relief         Note on bending radius         Conformity         Product standard         Installation   Cable         Cable identification         Cable Type         Printing color of wire insulation         Jacket Color         Type of Certificate         Amount stranding         Stranding         wire arrangement         Traversing distance (C-track)         Cable weigth         Material jacket	depending on cable quality         Protect the connectors by suitable measures from mechanical loads, e.g. by the usage of cable ties.         Attention: Observe the permissible bending radii when laying cables, as the IP protection class can be endangered by excessive bending forces.         DIN EN 61076-2-101 (M12), DIN EN 175301-803 (MSUD)         036         3         white (isolation black)         yellow         cURus         1         3 wires twisted         black 1, black 2, green-yellow         10 m @ 25 °C   horizontal         56,1 g/m         PUR
Additional condition temperature range         Important installation notes         Note on strain relief         Note on bending radius         Conformity         Product standard         Installation   Cable         Cable identification         Cable Type         Printing color of wire insulation         Jacket Color         Type of Certificate         Amount stranding         Stranding         wire arrangement         Traversing distance (C-track)         Cable weigth         Material jacket         Shore hardness jacket	depending on cable quality         Protect the connectors by suitable measures from mechanical loads, e.g. by the usage of cable ties.         Attention: Observe the permissible bending radii when laying cables, as the IP protection class can be endangered by excessive bending forces.         DIN EN 61076-2-101 (M12), DIN EN 175301-803 (MSUD)         036         3         white (isolation black)         yellow         cURus         1         3 wires twisted         black 1, black 2, green-yellow         10 m @ 25 °C   horizontal         56,1 g/m         PUR         90 ± 5 Shore A
Additional condition temperature range         Important installation notes         Note on strain relief         Note on bending radius         Conformity         Product standard         Installation   Cable         Cable identification         Cable IType         Printing color of wire insulation         Jacket Color         Type of Certificate         Amount stranding         Stranding         wire arrangement         Traversing distance (C-track)         Cable weigth         Material jacket         Shore hardness jacket         Freedom from ingredients (jacket)	depending on cable quality         Protect the connectors by suitable measures from mechanical loads, e.g. by the usage of cable ties.         Attention: Observe the permissible bending radii when laying cables, as the IP protection class can be endangered by excessive bending forces.         DIN EN 61076-2-101 (M12), DIN EN 175301-803 (MSUD)         036         3         white (isolation black)         yellow         cURus         1         3 wires twisted         black 1, black 2, green-yellow         10 m @ 25 °C   horizontal         56,1 g/m         PUR         90 ± 5 Shore A         lead-free, cadmium-free, CFC-free, halogen-free, silicone-free
Additional condition temperature range         Important installation notes         Note on strain relief         Note on bending radius         Conformity         Product standard         Installation   Cable         Cable identification         Cable Type         Printing color of wire insulation         Jacket Color         Type of Certificate         Amount stranding         Stranding         wire arrangement         Traversing distance (C-track)         Cable weigth         Material jacket         Shore hardness jacket         Freedom from ingredients (jacket)         Outer-diameter (jacket)	depending on cable quality         Protect the connectors by suitable measures from mechanical loads, e.g. by the usage of cable ties.         Attention: Observe the permissible bending radii when laying cables, as the IP protection class can be endangered by excessive bending forces.         DIN EN 61076-2-101 (M12), DIN EN 175301-803 (MSUD)         036         3         white (isolation black)         yellow         cURus         1         3 wires twisted         black 1, black 2, green-yellow         10 m @ 25 °C   horizontal         56,1 g/m         PUR         90 ± 5 Shore A         lead-free, cadmium-free, CFC-free, halogen-free, silicone-free         5,9 mm
Additional condition temperature range         Important installation notes         Note on strain relief         Note on bending radius         Conformity         Product standard         Installation   Cable         Cable identification         Cable Type         Printing color of wire insulation         Jacket Color         Type of Certificate         Amount stranding         Stranding         wire arrangement         Traversing distance (C-track)         Cable weigth         Material jacket         Shore hardness jacket         Freedom from ingredients (jacket)         Outer-diameter (jacket)         Tolerance outer diameter (sheath)	depending on cable quality         Protect the connectors by suitable measures from mechanical loads, e.g. by the usage of cable ties.         Attention: Observe the permissible bending radii when laying cables, as the IP protection class can be endangered by excessive bending forces.         DIN EN 61076-2-101 (M12), DIN EN 175301-803 (MSUD)         036         3         white (isolation black)         yellow         cURus         1         3 wires twisted         black 1, black 2, green-yellow         10 m @ 25 °C   horizontal         56,1 g/m         PUR         90 ± 5 Shore A         lead-free, cadmium-free, CFC-free, halogen-free, silicone-free         5,9 mm         ± 5 %
Additional condition temperature range         Important installation notes         Note on strain relief         Note on bending radius         Conformity         Product standard         Installation   Cable         Cable identification         Cable Type         Printing color of wire insulation         Jacket Color         Type of Certificate         Amount stranding         Stranding         wire arrangement         Traversing distance (C-track)         Cable weigth         Material jacket         Shore hardness jacket         Freedom from ingredients (jacket)         Outer-diameter (jacket)	depending on cable quality         Protect the connectors by suitable measures from mechanical loads, e.g. by the usage of cable ties.         Attention: Observe the permissible bending radii when laying cables, as the IP protection class can be endangered by excessive bending forces.         DIN EN 61076-2-101 (M12), DIN EN 175301-803 (MSUD)         036         3         white (isolation black)         yellow         cURus         1         3 wires twisted         black 1, black 2, green-yellow         10 m @ 25 °C   horizontal         56,1 g/m         PUR         90 ± 5 Shore A         lead-free, cadmium-free, CFC-free, halogen-free, silicone-free         5,9 mm

The information in this Product-PDF has been compiled with the utmost care. Liability for the correctness completeness and topicality of the information is restricted to gross negligence. Version: 2024-05-05



Outer diameter insulation	1,85 mm
Outer diameter tolerance core insulation	± 5 %
Shore hardness wire insulation	70 ± 5 Shore D
Ingredient freeness wire insulation	lead-free, cadmium-free, CFC-free, halogen-free, silicone-free
Printing color of wire insulation	white (isolation black)
Amount strands (wire)	42
Diameter of single wires	0,15 mm
Conductor crosssection (wire)	0,75 mm <sup>2</sup>
Material conductor wire	Stranded copper wire, bare
Conductor type (wire)	strand class 6
Nominal voltage AC max.	300 V
Current load capacity (standard)	to DIN VDE 0298-4
Current load capacity min. wire	12 A
Electrical resistance line constant wire	26 Ω/km @ 20 °C
AC withstand voltage (wire - wire)	2,5 kV @ 60 s
Power frequency withstand voltage (wire - jacket)	2,5 kV @ 60 s
Min. operating temperature (static)	-40 °C
Max. operating temperature (fixed)	80 °C / 90 °C @ 10000 h Operation
Operating temperature min. (dynamic)	-25 °C
Operating temperature max. (dynamic)	80 °C / 90 °C @ 10000 h Operation
Flame resistance	UL 1581 § 1100 FT2   UL 1581 § 1090   IEC 60332-2-2
chemical resistance	Good, application-related testing
Gasoline resistance	Good, application-related testing
Oil resistance	Good, application-related testing   DIN EN 60811-404
Bending radius (fixed)	5 x Outer diameter
Bending radius (dynamic)	10 x Outer diameter
Travel speed (C-track)	10 Mio. @ 25 °C
No. of torsion cycles	2 Mio.
Torsion stress	± 180 °/m
Torsion speed	35 cycles/min

The information in this Product-PDF has been compiled with the utmost care. Liability for the correctness completeness and topicality of the information is restricted to gross negligence. Version: 2024-05-05