

M12 male 90° A-cod. / MSUD valve plug BI-11mm

PVC 3x0.75 gy 4m

MSUD

Form BI (11 mm) - M12, male 90° 24 V AC $\pm 20\%$ / DC $\pm 25\%$

LED and suppression

Further cable lengths on request.

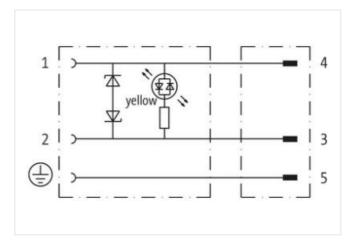
Plastic housings with good resistance against chemicals and oils.

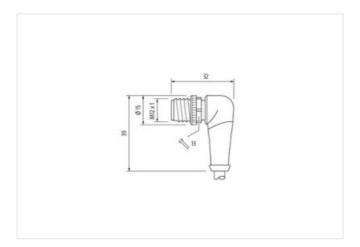
The resistance to aggressive media should be individually tested for your application. Further details on request.

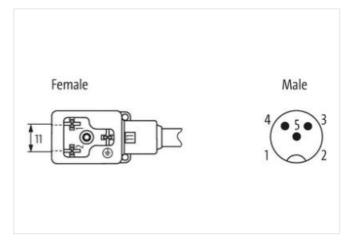
Link to Product

Illustration



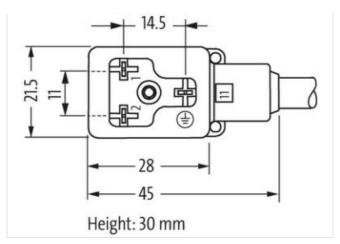








stay connected



Product may differ from Image



	4 m
Side 1	
Tightening torque	0,4 Nm
Family construction form	MSUD BI
Thread	M3
No. of poles	3
Degree of protection (EN IEC 60529)	IP67
Side 2	
Tightening torque	0,6 Nm
Family construction form	M12
Thread	M12 x 1
suitable for corrugated tube (internal \emptyset)	10 mm
Coding	A
No. of poles	3
Width across flats	SW13
Degree of protection (EN IEC 60529)	IP67
Commercial data	
ECLASS-6.0	27279218
ECLASS-6.1	27279218
ECLASS-7.0	27279218
ECLASS-7.0 ECLASS-8.0	27279218 27279218
ECLASS-8.0	27279218
ECLASS-8.0 ECLASS-9.0 ECLASS-10.1 ECLASS-11.1	27279218 27060312 27060312 27060312
ECLASS-8.0 ECLASS-9.0 ECLASS-10.1 ECLASS-11.1 ECLASS-12.0	27279218 27060312 27060312
ECLASS-8.0 ECLASS-9.0 ECLASS-10.1 ECLASS-11.1	27279218 27060312 27060312 27060312
ECLASS-8.0 ECLASS-9.0 ECLASS-10.1 ECLASS-11.1 ECLASS-12.0	27279218 27060312 27060312 27060312
ECLASS-8.0 ECLASS-9.0 ECLASS-10.1 ECLASS-11.1 ECLASS-12.0 ETIM-5.0 customs tariff number GTIN	27279218 27060312 27060312 27060312 27060312 EC001855
ECLASS-8.0 ECLASS-9.0 ECLASS-10.1 ECLASS-11.1 ECLASS-12.0 ETIM-5.0 customs tariff number	27279218 27060312 27060312 27060312 27060312 EC001855 85444290
ECLASS-8.0 ECLASS-9.0 ECLASS-10.1 ECLASS-11.1 ECLASS-12.0 ETIM-5.0 customs tariff number GTIN	27279218 27060312 27060312 27060312 27060312 EC001855 85444290 4048879496773
ECLASS-8.0 ECLASS-9.0 ECLASS-10.1 ECLASS-11.1 ECLASS-12.0 ETIM-5.0 customs tariff number GTIN Packaging unit	27279218 27060312 27060312 27060312 27060312 EC001855 85444290 4048879496773



stay connected

Operating voltage AC	24 V
	40.01/
Operating voltage AC min.	19,2 V
Operating voltage AC max.	28,8 V
Operating voltage DC	24 V
Operating voltage DC min.	18 V
Operating voltage DC max.	30 V
Cut-off peak voltage max.	55 V
Current operating per contact max.	4 A
Current consumption max.	12 mA
Diagnostics	
Status indication LED	yellow
Device protection Electrical	
Additional condition protection degree	inserted, screwed
Pollution Degree	3
Rated surge voltage	0,8 kV
Mechanical data Material data	
Color housing	black
Material housing	Plastic
	i idatio
Mechanical data Mounting data	
Mounting method	inserted, screwed
Environmental characteristics Climatic	
Operating temperature min.	-25 °C
Operating temperature max.	85 °C
Additional condition temperature range	depending on cable quality
Important installation notes	
Note on strain relief	Protect the connectors by suitable measures from mechanical loads, e.g. by the usage of cable ties.
Note on bending radius	Attention: Observe the permissible bending radii when laying cables, as the IP protection class can be endangered by excessive bending forces.
Conformity	
Product standard	DIN EN 61076-2-101 (M12); DIN EN 175301-803 (Ventilstecker)
Product standard Installation Cable	DIN EN 61076-2-101 (M12); DIN EN 175301-803 (Ventilstecker)
Installation Cable	
	DIN EN 61076-2-101 (M12); DIN EN 175301-803 (Ventilstecker) black 1, black 2, green-yellow 216
Installation Cable wire arrangement	black 1, black 2, green-yellow
Installation Cable wire arrangement Cable identification	black 1, black 2, green-yellow 216
Installation Cable wire arrangement Cable identification Cable Type	black 1, black 2, green-yellow 216 1
Installation Cable wire arrangement Cable identification Cable Type Printing color of wire insulation	black 1, black 2, green-yellow 216 1 white (isolation black)
Installation Cable wire arrangement Cable identification Cable Type Printing color of wire insulation Jacket Color	black 1, black 2, green-yellow 216 1 white (isolation black) gray
Installation Cable wire arrangement Cable identification Cable Type Printing color of wire insulation Jacket Color Amount stranding	black 1, black 2, green-yellow 216 1 white (isolation black) gray 1
Installation Cable wire arrangement Cable identification Cable Type Printing color of wire insulation Jacket Color Amount stranding Stranding	black 1, black 2, green-yellow 216 1 white (isolation black) gray 1 3 wires twisted
Installation Cable wire arrangement Cable identification Cable Type Printing color of wire insulation Jacket Color Amount stranding Stranding wire arrangement	black 1, black 2, green-yellow 216 1 white (isolation black) gray 1 3 wires twisted black 1, black 2, green-yellow
Installation Cable wire arrangement Cable identification Cable Type Printing color of wire insulation Jacket Color Amount stranding Stranding wire arrangement Cable weigth	black 1, black 2, green-yellow 216 1 white (isolation black) gray 1 3 wires twisted black 1, black 2, green-yellow 63,8 g/m
Installation Cable wire arrangement Cable identification Cable Type Printing color of wire insulation Jacket Color Amount stranding Stranding wire arrangement Cable weigth Material jacket	black 1, black 2, green-yellow 216 1 white (isolation black) gray 1 3 wires twisted black 1, black 2, green-yellow 63,8 g/m PVC
Installation Cable wire arrangement Cable identification Cable Type Printing color of wire insulation Jacket Color Amount stranding Stranding wire arrangement Cable weigth Material jacket Shore hardness jacket	black 1, black 2, green-yellow 216 1 white (isolation black) gray 1 3 wires twisted black 1, black 2, green-yellow 63,8 g/m PVC 80 ± 5 Shore A
Installation Cable wire arrangement Cable identification Cable Type Printing color of wire insulation Jacket Color Amount stranding Stranding wire arrangement Cable weigth Material jacket Shore hardness jacket Freedom from ingredients (jacket)	black 1, black 2, green-yellow 216 1 white (isolation black) gray 1 3 wires twisted black 1, black 2, green-yellow 63,8 g/m PVC 80 ± 5 Shore A lead-free, cadmium-free, CFC-free, silicone-free
wire arrangement Cable identification Cable Type Printing color of wire insulation Jacket Color Amount stranding Stranding wire arrangement Cable weigth Material jacket Shore hardness jacket Freedom from ingredients (jacket) Outer-diameter (jacket)	black 1, black 2, green-yellow 216 1 white (isolation black) gray 1 3 wires twisted black 1, black 2, green-yellow 63,8 g/m PVC 80 ± 5 Shore A lead-free, cadmium-free, CFC-free, silicone-free 5,9 mm
Installation Cable wire arrangement Cable identification Cable Type Printing color of wire insulation Jacket Color Amount stranding Stranding wire arrangement Cable weigth Material jacket Shore hardness jacket Freedom from ingredients (jacket) Outer-diameter (jacket) Tolerance outer diameter (sheath)	black 1, black 2, green-yellow 216 1 white (isolation black) gray 1 3 wires twisted black 1, black 2, green-yellow 63,8 g/m PVC 80 ± 5 Shore A lead-free, cadmium-free, CFC-free, silicone-free 5,9 mm ± 5 %
wire arrangement Cable identification Cable Type Printing color of wire insulation Jacket Color Amount stranding Stranding wire arrangement Cable weigth Material jacket Shore hardness jacket Freedom from ingredients (jacket) Outer-diameter (jacket) Tolerance outer diameter (sheath) Material wire insulation	black 1, black 2, green-yellow 216 1 white (isolation black) gray 1 3 wires twisted black 1, black 2, green-yellow 63,8 g/m PVC 80 ± 5 Shore A lead-free, cadmium-free, CFC-free, silicone-free 5,9 mm ± 5 % PVC
Installation Cable wire arrangement Cable identification Cable Type Printing color of wire insulation Jacket Color Amount stranding Stranding wire arrangement Cable weigth Material jacket Shore hardness jacket Freedom from ingredients (jacket) Outer-diameter (jacket) Tolerance outer diameter (sheath) Material wire insulation Amount wires	black 1, black 2, green-yellow 216 1 white (isolation black) gray 1 3 wires twisted black 1, black 2, green-yellow 63,8 g/m PVC 80 ± 5 Shore A lead-free, cadmium-free, CFC-free, silicone-free 5,9 mm ± 5 % PVC 3
Installation Cable wire arrangement Cable identification Cable Type Printing color of wire insulation Jacket Color Amount stranding Stranding wire arrangement Cable weigth Material jacket Shore hardness jacket Freedom from ingredients (jacket) Outer-diameter (jacket) Tolerance outer diameter (sheath) Material wire insulation Amount wires Outer diameter insulation	black 1, black 2, green-yellow 216 1 white (isolation black) gray 1 3 wires twisted black 1, black 2, green-yellow 63,8 g/m PVC 80 ± 5 Shore A lead-free, cadmium-free, CFC-free, silicone-free 5,9 mm ± 5 % PVC 3 1,8 mm



Ingredient freeness wire insulation	lead-free, cadmium-free, CFC-free, silicone-free
Printing color of wire insulation	white (isolation black)
Amount strands (wire)	24
Diameter of single wires	0,2 mm
Conductor crosssection (wire)	0,75 mm²
Material conductor wire	Stranded copper wire, bare
Conductor type (wire)	Strand class 5
Max. rated voltage (conductor - conductor)	500 V
Max. rated voltage (conductor - ground)	300 V
Current load capacity (standard)	to DIN VDE 0298-4
Current load capacity min. wire	12 A
Electrical resistance line constant wire	26 Ω/km @ 20 °C
AC withstand voltage (wire - wire)	3 kV @ 60 s
Power frequency withstand voltage (wire - jacket)	3 kV @ 60 s
Min. operating temperature (static)	-30 °C
Max. operating temperature (fixed)	70 °C
Operating temperature min. (dynamic)	-5 °C
Operating temperature max. (dynamic)	70 °C
Flame resistance	UL 1581 § 1090 IEC 60332-2-2 UL 1581 § 1100 FT2
chemical resistance	Good, application-related testing
Gasoline resistance	Good, application-related testing
Oil resistance	Good, application-related testing DIN EN 60811-404
Bending radius (fixed)	5 x Outer diameter
Bending radius (dynamic)	10 x Outer diameter