

## M12 male 0° A-cod. / MSUD valve plug BI-11mm

PUR 3x0.75 ye UL/CSA+robot+drag ch. 0.6m

**MSUD** 

Form BI (11 mm) - M12, male straight 24 V AC  $\pm 20\%$  / DC  $\pm 25\%$ 

LED and suppression

Further cable lengths on request.

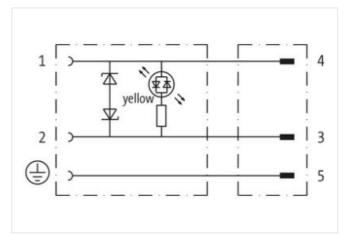
Plastic housings with good resistance against chemicals and oils.

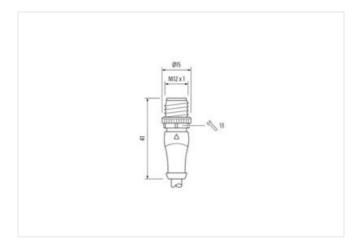
The resistance to aggressive media should be individually tested for your application. Further details on request.

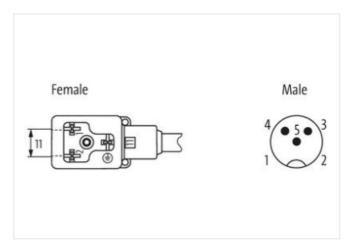
## **Link to Product**

## Illustration











stay connected



Product may differ from Image



Cable length	0,6 m
Side 1	
Tightening torque	0,4 Nm
Family construction form	MSUD
Thread	M3
No. of poles	3
Degree of protection (EN IEC 60529)	IP67
Side 2	
Tightening torque	0,6 Nm
Family construction form	M12
Thread	M12 x 1
suitable for corrugated tube (internal $\emptyset$ )	10 mm
Coding	A
No. of poles	3
Width across flats	SW13
Degree of protection (EN IEC 60529)	IP67
= 15.11 1. p. 0.0000. (==0 000E0)	11 07
Commercial data	
	27279218
Commercial data	
Commercial data ECLASS-6.0	27279218
Commercial data ECLASS-6.0 ECLASS-6.1	27279218 27279218
Commercial data  ECLASS-6.0  ECLASS-6.1  ECLASS-7.0	27279218 27279218 27279218
Commercial data  ECLASS-6.0  ECLASS-6.1  ECLASS-7.0  ECLASS-8.0	27279218 27279218 27279218 27279218
Commercial data  ECLASS-6.0  ECLASS-6.1  ECLASS-7.0  ECLASS-8.0  ECLASS-9.0	27279218 27279218 27279218 27279218 27279218
Commercial data  ECLASS-6.0  ECLASS-6.1  ECLASS-7.0  ECLASS-8.0  ECLASS-9.0  ECLASS-10.1	27279218 27279218 27279218 27279218 27279218 27060312
Commercial data  ECLASS-6.0  ECLASS-6.1  ECLASS-7.0  ECLASS-8.0  ECLASS-9.0  ECLASS-10.1  ECLASS-11.1	27279218 27279218 27279218 27279218 27260312 27060312 27060312
Commercial data  ECLASS-6.0  ECLASS-6.1  ECLASS-7.0  ECLASS-8.0  ECLASS-9.0  ECLASS-10.1  ECLASS-11.1  ECLASS-12.0	27279218 27279218 27279218 27279218 27260312 27060312 27060312 27060312
Commercial data  ECLASS-6.0  ECLASS-6.1  ECLASS-7.0  ECLASS-8.0  ECLASS-9.0  ECLASS-10.1  ECLASS-11.1  ECLASS-12.0  ETIM-5.0  customs tariff number  GTIN	27279218 27279218 27279218 27279218 27060312 27060312 27060312 27060312 27060312 EC001855
Commercial data  ECLASS-6.0  ECLASS-6.1  ECLASS-7.0  ECLASS-8.0  ECLASS-9.0  ECLASS-10.1  ECLASS-11.1  ECLASS-12.0  ETIM-5.0  customs tariff number	27279218 27279218 27279218 27279218 27060312 27060312 27060312 27060312 EC001855 85444290
Commercial data  ECLASS-6.0  ECLASS-6.1  ECLASS-7.0  ECLASS-8.0  ECLASS-9.0  ECLASS-10.1  ECLASS-11.1  ECLASS-12.0  ETIM-5.0  customs tariff number  GTIN	27279218 27279218 27279218 27279218 27060312 27060312 27060312 27060312 EC001855 85444290 4048879416740
Commercial data  ECLASS-6.0  ECLASS-6.1  ECLASS-7.0  ECLASS-8.0  ECLASS-9.0  ECLASS-10.1  ECLASS-11.1  ECLASS-12.0  ETIM-5.0  customs tariff number  GTIN  Packaging unit	27279218 27279218 27279218 27279218 27060312 27060312 27060312 27060312 EC001855 85444290 4048879416740



stay connected

Operating voltage AC	24 V
Operating voltage AC min.	19,2 V
Operating voltage AC max.	28,8 V
Operating voltage DC	24 V
Operating voltage DC min.	18 V
Operating voltage DC max.	30 V
Cut-off peak voltage max.	55 V
Current operating per contact max.	4 A
Diagnostics	
Status indication LED	yellow
Device protection   Electrical	
Additional condition protection degree	inserted, screwed
Pollution Degree	3
Rated surge voltage	0,8 kV
Mechanical data   Material data	
·	blad
Color housing	black
Material housing	Plastic
Mechanical data   Mounting data	
Mounting method	inserted, screwed
Environmental characteristics   Climatic	
Operating temperature min.	-25 °C
Operating temperature max.	85 °C
Additional condition temperature range	depending on cable quality
Important installation notes	
Note on strain relief	Protect the connectors by suitable measures from mechanical loads, e.g. by the usage of cable ties.
Note on bending radius	Attention: Observe the permissible bending radii when laying cables, as the IP protection class can be endangered by excessive bending forces.
Conformity	
Product standard	DIN EN 61076-2-101 (M12); DIN EN 175301-803 (Ventilstecker)
Installation   Cable	
Cable identification	056
Cable Type	5
Printing color of wire insulation	white (isolation black)
Jacket Color	yellow
Type of Certificate	cURus
Amount stranding	1
Stranding	3 wires twisted
wire arrangement	black 1, black 2, green-yellow
Traversing distance (C-track)	5 m @ 25 °C   horizontal
Cable weigth	48,4 g/m
Material jacket	PUR
Shore hardness jacket	58 ± 3 Shore D
Freedom from ingredients (jacket)	lead-free, cadmium-free, CFC-free, halogen-free, silicone-free
Outer-diameter (jacket)	5,2 mm
Tolerance outer diameter (sheath)	±5%
Material wire insulation	PP
Amount wires	3
Amount wires Outer diameter insulation	3 1.7 mm
Outer diameter insulation	1,7 mm
Outer diameter insulation  Outer diameter tolerance core insulation	1,7 mm ± 5 %
Outer diameter insulation	1,7 mm



Printing color of wire insulation	white (isolation black)
Amount strands (wire)	42
Diameter of single wires	0,15 mm
Conductor crosssection (wire)	0,75 mm²
Material conductor wire	Stranded copper wire, bare
Conductor type (wire)	strand class 6
Nominal voltage AC max.	300 V
Current load capacity (standard)	to DIN VDE 0298-4
Current load capacity min. wire	12 A
Electrical resistance line constant wire	26 Ω/km @ 20 °C
AC withstand voltage (wire - wire)	2,5 kV @ 60 s
Power frequency withstand voltage (wire - jacket)	2,5 kV @ 60 s
Min. operating temperature (static)	-40 °C
Max. operating temperature (fixed)	80 °C / 90 °C @ 10000 h Operation
Operating temperature min. (dynamic)	-25 °C
Operating temperature max. (dynamic)	80 °C / 90 °C @ 10000 h Operation
Flame resistance	UL 1581 § 1100 FT2   IEC 60332-2-2   UL 1581 § 1090
chemical resistance	Good, application-related testing
Gasoline resistance	Good, application-related testing
Oil resistance	Good, application-related testing   DIN EN 60811-404
Bending radius (fixed)	5 x Outer diameter
Bending radius (dynamic)	10 x Outer diameter
Travel speed (C-track)	10 Mio. @ 25 °C
No. of torsion cycles	1 Mio.
Torsion stress	± 360 °/m
Torsion speed	35 cycles/min