

## M12 male 90° A-cod. / MSUD valve plug A-18mm

PUR 5x0.34 bk UL/CSA+robot+drag ch. 2m

MSUD Form A (18 mm) – M12, male 90° 24 V DC ±25% LED (red/green) for pressure switches Further cable lengths on request.

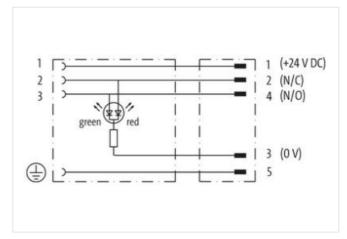
Plastic housings with good resistance against chemicals and oils.

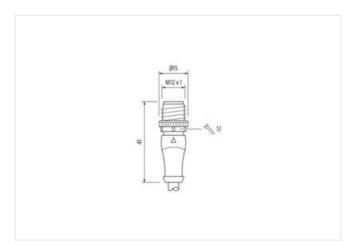
The resistance to aggressive media should be individually tested for your application. Further details on request.

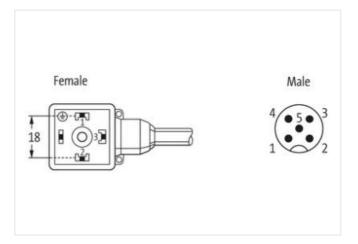
## **Link to Product**

## Illustration



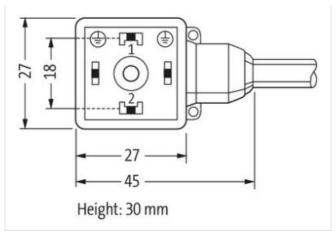








stay connected



Product may differ from Image



Side 1	
0.00	
Tightening torque	0,4 Nm
Family construction form	MSUD
Thread	M3
suitable for corrugated tube (internal Ø)	10 mm
No. of poles	4
Degree of protection (EN IEC 60529)	IP67
Side 2	
Tightening torque	0,6 Nm
Family construction form	M12
Thread	M12 x 1
suitable for corrugated tube (internal Ø)	10 mm
Coding	A
No. of poles	5
Width across flats	SW13
Degree of protection (EN IEC 60529)	IP67
Commercial data	
ECLASS-6.0	27279218
ECLASS-7.0	27279218
ECLASS-8.0	27279218
ECLASS-9.0	27060311
ECLASS-10.1	27060312
ECLASS-11.1	27060312
ECLASS-12.0	27060312
ETIM-5.0	EC001855
customs tariff number	85444290
GTIN	4048879609609
Packaging unit	1
Electrical data   Supply	
Operating voltage DC	24 V
Operating voltage DC min.	18 V



Operating voltage DC max. 30 V Current operating per contact max. 4 A 12 mA Current consumption max. **Diagnostics** Status indication LED green, red Device protection | Electrical Additional condition protection degree inserted, screwed Pollution Degree 3 Rated surge voltage 0,8 kV Material group (IEC 60664-1) Mechanical data | Material data Color housing black Material housing Plastic Mechanical data | Mounting data Mounting method inserted, screwed Environmental characteristics | Climatic -25 °C Operating temperature min. Operating temperature max. 85 °C Additional condition temperature range depending on cable quality Important installation notes Note on strain relief Protect the connectors by suitable measures from mechanical loads, e.g. by the usage of cable ties. Attention: Observe the permissible bending radii when laying cables, as the IP protection class can be Note on bending radius endangered by excessive bending forces. Conformity Product standard DIN EN 61076-2-101 (M12); DIN EN 175301-803 (Ventilstecker) Installation | Cable Cable identification 655 Cable Type 5 Jacket Color black Type of Certificate cURus Amount stranding 1 Stranding 5 wires around Core filler twisted Filler yes wire arrangement brown, black, blue, white, green-yellow Cable weigth 41,8 g/m Material jacket PUR Shore hardness jacket 58 ± 3 Shore D Freedom from ingredients (jacket) lead-free, cadmium-free, CFC-free, halogen-free, silicone-free Outer-diameter (jacket) 5 mm Tolerance outer diameter (sheath) ±5% Material wire insulation PP Amount wires 5

lead-free, cadmium-free, CFC-free, halogen-free, silicone-free

The Control of the Co
The information in this Product-PDF has been compiled with the utmost care.
The mid-mater in the Frederic Prince been complied that the dameet date.
Lightlifty for the government of the information is restricted to green marking and Various 2004 OF 04
Liability for the correctness completeness and topicality of the information is restricted to gross negligence. Version: 2024-05-01

Outer diameter insulation

Amount strands (wire)

Diameter of single wires

Material conductor wire

Conductor type (wire)

Shore hardness wire insulation

Conductor crosssection (wire)

Ingredient freeness wire insulation

Outer diameter tolerance core insulation

1,25 mm

74 ± 3 Shore D

Stranded copper wire, bare

±5%

42

0,1 mm

0.34 mm<sup>2</sup>

strand class 6



## stay connected

Traversing distance (C-track)	5 m @ 25 °C   horizontal
Nominal voltage AC max.	300 V
Current load capacity (standard)	to DIN VDE 0298-4
Current load capacity min. wire	4,5 A
Electrical resistance line constant wire	60 Ω/km @ 20 °C
AC withstand voltage (wire - wire)	2,5 kV @ 60 s
Power frequency withstand voltage (wire - jacket)	2,5 kV @ 60 s
Min. operating temperature (static)	-40 °C
Max. operating temperature (fixed)	80 °C / 90 °C @ 10000 h Operation
Operating temperature min. (dynamic)	-25 °C
Operating temperature max. (dynamic)	80 °C / 90 °C @ 10000 h Operation
UV resistance	DIN EN ISO 4892-2 A
Flame resistance	IEC 60332-2-2   UL 1581 § 1100 FT2   UL 1581 § 1090
chemical resistance	Good, application-related testing
Gasoline resistance	Good, application-related testing
Oil resistance	Good, application-related testing   DIN EN 60811-404
Bending radius (fixed)	5 x Outer diameter
Bending radius (dynamic)	10 x Outer diameter
No. of bending cycles (C-track)	10 Mio. @ 25 °C
No. of torsion cycles	1 Mio.
Torsion speed	35 cycles/min
Torsion stress	± 360 °/m