

## M12 male 0° A-cod. / MSUD valve plug A-18mm

PUR 3x0.75 bk UL/CSA 4.5m

Form A (18 mm) - M12, male straight 24 V AC ±20% / DC ±25% LED and suppression Bridged PE A-coded

Further cable lengths on request.

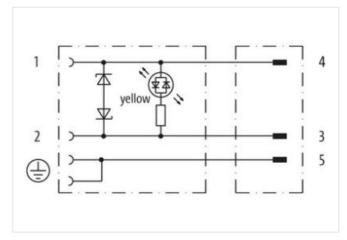
Plastic housings with good resistance against chemicals and oils.

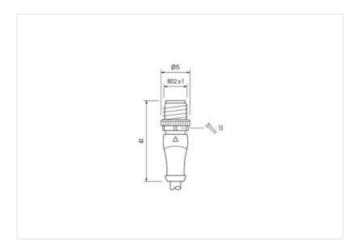
The resistance to aggressive media should be individually tested for your application. Further details on request.

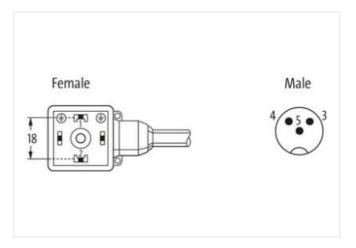
## **Link to Product**

## Illustration



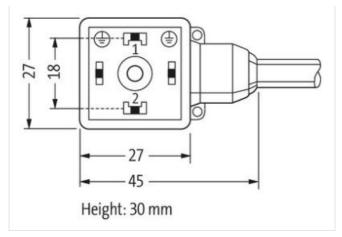








stay connected



Product may differ from Image









Cable length	4,5 m
Side 1	
Tightening torque	0,4 Nm
Family construction form	M12
Thread	M3
suitable for corrugated tube (internal Ø)	10 mm
Material	PUR
Width across flats	SW13
Degree of protection (EN IEC 60529)	IP67
Side 2	
Tightening torque	0,6 Nm
Thread	M12 x 1
Material	PBT
Degree of protection (EN IEC 60529)	IP67
Commercial data	
ECLASS-6.0	27279218
ECLASS-7.0	27279218
ECLASS-8.0	27279218
ECLASS-9.0	27060311
ECLASS-10.1	27060312
ECLASS-11.1	27060312
ECLASS-12.0	27060312
ETIM-5.0	EC001855
customs tariff number	85444290
GTIN	4048879337205
Packaging unit	1
Electrical data	
Capacity CX	20 ms
Electrical data   Supply	
Operating voltage AC	24 V
Operating voltage AC min.	19,2 V
Operating voltage AC max.	28,8 V

The information in this Product-PDF has been compiled with the utmost care. Liability for the correctness completeness and topicality of the information is restricted to gross negligence. Version: 2024-05-17



stay connected

Operating voltage DC	24 V
Operating voltage DC min.	18 V
Operating voltage DC max.	30 V
Cut-off peak voltage max.	55 V
Current operating per contact max.	4 A
Current consumption max.	15 mA
<u> </u>	
Diagnostics	
Status indication LED	yellow
Device protection   Electrical	
Additional condition protection degree	inserted, screwed
Pollution Degree	3
Rated surge voltage	0,8 kV
Material group (IEC 60664-1)	I
Mechanical data   Material data	
Coating locking	Nickeled
Color housing	black
Material gasket	PUR
Material housing	Plastic
Locking material	Zinc die-casting
	Zino die-casting
Mechanical data   Mounting data	
Mounting method	inserted, screwed
Environmental characteristics   Climatic	
Operating temperature min.	-25 °C
Operating temperature max.	85 °C
Additional condition temperature range	depending on cable quality
Important installation notes	
Note on strain relief	Protect the connectors by suitable measures from mechanical loads, e.g. by the usage of cable ties.
Note on bending radius	<b>Attention:</b> Observe the permissible bending radii when laying cables, as the IP protection class can be endangered by excessive bending forces.
Installation   Cable	
Cable identification	626
Cable Type	2
Printing color of wire insulation	white (isolation black)
Jacket Color	( ,
	black
Type of Certificate	
Type of Certificate  Amount stranding	black cURus 1
Amount stranding	cURus 1
Amount stranding Stranding	cURus
Amount stranding Stranding wire arrangement	cURus  1 3 wires twisted black 1, black 2, green-yellow
Amount stranding Stranding wire arrangement Cable weigth	cURus 1 3 wires twisted
Amount stranding Stranding wire arrangement Cable weigth Material jacket	cURus  1 3 wires twisted black 1, black 2, green-yellow 55,33 g/m
Amount stranding Stranding wire arrangement Cable weigth Material jacket Shore hardness jacket	cURus  1 3 wires twisted black 1, black 2, green-yellow 55,33 g/m PUR 85 ± 5 Shore A
Amount stranding Stranding wire arrangement Cable weigth Material jacket	cURus  1 3 wires twisted black 1, black 2, green-yellow 55,33 g/m PUR
Amount stranding Stranding wire arrangement Cable weigth Material jacket Shore hardness jacket Freedom from ingredients (jacket)	cURus  1 3 wires twisted black 1, black 2, green-yellow  55,33 g/m  PUR  85 ± 5 Shore A  lead-free, cadmium-free, CFC-free, silicone-free
Amount stranding  Stranding wire arrangement Cable weigth  Material jacket Shore hardness jacket Freedom from ingredients (jacket) Outer-diameter (jacket)	cURus  1 3 wires twisted black 1, black 2, green-yellow 55,33 g/m PUR 85 ± 5 Shore A lead-free, cadmium-free, CFC-free, silicone-free 5,9 mm
Amount stranding  Stranding wire arrangement  Cable weigth  Material jacket  Shore hardness jacket  Freedom from ingredients (jacket)  Outer-diameter (jacket)  Tolerance outer diameter (sheath)	cURus  1 3 wires twisted  black 1, black 2, green-yellow  55,33 g/m  PUR  85 ± 5 Shore A  lead-free, cadmium-free, CFC-free, silicone-free  5,9 mm  ± 5 %
Amount stranding Stranding wire arrangement Cable weigth Material jacket Shore hardness jacket Freedom from ingredients (jacket) Outer-diameter (jacket) Tolerance outer diameter (sheath) Material inner jacket	cURus  1 3 wires twisted  black 1, black 2, green-yellow  55,33 g/m  PUR  85 ± 5 Shore A  lead-free, cadmium-free, CFC-free, silicone-free  5,9 mm  ± 5 %  PVC
Amount stranding Stranding wire arrangement Cable weigth Material jacket Shore hardness jacket Freedom from ingredients (jacket) Outer-diameter (jacket) Tolerance outer diameter (sheath) Material inner jacket Material wire insulation	cURus  1 3 wires twisted  black 1, black 2, green-yellow  55,33 g/m  PUR  85 ± 5 Shore A  lead-free, cadmium-free, CFC-free, silicone-free  5,9 mm  ± 5 %  PVC  PVC
Amount stranding  Stranding wire arrangement Cable weigth Material jacket Shore hardness jacket Freedom from ingredients (jacket) Outer-diameter (jacket) Tolerance outer diameter (sheath) Material inner jacket Material wire insulation Amount wires	cURus  1 3 wires twisted  black 1, black 2, green-yellow  55,33 g/m  PUR  85 ± 5 Shore A  lead-free, cadmium-free, CFC-free, silicone-free  5,9 mm  ± 5 %  PVC  PVC  PVC  3
Amount stranding Stranding wire arrangement Cable weigth Material jacket Shore hardness jacket Freedom from ingredients (jacket) Outer-diameter (jacket) Tolerance outer diameter (sheath) Material inner jacket Material wire insulation Amount wires Outer diameter insulation	cURus  1 3 wires twisted  black 1, black 2, green-yellow  55,33 g/m  PUR  85 ± 5 Shore A  lead-free, cadmium-free, CFC-free, silicone-free  5,9 mm  ± 5 %  PVC  PVC  PVC  3  1,8 mm  ± 5 %
Amount stranding Stranding wire arrangement Cable weigth Material jacket Shore hardness jacket Freedom from ingredients (jacket) Outer-diameter (jacket) Tolerance outer diameter (sheath) Material inner jacket Material wire insulation Amount wires Outer diameter insulation Outer diameter tolerance core insulation Shore hardness wire insulation	cURus  1 3 wires twisted  black 1, black 2, green-yellow  55,33 g/m  PUR  85 ± 5 Shore A  lead-free, cadmium-free, CFC-free, silicone-free  5,9 mm  ± 5 %  PVC  PVC  3 1,8 mm  ± 5 %  43 ± 5 Shore D
Amount stranding Stranding wire arrangement Cable weigth Material jacket Shore hardness jacket Freedom from ingredients (jacket) Outer-diameter (jacket) Tolerance outer diameter (sheath) Material inner jacket Material wire insulation Amount wires Outer diameter insulation Outer diameter tolerance core insulation	cURus  1 3 wires twisted  black 1, black 2, green-yellow  55,33 g/m  PUR  85 ± 5 Shore A  lead-free, cadmium-free, CFC-free, silicone-free  5,9 mm  ± 5 %  PVC  PVC  PVC  3  1,8 mm  ± 5 %



Amount strands (wire)	42
Diameter of single wires	0,15 mm
Conductor crosssection (wire)	0,75 mm²
Material conductor wire	Stranded copper wire, bare
Conductor type (wire)	strand class 6
Traversing distance (C-track)	5 m @ 25 °C   horizontal
Nominal voltage AC max.	300 V
Current load capacity (standard)	to DIN VDE 0298-4
Current load capacity min. wire	12 A
Electrical resistance line constant wire	26 Ω/km @ 20 °C
AC withstand voltage (wire - wire)	2 kV @ 60 s
Power frequency withstand voltage (wire - jacket)	2 kV @ 60 s
Min. operating temperature (static)	-30 °C
Max. operating temperature (fixed)	80 °C
Operating temperature min. (dynamic)	-5 °C
Operating temperature max. (dynamic)	80 °C
chemical resistance	Good, application-related testing
Gasoline resistance	Good, application-related testing
Oil resistance	DIN EN 60811-404
Bending radius (fixed)	10 x Outer diameter
Bending radius (dynamic)	15 x Outer diameter
Travel speed (C-track)	2 Mio. @ 25 °C