

## Y-Distributor M12 male / M12 female 90° A-cod. LED

PUR 3x0.34 gy UL/CSA+drag ch. 0.3m

Y-connector M12 – M12, 4-pole Male straight – females 90° A-coded bridged LED (yellow/green)

Art-No. 7005 - M12 Lite - (plastic hexagonal screw) on request


Plastic housings with good resistance against chemicals and oils.

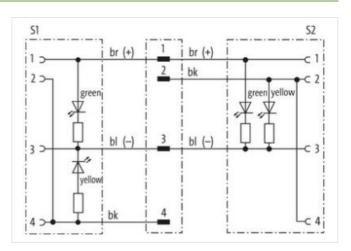
The resistance to aggressive media should be individually tested for your application. Further details on request.

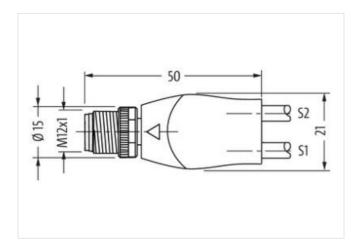
Further cable lengths on request.

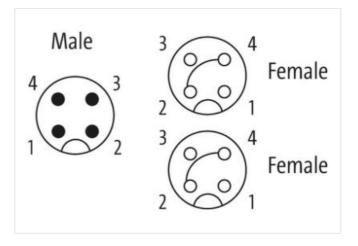
## **Link to Product**

## Illustration



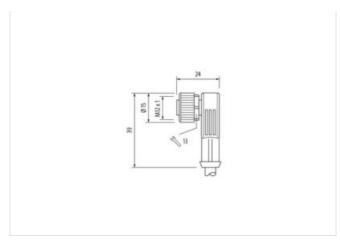








stay connected



Product may differ from Image





| Cable length                              | 0,3 m             |
|---|-------------------|
| Side 1                                    |                   |
| Tightening torque                         | 0,6 Nm            |
| Mounting method                           | inserted, screwed |
| Coating contact                           | gold plated       |
| Family construction form                  | M12               |
| Thread                                    | M12 x 1           |
| suitable for corrugated tube (internal Ø) | 10 mm             |
| Material contact                          | Copper alloy      |
| Material                                  | PUR               |
| No. of poles                              | 4                 |
| Width across flats                        | SW13              |
| Degree of protection (EN IEC 60529)       | IP65, IP66K, IP67 |
| Side 2                                    |                   |
| Tightening torque                         | 0,6 Nm            |
| Mounting method                           | inserted, screwed |
| Coating contact                           | gold plated       |
| Family construction form                  | M12               |
| Thread                                    | M12 x 1           |
| Material contact                          | Copper alloy      |
| Material                                  | PUR               |
| No. of poles                              | 4                 |
| Width across flats                        | SW13              |
| Degree of protection (EN IEC 60529)       | IP65, IP66K, IP67 |
| Side 3                                    |                   |
| Mounting method                           | inserted, screwed |
| Family construction form                  | M12               |
| No. of poles                              | 4                 |
| Commercial data                           |                   |
| ECLASS-6.0                                | 27279218          |
| ECLASS-7.0                                | 27279218          |
| ECLASS-8.0                                | 27279218          |



stay connected

| ECLASS-9.0   | 27060311  |
|--|---|
| ECLASS-10.1  | 27060313  |
| ECLASS-11.1  | 27060313  |
| ECLASS-12.0  | 27060313  |
| ETIM-5.0   | EC001855  |
| customs tariff number  | 85444290  |
| GTIN   | 4048879155007   |
| Packaging unit   | 1   |
| Electrical data   Supply   |   |
| Operating voltage DC   | 24 V  |
| Operating voltage DC min.  | 18 V  |
| Operating voltage DC max.  | 30 V  |
| Operating voltage DC max. (UL-listed)                              | 30 V  |
| Current operating per contact max.                                 | 4 A   |
| Current consumption max.   | 5 mA  |
| ·  | SIIIA   |
| Diagnostics  |   |
| Status indication LED  | green, yellow   |
| Installation   Connection  |   |
| Mounting set   | M12 x 1   |
| Device protection   Electrical                                     |   |
| Additional condition protection degree                             | inserted, screwed   |
| Pollution Degree   | 3   |
| Rated surge voltage  | 0,8 kV  |
| Material group (IEC 60664-1)                                       | I   |
| Mechanical data   Material data                                    |   |
| Coating locking  | Nickeled  |
| Coating of fitting   | nickel plated   |
| Material gasket  | FKM   |
| Locking material   | Zinc die-casting  |
| Material screw connection  | Zinc die-casting  |
| Mechanical data   Mounting data                                    |   |
| Mounting method  | inserted, screwed, Shaking protection   |
| Environmental characteristics   Climatic                           |   |
| Operating temperature min.   | -25 °C  |
|  | 85 °C   |
| Operating temperature max.  Additional condition temperature range | depending on cable quality  |
|  | depending on cable quality  |
| Important installation notes                                       |   |
| Note on strain relief  | Protect the connectors by suitable measures from mechanical loads, e.g. by the usage of cable ties.   |
| Note on bending radius   | <b>Attention:</b> Observe the permissible bending radii when laying cables, as the IP protection class can be endangered by excessive bending forces. |
| Conformity   |   |
| Product standard   | DIN EN 61076-2-101 (M12)  |
| Installation   Cable   |   |
| Cable identification   | 233   |
| Cable Type   | 3   |
| Jacket Color   | gray  |
| Type of Certificate  | cURus   |
| Amount stranding   | 1   |
| Stranding  | 3 wires twisted   |
| wire arrangement   | brown, black, blue  |
| Cable weigth   | 29,7 g/m  |

The information in this Product-PDF has been compiled with the utmost care. Liability for the correctness completeness and topicality of the information is restricted to gross negligence. Version: 2024-05-17



| Material jacket  | PUR   |
|--|---|
| Shore hardness jacket  | 90 ± 5 Shore A  |
| Freedom from ingredients (jacket)  | lead-free, cadmium-free, CFC-free, halogen-free, silicone-free  |
| Outer-diameter (jacket)  | 4,1 mm  |
| Tolerance outer diameter (sheath)  | ±5%   |
| Material wire insulation   | PP  |
| Amount wires   | 3   |
| Outer diameter insulation  | 1,25 mm   |
| Outer diameter tolerance core insulation   | ±5%   |
| Shore hardness wire insulation   | 70 ± 5 Shore D  |
| Ingredient freeness wire insulation  | lead-free, cadmium-free, CFC-free, halogen-free, silicone-free  |
| Amount strands (wire)  | 42  |
| Diameter of single wires   | 0,1 mm  |
| Conductor crosssection (wire)  | 0,34 mm²  |
| Material conductor wire  | Stranded copper wire, bare  |
| Conductor type (wire)  | strand class 6  |
| Traversing distance (C-track)  | 10 m @ 25 °C   horizontal   |
| Nominal voltage AC max.  | 300 V   |
| Current load capacity (standard)   | to DIN VDE 0298-4   |
| Current load capacity min. wire  | 6 A   |
| Electrical resistance line constant wire   | 57 Ω/km @ 20 °C   |
| AC withstand voltage (wire - wire)   | 2,5 kV @ 60 s   |
| Power frequency withstand voltage (wire - jacket)  | 2,5 kV @ 60 s   |
| Min. operating temperature (static)  | 10.00   |
| Manager Construction (Const)   | -40 °C  |
| Max. operating temperature (fixed)   | 80 °C / 90 °C @ 10000 h Operation   |
| Operating temperature (fixed)  Operating temperature min. (dynamic)  |   |
|  | 80 °C / 90 °C @ 10000 h Operation   |
| Operating temperature min. (dynamic)   | 80 °C / 90 °C @ 10000 h Operation<br>-25 °C   |
| Operating temperature min. (dynamic) Operating temperature max. (dynamic)  | 80 °C / 90 °C @ 10000 h Operation -25 °C 80 °C / 90 °C @ 10000 h Operation  |
| Operating temperature min. (dynamic) Operating temperature max. (dynamic) Flame resistance   | 80 °C / 90 °C @ 10000 h Operation  -25 °C  80 °C / 90 °C @ 10000 h Operation  UL 1581 § 1090   IEC 60332-2-2   UL 1581 § 1100 FT2   |
| Operating temperature min. (dynamic) Operating temperature max. (dynamic) Flame resistance chemical resistance   | 80 °C / 90 °C @ 10000 h Operation  -25 °C  80 °C / 90 °C @ 10000 h Operation  UL 1581 § 1090   IEC 60332-2-2   UL 1581 § 1100 FT2  Good, application-related testing  |
| Operating temperature min. (dynamic) Operating temperature max. (dynamic) Flame resistance chemical resistance Gasoline resistance   | 80 °C / 90 °C @ 10000 h Operation  -25 °C  80 °C / 90 °C @ 10000 h Operation  UL 1581 § 1090   IEC 60332-2-2   UL 1581 § 1100 FT2  Good, application-related testing  Good, application-related testing   |
| Operating temperature min. (dynamic) Operating temperature max. (dynamic) Flame resistance chemical resistance Gasoline resistance Oil resistance  | 80 °C / 90 °C @ 10000 h Operation  -25 °C  80 °C / 90 °C @ 10000 h Operation  UL 1581 § 1090   IEC 60332-2-2   UL 1581 § 1100 FT2  Good, application-related testing  Good, application-related testing  Good, application-related testing   DIN EN 60811-404   |
| Operating temperature min. (dynamic) Operating temperature max. (dynamic) Flame resistance chemical resistance Gasoline resistance Oil resistance Bending radius (fixed)   | 80 °C / 90 °C @ 10000 h Operation  -25 °C  80 °C / 90 °C @ 10000 h Operation  UL 1581 § 1090   IEC 60332-2-2   UL 1581 § 1100 FT2  Good, application-related testing  Good, application-related testing  Good, application-related testing   DIN EN 60811-404  5 x Outer diameter                                       |
| Operating temperature min. (dynamic) Operating temperature max. (dynamic) Flame resistance chemical resistance Gasoline resistance Oil resistance Bending radius (fixed) Bending radius (dynamic)                        | 80 °C / 90 °C @ 10000 h Operation  -25 °C  80 °C / 90 °C @ 10000 h Operation  UL 1581 § 1090   IEC 60332-2-2   UL 1581 § 1100 FT2  Good, application-related testing  Good, application-related testing  Good, application-related testing   DIN EN 60811-404  5 x Outer diameter  10 x Outer diameter                  |
| Operating temperature min. (dynamic) Operating temperature max. (dynamic) Flame resistance chemical resistance Gasoline resistance Oil resistance Bending radius (fixed) Bending radius (dynamic) Travel speed (C-track) | 80 °C / 90 °C @ 10000 h Operation  -25 °C  80 °C / 90 °C @ 10000 h Operation  UL 1581 § 1090   IEC 60332-2-2   UL 1581 § 1100 FT2  Good, application-related testing  Good, application-related testing  Good, application-related testing   DIN EN 60811-404  5 x Outer diameter  10 x Outer diameter  10 Mio. @ 25 °C |