

Adaptor M12 male / M12 male A-cod.

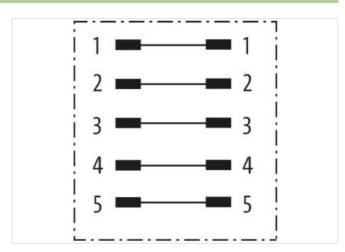
5-pol.

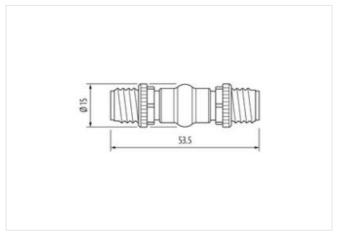
Adapter Male - male M12 - M12, 5-pole A-coded Art-No. 7005 - M12 Lite - (plastic hexagonal screw) on request

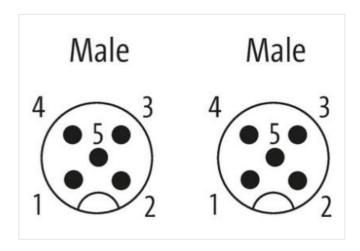
Link to Product

Illustration









Product may differ from Image









inserted, screwed	
M12	
A	
Copper alloy	
PUR	
	M12 A Copper alloy



stay connected

No. of poles	5
Width across flats	SW13
Degree of protection (EN IEC 60529)	IP65, IP66K, IP67
Side 2	
Mounting method	inserted, screwed
Family construction form	M12
Coding	A
Material contact	Copper alloy
Material	PUR
No. of poles	5
Commercial data	
ECLASS-6.0	27279218
ECLASS-7.0	27279218
ECLASS-8.0	27279218
ECLASS-9.0	27060311
ECLASS-10.1	27440102
ECLASS-11.1	27440102
ECLASS-12.0	27440106
ETIM-5.0	EC002062
customs tariff number	85366990
GTIN	4048879688529
Packaging unit	1
Electrical data Supply	
Operating voltage AC max.	125 V
Operating voltage DC max.	125 V
Current operating per contact max.	4 A
Diagnostics	···
Status indication LED	no
Installation Connection	
Tightening torque	0,6 Nm
Mounting set	M12 x 1
Device protection Electrical	
Additional condition protection degree	inserted, screwed
Pollution Degree	3
Rated surge voltage	1,5 kV
Material group (IEC 60664-1)	1
Mechanical data Material data	
Coating contact	gold plated
Coating locking	Nickeled
Locking material	Zinc die-casting
Mechanical data Mounting data	
	incorted paramed Challing protection
Mounting method	inserted, screwed, Shaking protection
Environmental characteristics Climatic	c .
Operating temperature min.	-25 °C
Operating temperature max.	85 °C
Important installation notes	
Note on strain relief	Protect the connectors by suitable measures from mechanical loads, e.g. by the usage of cable ties.
Note on bending radius	Attention: Observe the permissible bending radii when laying cables, as the IP protection class can be endangered by excessive bending forces.
Conformity	



Product standard

DIN EN 61076-2-101 (M12)