

SVS VALVE PLUG FORM A 18MM FIELD-WIREABLE

24...230V LED M16x1.5

Form A (18 mm) for pressure switch 24...230 V AC/DC LED red (2) green (3)

metric

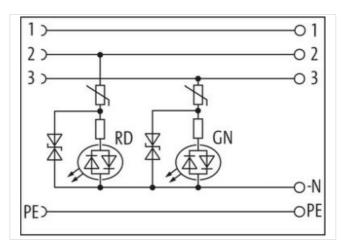
Plastic housings with good resistance against chemicals and oils.

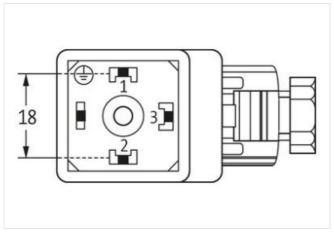
The resistance to aggressive media should be individually tested for your application. Further details on request.

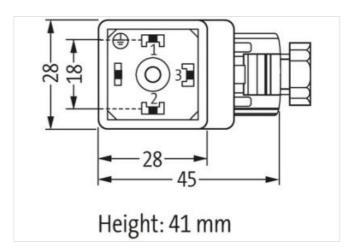
Link to Product

Illustration









Product may differ from Image









Side	S	i	d	е	1
------	---	---	---	---	---

Mounting method inserted, screwed

Degree of protection (EN IEC 60529) IP65

Commercial data

ECLASS-6.0 27279221

The information in this Product-PDF has been compiled with the utmost care.

Liability for the correctness completeness and topicality of the information is restricted to gross negligence. Version: 2024-05-03



ECLASS-7.0	27440104			
ECLASS-8.0	27440104			
ECLASS-9.0	27440102			
ECLASS-10.1	27440105			
ECLASS-11.1	27440105			
ECLASS-12.0	27440105			
ETIM-5.0	EC002062			
customs tariff number	85366990			
GTIN	4048879187503			
Packaging unit	1			
Electrical data Supply				
Operating voltage AC min.	24 V			
Operating voltage AC max.	230 V			
Operating voltage DC min.	24 V			
Operating voltage DC max.	230 V			
Current operating per contact max.	4 A			
Diagnostics				
Status indication LED	green, red			
Installation				
Connection cross section max.	1,5 mm²			
Installation Connection				
Tightening torque	0,4 Nm			
Mounting set	M16 x 1.5			
Installation Pin assignment				
No. of poles	3 + PE			
Device protection Electrical				
Additional condition protection degree	inserted, screwed			
Pollution Degree	2			
Rated surge voltage	4 kV			
Material group (IEC 60664-1)	III			
Mechanical data Mounting data				
fastening screw	M3			
Clamping range min.	5 mm			
Clamping range max.	10 mm			
Environmental characteristics Climatic				
Operating temperature min.	-20 °C			
Operating temperature max.	60 °C			
Important installation notes				
Note on strain relief	Protect the connectors by suitable measures from mechanical loads, e.g. by the usage of cable ties.			
Note on bending radius	Attention: Observe the permissible bending radii when laying cables, as the IP protection class can be endangered by excessive bending forces.			