

## M12 male 90° Y-cod. with cable shielded

PUR AWG20/26 shielded bk UL/CSA+drag ch. 1.5m

**Ethernet CAT5** Male 90° M12, 8-pole Y-coded shielded

Further cable lengths on request.

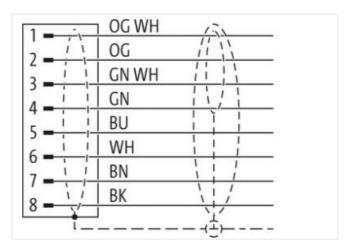
Plastic housings with good resistance against chemicals and oils.

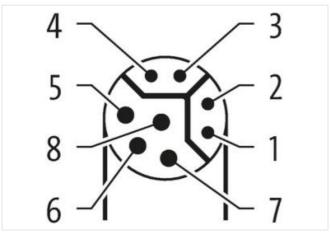
The resistance to aggressive media should be individually tested for your application. Further details on request.

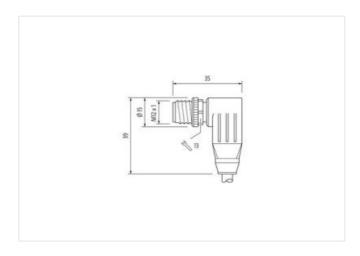
## **Link to Product**

## Illustration









Product may differ from Image



Cable length

1,5 m

Side 1



stay connected

| Tightening torque                        | 0,6 Nm   |
|--|--|
| Mounting method                          | inserted, screwed                                |
| Family construction form                 | M12  |
| Thread                                   | M12 x 1  |
| Coding                                   | Υ  |
| Material                                 | PUR  |
| Width across flats                       | SW13   |
| Degree of protection (EN IEC 60529)      | IP65, IP67                                       |
| Commercial data                          |  |
| ECLASS-6.0                               | 27279218   |
| ECLASS-6.1                               | 27060307   |
| ECLASS-7.0                               | 27060307   |
| ECLASS-8.0                               | 27060307   |
| ECLASS-9.0                               | 27060307   |
| ECLASS-10.1                              | 27060307   |
| ECLASS-11.1                              | 27060307   |
| ECLASS-12.0                              | 27060307   |
| ETIM-5.0                                 | EC001855   |
| customs tariff number                    | 85444290   |
| GTIN                                     | 4048879488204                                    |
| Packaging unit                           | 1  |
| Electrical data   Supply                 |  |
| Operating voltage AC max.                | 50 V   |
| Operating voltage DC max.                | 50 V   |
| Operating voltage DC max. (UL-listed)    | 30 V   |
| Operating current per data contact max.  | 0,5 A  |
| Operating current per power contact max. | 6 A  |
| Industrial communication                 |  |
| Transfer parameters                      | CAT5, Class D (ISO/IEC 11801:2002), (EN 50173-1) |
| Data transmission rate max.              | 100 MBit/s                                       |
| Industrial communication   Ethernet fund | etionality                                       |
| duplex                                   | Full duplex                                      |
| Installation   Connection                |  |
| Mounting set                             | M12 x 1  |
|  | III.E.A.T  |
| Device protection   Electrical           |  |
| Additional condition protection degree   | inserted, screwed                                |
| Pollution Degree                         | 3  |
| Rated surge voltage                      | 0,8 kV   |
| Material group (IEC 60664-1)             | ı  |
| Mechanical data                          |  |
| Contour for corrugated hose              | without  |
| Mechanical data   Material data          |  |
| Coating locking                          | Nickeled   |
| Coating of fitting                       | nickel plated                                    |
| Locking material                         | Zinc die-casting                                 |
| Material screw connection                | Zinc die-casting                                 |
| Mechanical data   Mounting data          |  |
| Mounting method                          | inserted, screwed, Shaking protection            |
| Environmental characteristics   Climatic |  |
| Operating temperature min.               | -25 °C   |
| · · · · · · · · · · · · · · · · · · ·    |  |

The information in this Product-PDF has been compiled with the utmost care. Liability for the correctness completeness and topicality of the information is restricted to gross negligence. Version: 2024-04-20



stay connected

| Operating temperature max.                              | 85 °C   |
|---|---|
| Additional condition temperature range                  | depending on cable quality  |
| Installation   Cable                                    |   |
| Cable identification                                    | 805   |
| Jacket Color  | black   |
| Type of Certificate                                     | cURus   |
| Amount stranding  |   |
| Stranding Stranding                                     | 1 4 wires around 1 Filler twisted                                     |
|   | 4 wires around 1 Filler (wisted                                       |
| Amount stranding (type 2)  Stranding (type 2)           |   |
|   | 4 wires around Stranding combination with Filler twisted              |
| Cable shielding (type)                                  | copper braid, tinned<br>85 %  |
| Cable shielding (coverage)                              | copper braid, tinned  |
| Pair shielding (type)                                   | Fleece, Foil  |
| Banding   | · · · · · · · · · · · · · · · · · · ·                                 |
| Filler  | yes   |
| wire arrangement  | black, brown, white, blue, (orange-white, green, orange, green-white) |
| No. of bending cycles (C-track)                         | 5 Mio.  |
| Cable weight  | 107,8 g/m   |
| Material jacket   | PUR   |
| Shore hardness jacket                                   | 90 ± 5 Shore A  |
| Freedom from ingredients (jacket)                       | lead-free, cadmium-free, CFC-free, halogen-free, silicone-free        |
| Outer-diameter (jacket)                                 | 8,1 mm  |
| Tolerance outer diameter (sheath)                       | ±5%   |
| Material wire insulation                                | PP  |
| Amount wires  | 4   |
| Outer diameter insulation                               | 1,5 mm  |
| Outer diameter tolerance core insulation                | ± 5 %   |
| Shore hardness wire insulation                          | 55 ± 5 Shore D  |
| Ingredient freeness wire insulation                     | lead-free, cadmium-free, CFC-free, halogen-free, silicone-free        |
| Amount strands (wire)                                   | 19  |
| Diameter of single wires                                | 20 AWG  |
| Conductor crosssection (wire)                           | 20 AWG  |
| Material conductor wire                                 | Stranded copper wire, bare  |
| Material wire insulation (Data)                         | PP  |
| Outer diameter wire insulation (Data)                   | 1,1 mm  |
| Tolerance outer diameter wire insulation (data)         |   |
| Shore hardness wire insulation (Data)                   | 55 ± 5 Shore D  |
| Ingredient freeness wire insulation (Data)              | lead-free, cadmium-free, CFC-free, halogen-free, silicone-free        |
| Amount wires (Data)                                     | 4   |
| Amount strands wire (Data)                              | 19  |
| Diameter of single wires (Data)                         | 26 AWG  |
| Conductor crosssection wire (Data)                      | 26 AWG  |
| Material conductor wire (Data)                          | Stranded copper wire, bare  |
| Traversing distance (C-track)                           | 5 m   |
| Current load capacity (standard)                        | to DIN VDE 0298-4   |
| Current load capacity min. wire                         | 5,9 A   |
| Current load capacity min. Wire (Data)                  | 2 A   |
| Characteristic impedance                                | 100 Ω ± 15 % @ 1 MHz  |
| Electrical resistance line constant wire                | 35 Ω/km   |
| Electrical resistance coating wire (Data)               | 140 Ω/km  |
| Nominal voltage power AC max.                           | 60 V  |
| Electrical capacity line constant (wire - wire) (power) | 52000 pF/km   |
| AC withstand voltage power (wire - shield)              | 1 kV @ 60 s   |



| Power frequency withstand voltage power (wire - jacket) | 1 kV @ 60 s  |
|---|--|
| AC withstand voltage power (wire - wire)                | 1 kV @ 60 s  |
| Min. operating temperature (static)                     | -50 °C   |
| Max. operating temperature (fixed)                      | 80 °C / 90 °C @ 10000 h Operation                    |
| Operating temperature min. (dynamic)                    | -40 °C   |
| Operating temperature max. (dynamic)                    | 80 °C / 90 °C @ 10000 h Operation                    |
| Flame resistance  | UL 1581 § 1090   UL 1581 § 1100 FT2   IEC 60332-2-2  |
| chemical resistance                                     | Good, application-related testing                    |
| Gasoline resistance                                     | Good, application-related testing                    |
| Oil resistance  | DIN EN 60811-404   Good, application-related testing |
| Bending radius (installation)                           | x Outer diameter                                     |
| Bending radius (fixed)                                  | 5 x Outer diameter                                   |
| Bending radius (dynamic)                                | 10 x Outer diameter                                  |
| No. of torsion cycles                                   | 2 Mio.   |
| Torsion speed   | 35 cycles/min  |
| Torsion stress  | ± 30 °/m   |