

## M12 female 0° B-cod. with cable shielded

PUR AWG24+22 shielded vt UL/CSA+drag ch. 1.85m

Female straight M12, 4-pole

B-coded

shielded

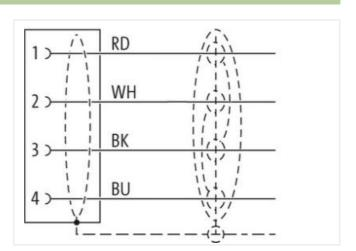
Plastic housings with good resistance against chemicals and oils.

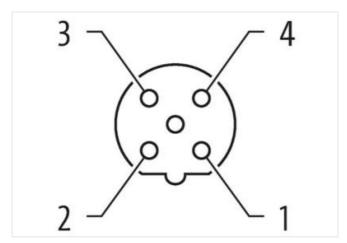
The resistance to aggressive media should be individually tested for your application. Further details on request. Further cable lengths on request.

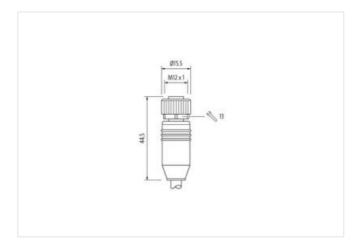
## **Link to Product**

## Illustration









Product may differ from Image













Cable length

1,85 m

Side 1

Tightening torque

0,6 Nm

The information in this Product-PDF has been compiled with the utmost care.

Liability for the correctness completeness and topicality of the information is restricted to gross negligence. Version: 2024-05-17



stay connected

M12 x 1 B PUR 4 SW13 IP67 27061801 27060307 27060307
B PUR 4 SW13 IP67 S7061801 S7060307 S7060307
PUR 4 SW13 IP67 27061801 27060307 27060307
4 SW13 IP67 27061801 27060307 27060307
SW13 IP67 27061801 27060307 27060307 27060307
P67  27061801  27060307  27060307  27060307
27061801 27060307 27060307 27060307
27060307 27060307 27060307
27060307 27060307 27060307
27060307 27060307 27060307
27060307 27060307
27060307
27060307
27060307
27060307
27060307
EC001855
85444290
4048879650755
1
60 V
60 V
30 V
30 V
4 A
TA
M12 x 1
MIZXI
inserted, screwed
3
1,5 kV
without
Nickeled
nickel plated
Zinc die-casting
Zinc die-casting
inserted, screwed, Shaking protection
-25 °C
85 °C
depending on cable quality
Protect the connectors by suitable measures from mechanical loads, e.g. by the usage of cable ties.
Attention: Observe the permissible bending radii when laying cables, as the IP protection class can be



stay connected

Conformity	
Product standard	DIN EN 61076-2-101 (M12)
Installation   Cable	
Cable identification	803
Jacket Color	violet
	cURus
Type of Certificate  Amount stranding	1
Stranding	2 wires twisted
Amount stranding (type 2)	
Stranding (type 2)	2 Stranded joints twisted
Cable shielding (type)	copper braid, tinned
Cable shielding (coverage)	65 %
Banding	Foil
Drain wire (cross-section)	22 AWG
wire arrangement	(white, blue), (black, red)
Cable weigth	63,12 g/m
Material jacket	PUR
Shore hardness jacket	90 ± 5 Shore A
Freedom from ingredients (jacket)	lead-free, cadmium-free, CFC-free, halogen-free, silicone-free
Outer-diameter (jacket)	6,9 mm
Tolerance outer diameter (sheath)	±5%
Material wire insulation	PE
Amount wires	2
Outer diameter insulation	2,1 mm
Outer diameter tolerance core insulation	±5%
Shore hardness wire insulation	64 ± 5 Shore D
Ingredient freeness wire insulation	lead-free, CFC-free, halogen-free
Amount strands (wire)	19
Diameter of single wires	24 AWG
Conductor crosssection (wire)	24 AWG
Drain wire (cross-section)	22 AWG
Material conductor wire	copper stranded wire, tinned
Electrical function wire	Data
Material wire insulation (Data)	Data
Material wire insulation (Data)	PE
Outer diameter wire insulation (Data)	
	PE
Outer diameter wire insulation (Data)	PE 1,5 mm
Outer diameter wire insulation (Data)  Tolerance outer diameter wire insulation (data)	PE 1,5 mm ± 53 %
Outer diameter wire insulation (Data)  Tolerance outer diameter wire insulation (data)  Ingredient freeness wire insulation (Data)	PE 1,5 mm ± 53 % lead-free, CFC-free, halogen-free
Outer diameter wire insulation (Data) Tolerance outer diameter wire insulation (data) Ingredient freeness wire insulation (Data) Amount wires (Data)	PE 1,5 mm ± 53 % lead-free, CFC-free, halogen-free 2
Outer diameter wire insulation (Data) Tolerance outer diameter wire insulation (data) Ingredient freeness wire insulation (Data) Amount wires (Data) Amount strands wire (Data)	PE  1,5 mm  ± 53 %  lead-free, CFC-free, halogen-free  2  19
Outer diameter wire insulation (Data)  Tolerance outer diameter wire insulation (data) Ingredient freeness wire insulation (Data)  Amount wires (Data)  Amount strands wire (Data)  Diameter of single wires (Data)	PE  1,5 mm  ± 53 %  lead-free, CFC-free, halogen-free  2  19  22 AWG
Outer diameter wire insulation (Data) Tolerance outer diameter wire insulation (data) Ingredient freeness wire insulation (Data) Amount wires (Data) Amount strands wire (Data) Diameter of single wires (Data) Conductor crosssection wire (Data)	PE  1,5 mm  ± 53 %  lead-free, CFC-free, halogen-free  2  19  22 AWG  22 AWG
Outer diameter wire insulation (Data) Tolerance outer diameter wire insulation (data) Ingredient freeness wire insulation (Data) Amount wires (Data) Amount strands wire (Data) Diameter of single wires (Data) Conductor crosssection wire (Data) Material conductor wire (Data) Electrical function wire (data)	PE  1,5 mm  ± 53 %  lead-free, CFC-free, halogen-free  2  19  22 AWG  22 AWG  copper stranded wire, tinned
Outer diameter wire insulation (Data) Tolerance outer diameter wire insulation (data) Ingredient freeness wire insulation (Data) Amount wires (Data) Amount strands wire (Data) Diameter of single wires (Data) Conductor crosssection wire (Data) Material conductor wire (Data)	PE  1,5 mm  ± 53 %  lead-free, CFC-free, halogen-free  2  19  22 AWG  22 AWG  copper stranded wire, tinned  Power
Outer diameter wire insulation (Data) Tolerance outer diameter wire insulation (data) Ingredient freeness wire insulation (Data) Amount wires (Data) Amount strands wire (Data) Diameter of single wires (Data) Conductor crosssection wire (Data) Material conductor wire (Data) Electrical function wire (data) Traversing distance (C-track) Nominal voltage AC max.	PE  1,5 mm  ± 53 %  lead-free, CFC-free, halogen-free  2  19  22 AWG  22 AWG  copper stranded wire, tinned  Power  5 m
Outer diameter wire insulation (Data) Tolerance outer diameter wire insulation (data) Ingredient freeness wire insulation (Data) Amount wires (Data) Amount strands wire (Data) Diameter of single wires (Data) Conductor crosssection wire (Data) Material conductor wire (Data) Electrical function wire (data) Traversing distance (C-track) Nominal voltage AC max. Current load capacity (standard)	PE  1,5 mm  ± 53 %  lead-free, CFC-free, halogen-free  2  19  22 AWG  22 AWG  copper stranded wire, tinned  Power  5 m  300 V
Outer diameter wire insulation (Data) Tolerance outer diameter wire insulation (data) Ingredient freeness wire insulation (Data) Amount wires (Data) Amount strands wire (Data) Diameter of single wires (Data) Conductor crosssection wire (Data) Material conductor wire (Data) Electrical function wire (data) Traversing distance (C-track) Nominal voltage AC max. Current load capacity (standard) Current load capacity min. wire	PE  1,5 mm  ± 53 %  lead-free, CFC-free, halogen-free  2  19  22 AWG  22 AWG  20 AWG  7 Copper stranded wire, tinned  Power  5 m  300 V  to DIN VDE 0298-4
Outer diameter wire insulation (Data) Tolerance outer diameter wire insulation (data) Ingredient freeness wire insulation (Data) Amount wires (Data) Amount strands wire (Data) Diameter of single wires (Data) Conductor crosssection wire (Data) Material conductor wire (Data) Electrical function wire (data) Traversing distance (C-track) Nominal voltage AC max. Current load capacity (standard)	PE  1,5 mm  ± 53 %  lead-free, CFC-free, halogen-free  2  19  22 AWG  22 AWG  copper stranded wire, tinned  Power  5 m  300 V  to DIN VDE 0298-4  4,5 A  6 A
Outer diameter wire insulation (Data) Tolerance outer diameter wire insulation (data) Ingredient freeness wire insulation (Data) Amount wires (Data) Amount strands wire (Data) Diameter of single wires (Data) Conductor crosssection wire (Data) Material conductor wire (Data) Electrical function wire (data) Traversing distance (C-track) Nominal voltage AC max. Current load capacity (standard) Current load capacity min. wire Current load capacity min. Wire (Data) Electrical function wire	PE  1,5 mm  ± 53 %  lead-free, CFC-free, halogen-free  2  19  22 AWG  22 AWG  copper stranded wire, tinned  Power  5 m  300 V  to DIN VDE 0298-4  4,5 A  6 A  Data
Outer diameter wire insulation (Data) Tolerance outer diameter wire insulation (data) Ingredient freeness wire insulation (Data) Amount wires (Data) Amount strands wire (Data) Diameter of single wires (Data) Conductor crosssection wire (Data) Material conductor wire (Data) Electrical function wire (data) Traversing distance (C-track) Nominal voltage AC max. Current load capacity (standard) Current load capacity min. wire Current load capacity min. Wire (Data) Electrical function wire Electrical function wire (data)	PE  1,5 mm  ± 53 %  lead-free, CFC-free, halogen-free  2  19  22 AWG  22 AWG  copper stranded wire, tinned  Power  5 m  300 V  to DIN VDE 0298-4  4,5 A  6 A  Data  Power
Outer diameter wire insulation (Data) Tolerance outer diameter wire insulation (data) Ingredient freeness wire insulation (Data) Amount wires (Data) Amount strands wire (Data) Diameter of single wires (Data) Conductor crosssection wire (Data) Material conductor wire (Data) Electrical function wire (data) Traversing distance (C-track) Nominal voltage AC max. Current load capacity (standard) Current load capacity min. wire Current load capacity min. Wire (Data) Electrical function wire Electrical function wire (data) Characteristic impedance	PE  1,5 mm  ± 53 % lead-free, CFC-free, halogen-free  2  19  22 AWG  22 AWG  copper stranded wire, tinned  Power  5 m  300 V  to DIN VDE 0298-4  4,5 A  6 A  Data  Power  120 Ω± 10 % @ 1 MHz
Outer diameter wire insulation (Data) Tolerance outer diameter wire insulation (data) Ingredient freeness wire insulation (Data) Amount wires (Data) Amount strands wire (Data) Diameter of single wires (Data) Conductor crosssection wire (Data) Material conductor wire (Data) Electrical function wire (data) Traversing distance (C-track) Nominal voltage AC max. Current load capacity (standard) Current load capacity min. wire Current load capacity min. Wire (Data) Electrical function wire Electrical function wire (data)	PE  1,5 mm  ± 53 %  lead-free, CFC-free, halogen-free  2  19  22 AWG  22 AWG  copper stranded wire, tinned  Power  5 m  300 V  to DIN VDE 0298-4  4,5 A  6 A  Data  Power



AC withstand voltage (wire - wire)	2 kV @ 60 s
Electric capacitance	40000 pF/km
AC withstand voltage (wire - shield)	2 kV @ 60 s
Min. operating temperature (static)	-40 °C
Max. operating temperature (fixed)	80 °C
Operating temperature min. (dynamic)	-30 °C
Operating temperature max. (dynamic)	70 °C
Flame resistance	UL 1581 § 1100 FT2   IEC 60332-2-2   UL 1581 § 1090
chemical resistance	Good, application-related testing
Gasoline resistance	Good, application-related testing
Oil resistance	DIN EN 60811-404   Good, application-related testing
Bending radius (installation)	x Outer diameter
Bending radius (fixed)	6 x Outer diameter
Bending radius (dynamic)	10 x Outer diameter
Travel speed (C-track)	1 Mio.
No. of torsion cycles	2 Mio.
Torsion stress	± 30 °/m
Torsion speed	35 cycles/min