

M12 female recept. A-cod. shielded rear

PVC 5x0.34 shielded bk UL/CSA 15m


Flange female M12, 5-pole shielded Rear mounting

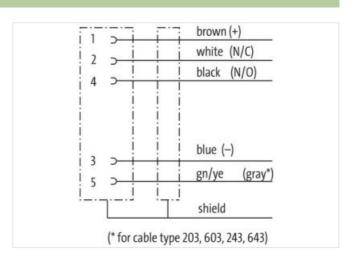
Further cable lengths on request.

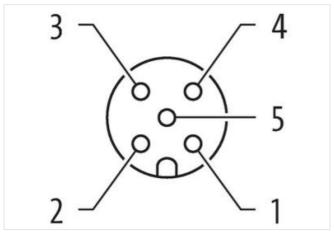
The resistance to aggressive media should be individually tested for your application. Further details on request.

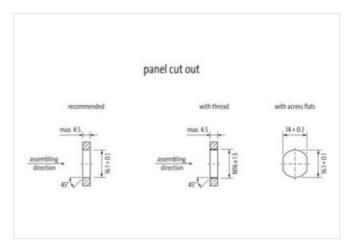
Link to Product

Illustration









Product may differ from Image











Cable length

15 m

Side 1

Tightening torque

0,6 Nm



stay connected

Mounting method	inserted, screwed
Coating contact	gold plated
Family construction form	M12
Thread	M12 x 1
Coding	A
Material contact	Copper alloy
Material	Brass
No. of poles	5
Degree of protection (EN IEC 60529)	IP67
Side 2	
Stripping length (jacket)	20 mm
Coating contact	gold plated
Commercial data	
ECLASS-6.0	27279220
ECLASS-6.1 ECLASS-7.0	27279220 27440103
ECLASS-7.0 ECLASS-8.0	
ECLASS-8.0 ECLASS-9.0	27440103
ECLASS-9.0 ECLASS-10.1	27440103
ECLASS-10.1 ECLASS-11.1	27440103 27440103
ECLASS-11.1 ECLASS-12.0	
ETIM-5.0	27440103
	EC001855
customs tariff number GTIN	85444290 4048879912440
Packaging unit	1
Electrical data Supply	
Operating voltage AC max.	60 V
Operating voltage DC max.	60 V
Current operating per contact max.	4 A
Diagnostics	
Status indication LED	no
Installation Connection	
Stripping length (jacket)	20 mm
Mounting set	M16 x 1.5
Width across flats	SW19
Device protection Electrical	
Protection NEMA	3, 4, 6P
Additional condition protection degree	inserted, screwed
Pollution Degree	3
Rated surge voltage	1,5 kV
Material group (IEC 60664-1)	
Mechanical data Material data	
Coating locking	nickel plated
Coating of fitting	nickel plated
Material gasket	FKM
Locking material	Brass
Material screw connection	Brass
Mechanical data Mounting data	
Mounting method	Schraubgewinde
Looking techniques	Schraubgewinde
Environmental characteristics Climati	
Litvironinientai characteristics Climati	

The information in this Product-PDF has been compiled with the utmost care. Liability for the correctness completeness and topicality of the information is restricted to gross negligence. Version: 2024-05-14



stay connected

Operating temperature max. Additional condition temperature range depending on cable quality Important installation notes Note on strain relief Protect the connectors by suitable measures from mechanical loads, e.g. by the usage of Attention: Observe the permissible bending radii when laying cables, as the IP protection endangered by excessive bending forces. Approvals UL 50E yes	
Important installation notes Note on strain relief Protect the connectors by suitable measures from mechanical loads, e.g. by the usage of Note on bending radius Attention: Observe the permissible bending radii when laying cables, as the IP protection endangered by excessive bending forces. Approvals	
Note on strain relief Protect the connectors by suitable measures from mechanical loads, e.g. by the usage of the connector	
Attention: Observe the permissible bending radii when laying cables, as the IP protection endangered by excessive bending forces. Approvals	
endangered by excessive bending forces. Approvals	f cable ties.
	n class can be
UL 50E yes	
·	
Installation Cable	
Cable identification 602	
Cable Type 1	
Jacket Color black	
Type of Certificate cURus	
Amount stranding 1	
Stranding 5 wires around Core filler twisted	
Cable shielding (type) copper braid, tinned	
Cable shielding (coverage) 80 %	
Banding Fleece, Foil	
Filler yes	
vire arrangement brown, black, blue, white, green-yellow	
Cable weigth 68,2 g/m	
Material jacket PVC	
Chore hardness jacket 85 ± 5 Shore A	
Freedom from ingredients (jacket) lead-free, cadmium-free, CFC-free, silicone-free	
Duter-diameter (jacket) 5,6 mm	
Folerance outer diameter (sheath) ± 5 %	
Material wire insulation PVC	
Amount wires 5	
Outer diameter insulation 1,25 mm	
Shore hardness wire insulation 45 ± 5 Shore D Material properties wire insulation good machinability	
<u> </u>	
Amount strands (wire) 19 Diameter of single wires 0,15 mm	
Diameter of single wires 0,15 mm Conductor crosssection (wire) 0,34 mm ²	
Conductor type (wire) Strand class 5	
Nominal voltage AC max. 300 V	
Current load capacity (standard) to DIN VDE 0298-4 Current load capacity min. wire 4,5 A	
Current load capacity min. wire 4,5 A Electrical resistance line constant wire 57 Ω/km @ 20 °C	
AC withstand voltage (wire - wire) 2 kV @ 60 s	
Power frequency withstand voltage (wire - 2 kV @ 60 s	
C withstand voltage (wire - shield) 2 kV @ 60 s	
Min. operating temperature (static) -30 °C	
Max. operating temperature (fixed) 80 °C	
Operating temperature min. (dynamic) -5 °C	
Operating temperature max. (dynamic) 80 °C	
JV resistance DIN EN ISO 4892-2 A	
Flame resistance IEC 60332-2-2 UL 1581 § 1090 UL 1581 § 1100 FT2	
chemical resistance Good, application-related testing	

The information in this Product-PDF has been compiled with the utmost care. Liability for the correctness completeness and topicality of the information is restricted to gross negligence. Version: 2024-05-14



Gasoline resistance	Good, application-related testing
Oil resistance	DIN EN 60811-404 Good, application-related testing
Bending radius (fixed)	10 x Outer diameter