

stay connected

M12 female 90° A-cod. screw terminal

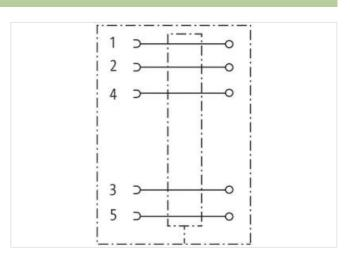
5-pol., max. 0,75mm², 4 - 6mm, shielded

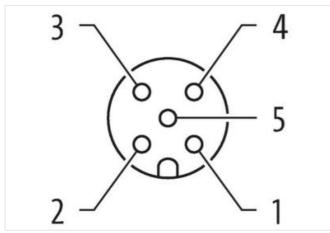
Female 90° M12, 5-pole shielded Screw terminals Sealing range (cable Ø): 4...6 mm

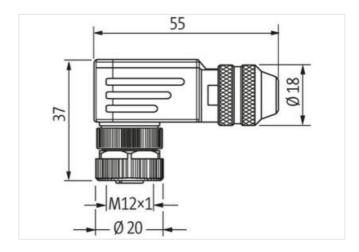
Link to Product

Illustration









Product may differ from Image

Side 1			
Family construction form	M12		
Degree of protection (EN IEC 60529)	IP67		
Commercial data			
ECLASS-6.0	27279221		
ECLASS-7.0	27440104		
ECLASS-8.0	27440104		
ECLASS-9.0	27440102		
ECLASS-10.1	27440102		
ECLASS-11.1	27440102		

The information in this Product-PDF has been compiled with the utmost care. Liability for the correctness completeness and topicality of the information is restricted to gross negligence. Version: 2024-05-17



ECLASS-12.0	27440116		
ETIM-5.0	EC002635		
customs tariff number	85366990		
GTIN	4048879198783		
Packaging unit	1		
Electrical data Supply			
Operating voltage AC max.	60 V		
Operating voltage DC max.	60 V		
Current operating per contact max.	4 A		
Installation			
Connection cross section max.	0,75 mm²		
Device protection Electrical			
Additional condition protection degree	inserted, screwed		
Mechanical data Material data			
Coating housing	nickel plated		
Material housing	Brass		
Mechanical data Mounting data			
Clamping range min.	4 mm		
Clamping range max.	6 mm		
Environmental characteristics Climatic			
Operating temperature min.	-40 °C		
Operating temperature max.	85 °C		
Important installation notes			
Note on strain relief	Protect the connectors by suitable measures from mechanical loads, e.g. by the usage of cable ties.		
Note on bending radius	Attention: Observe the permissible bending radii when laying cables, as the IP protection class can be endangered by excessive bending forces.		