

M12 female 0° A-cod. with cable shielded

PUR 5x0.34 shielded bk UL/CSA+drag ch. 20m

M12, 5-pole Female straight shielded

with cable sleeves

Plastic housings with good resistance against chemicals and oils.

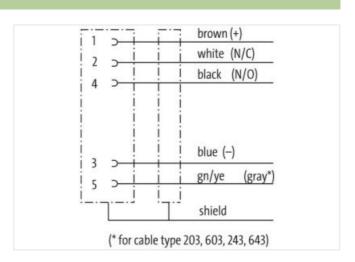
The resistance to aggressive media should be individually tested for your application. Further details on request.

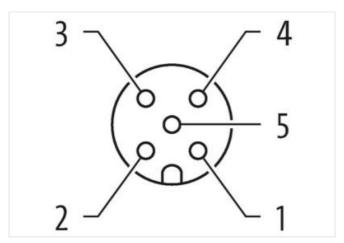
Further cable lengths on request.

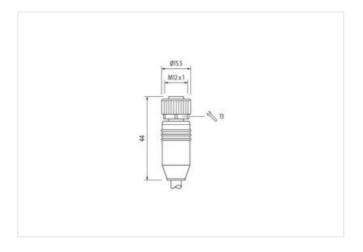
Link to Product

Illustration









Product may differ from Image













Cable length

20 m

Side 1

Tightening torque

0,6 Nm

The information in this Product-PDF has been compiled with the utmost care.

Liability for the correctness completeness and topicality of the information is restricted to gross negligence. Version: 2024-05-18



stay connected

Family construction form M12 Tribused M12 1 Tribused M13 PUR PUR PUR PUR PUR PUR PUR PUR	Mounting method	inserted, screwed
Tread		`
Code of the Code		
Decision		
Meered PUR Wirdin across Teats SW13 Segree of protection (EN IEC 80529) IP55, IP66K, IP67 Side 2 PSEPping lumpth (jacket) Commercial data Commercial data ECLASS 6.0 27278218 ECLASS 7.0 27278218 ECLASS 8.0 27278218 ECLASS 8.0 2706311 ECLASS 9.1 2706311 ECLASS 1.1 2706311 ECLASS 1.2.0 2707821 <t< td=""><td></td><td>-</td></t<>		-
Width across flate SW13 Degree of procesion (EN ICC 60529) IPBS, IPG6K, IPS7 Stripping length (jacker) 20 mm Commercial date ECLASS 6.0 27279218 ECLASS 7.0 27279218 ECLASS 8.0 27290311 ECLASS 9.1 27080311 ECLASS 1.1 27080311 ECLASS 1.2.0 27080311 <td></td> <td></td>		
Degree of protection (EN IEC 60529) IP65, IP66K, IP67 Sible 2 Sible 2 Sible 3 Sible 3 Sible 40 Sible 3 Stripping length (jacker) 20 mm Commercial data Commercial data ECLASS 7.0 27279218 ECLASS 8.0 27900311 ECLASS 1.1 27000311 ECLASS 1.2.0 27000311 ECLASS 1.2.0 27000311 ECLASS 1.2.0 27000311 ETIM 5.0 EC001855 Sustions traff number 8544290 STIN 404867840080 Peackagong unit 1 Electrical data (Supply) Operating voltage AC max. 60 V Operating voltage AC max. 60 V Operating voltage AC dul. sisted) 30 V Operating voltage		
Side 2 Stripping legingh (jacken) 20 mm Commercial data Commercial data ECLASS-0.0 27279218 ECLASS-7.0 27279218 ECLASS-8.0 27279218 ECLASS-9.0 27060311 ECLASS-9.10.1 27060311 ECLASS-10.1 27060311 ECLASS-12.0 27060311 Eccard College		
Stripping langth (lackval) 20 mm		1P65, 1P66K, 1P67
Commercial data ECLASS-8.0 27279218 ECLASS-9.0 27279218 ECLASS-8.0 27050311 ECLASS-10.1 27060311 ECLASS-11.1 27060311 ECLASS-12.0 27060311 ECLASS-12.0 27060311 ECLASS-12.0 27060311 ETIM-5.0 EC001855 sustoms sarff number 85444290 GTIN 404887940800 Packaging unit 1 Electrical data Supply Electrical data Supply Operating voltage AC max. 60 V Operating voltage AC max. 60 V Operating voltage AC (max. 60 V Operating voltage AC (U-lised) 30 V Geride Geride Inserted, socrewed Follution Degree	Side 2	
ECLASS-6.0 27279218 ECLASS-7.0 27279218 ECLASS-8.0 27279218 ECLASS-8.0.1 27000311 ECLASS-10.1 27000311 ECLASS-11.1 27000311 ECLASS-12.0 27000311 ECLASS-13.0 EC01855 sustoms farif number 8544290 OTTN 4048879408080 Packaging unit 1 Electrical datal Suppty Operating voltage AC max. 60 V Operating voltage AC (U-listed) 30 V Operating voltage DC (U-listed) 30 V Operating voltage DC (U-listed) 30 V Operating softing pc contact max. 4 A Installation [Connection Simpling length (isckel) Simpling length (isckel) 20 mm Mounting sot M12 x 1 Gender female Device protection Electrical Additional condition protection degree inserted, screwed Pollution Degree 1,5 kV Material group (IEC 600641) 1 Mechanical data Material data	Stripping length (jacket)	20 mm
ECLASS-7.0 27279218 ECLASS-8.0 27279218 ECLASS-10.1 27060311 ECLASS-11.1 27060311 ECLASS-11.1 27060311 ECLASS-11.1 27060311 ETM-5.0 ECDASS-11.1 27060311 ETM-5.0 ECDASS-11.1 27060311 ETM-5.0 ECDASS-12.0 27060311 ELECTICAL STAIR TUMBER B5444290 GTIN 4048879498080 Packaging unit 1.1 ELECTICAL STAIR SUpply Operating voltage AC max. 60 V Operating voltage AC max. 60 V Operating voltage AC max. 60 V Operating voltage AC (LL-listed) 30 V Current operating per contact max. 4 A Installation Connection Stripping length (jacket) 20 mm Mounting set M12 x 1 Gender female Device protection Electrical Additional condition protection degree inserted. screwed Pollution Degree 3 Ralade supe voltage 1,5 kV Material group (IEC 60964-1) 1 Mochanical data Material data Contour for corrugated hose without Mochanical data Material data Contour for corrugated hose without Machanical data Material data Contour for corrugated hose without Machanical data Material data Contour for corrugated hose without Machanical data Material data Contour for corrugated hose without Machanical data Material data Contour for corrugated hose without Machanical data Mounting data Muchanical material contour in inserted. screwed. Shaking protection Environmental characteristics Climatic Deparating temperature min.	Commercial data	
ECLASS-8.0 27279218 ECLASS-9.0 27060311 ECLASS-1.1 27060311 ECLASS-1.2 27060311 ELECTIM-5 5 EC01855 austoms tariff rumber 85444290 GTITN 4048879408800 Parakaging unit 1 Electrical data Supply Operating voltage DC max. 60 V Operating voltage DC (UL-listed) 30 V Operating voltage Insertical Screwed Inserted, screwed Inserted, screwed Inserted Screwed Insert	ECLASS-6.0	27279218
ECLASS-9.0 27060311 ECLASS-10.1 27060311 ECLASS-11.1 27060311 ECLASS-12.0 27080311 ECLASS-12.0 27080311 ECLASS-12.0 ECO01855 ECLASS-12.0 ECO01855 ECLASS-12.0 ECO01855 ECLASS-12.0 ECCO01855 ECLASS-12.0 ECCO0185 ECLASS-12.0 ECCO01855 ECLASS-12.0 ECCO01855 ECLASS-12.0 ECCO0185 ECLASS-12.0 ECCO01855 ECLASS-12.0 ECCO01855 ECLASS-12.0 ECCO0185 ECLASS-12.0 ECCO01855 ECCASS-12.0 ECCO01855 ECCASS-12.0 EC	ECLASS-7.0	27279218
ECLASS-10.1 27060311 ECLASS-11.2 27060311 ECLASS-12.0 27060311 ETIM-5.0 EC001855 uustoms tariff number 85444290 GTIN 4048879408090 Packaging unit 1 Electrical data Suppty Operating voltage AC max. 60 V Operating voltage AC max. 60 V Operating voltage AC (UL-listed) 30 V Operating voltage AC max. 61 V Operating voltage AC (UL-listed) 30 V Operating voltage AC (UL-listed) 40 V Operating voltage AC (UL-list	ECLASS-8.0	27279218
EGLASS-1.1.1 27060311 EGLASS-12.0 27060311 EGLASS-12.0 27060311 ETIMI-5.0 ECO01855 customs tariff number 85444290 GTIN 4048879409080 Packaging unit 1 Electrical data Suppty Operating voltage AC max. Operating voltage DC max. 60 V Operating voltage DC WL-listed) 30 V Operating voltage DC (UL-listed) 30 V Operating voltage DC (UL-listed) Stripping length (packet) Unitstallation Connection Stripping length (packet) Unitstallation Connection Stripping length (packet) Device protection Electrical Additional condition protection degree Installation protection Electrical Additional condition protection degree Installational condition protection degree Installational condition protection degree Installational condition protection degree Installation	ECLASS-9.0	27060311
ECILAS-12.0 27660311 ETIM-5.0 EC001855 usustoms tarif number 85444290 GTIN 4046879408080 Packaging unit 1 Electrical data Supply Usustoms tarifundos Operating voltage AC max. 60 V Operating voltage DC max. 60 V Operating voltage DC (UL-listed) 30 V Operating per contact max. 4 A Installation Connection Stripping length (acket) Stripping length (acket) 20 mm Mounting set M12 x 1 Gender female Device protection Electrical Additional condition protection degree inserted, screwed Pollution Degree 3	ECLASS-10.1	27060311
ETIM-5.0 EC001855 customs tariff number 85444290 GTIN 4048879408080 Packaging unit 1 Electrical data Supply Voperating voltage AC max. 60 V Operating voltage AC (UL-listed) 30 V Operating voltage DC (UL-listed) 30 V Operating per contact max. 4 A Installation Connection Installation Connection Stripping length (jacket) 20 mm Mounting set M12 x 1 Gender female Device protection Electrical Additional condition protection degree inserted, screwed Pollution Degree 3 Rated surge voltage 1,5 kV Material group (IEC 60664-1) I Mechanical data I Control for corrugated hose without Mechanical data Meterial data I Coating folking Nickeled Coating of fitting nickel plated Locking material Zinc die-casting Meterial screw connection zinc die-casting	ECLASS-11.1	27060311
customs tariff number 85444290 GTIN 4048879408080 Packaging unt 1 Electrical data Supply Operating voltage AC max. 60 V Operating voltage AC (UL-listed) 30 V Operating voltage DC (UL-listed) 30 V Current operating per contact max. 4 A Installation Connection V Stripping length (jacket) 20 mm Mounting set M12 x 1 Gender female Pevice protection Electrical Additional condition prectrical Additional condition prectrical Mechanical data Mechanical data Mechanical data Mechanical data Mechanical data Material data Coating locking Nickeled Coating of fitting nickel plated Locking material Zinc die-casting Mechanical data Mounting data Mechanical data Mounting data Mechanical data Mounting data Mechanical data mounting data Coperating temperature min. -25 °C	ECLASS-12.0	27060311
Packaign unit 1 Electrical data Supply Operating voltage AC max. 60 V Operating voltage AC (UL-listed) 30 V Operating voltage DC (UL-listed) 30 V Installation Connection Stripping length (jacket) 20 mm Mounting set M12 x 1 Gender female Device protection Electrical Additional condition protection degree inserted, screwed Pollution Degree 3 Rated surge voltage 1,5 kV Material group (IEC 60664-1) I Mochanical data Material data Contour for corrugated hose without Mechanical data Material data Coating of fitting nickel plated Locking material Zinc die-casting Material screw connection Zinc die-casting Material screw connection Zinc die-casting Mechanical data Mounting data Mounting data Mounting method inserted, screwed, Shaking protection Environmental characteristics Climatic Operating temperature min. 25 °C Operating temperature max. 46 °C Additional condition temperature range depending on cable quality	ETIM-5.0	EC001855
Packaging unit 1 Electrical data Supply Operating voltage AC max. 60 V Operating voltage AC (IUL-listed) 30 V Operating voltage DC (IUL-listed) 30 V Operating voltage DC (IUL-listed) 30 V Operating voltage PC (IUL-listed) 30 V Operating voltage PC (IUL-listed) 30 V Operating voltage PC (IUL-listed) 30 V Our operating per contact max. 4 A Installation Connection Stripping length (jackel) 20 mm Mounting set M12 x 1 Gender female Device protection Electrical Additional condition protection degree inserted, screwed Pollution Degree 3 Rated surge voltage 1,5 kV Material group (IEC 60684-1) I Mechanical data Contour for corrugated hose without Mechanical data Material data Coating locking Nickeled Coating locking nickel plated Locking material in nickel plated Locking material Zinc die-casting Meterial screw connection Zinc die-casting Mechanical data Mounting data Mechanical	customs tariff number	85444290
Electrical data Supply Operating voltage AC max. 60 V Operating voltage DC max. 60 V Operating voltage DC max. 60 V Operating voltage DC (UL-listed) 30 V Operating voltage DC (UL-listed) 30 V Operating voltage DC (UL-listed) 30 V Current operating per contact max. 4 A Installation Connection Stripping length (jacket) 20 mm Mounting set M12 x 1 Gender female Device protection Electrical Additional condition protection degree inserted, screwed Pollution Degree 3 Rated surge voltage 1,5 kV Material group (IEC 60664-1) 1 Mechanical data Material data Contour for corrugated hose without Mechanical data Material data Coating of fitting nickel plated Locking material 2 inc die-casting Material screw connection 2 incerted, screwed, Shaking protection Mechanical data Mounting data Mounting method inserted, screwed, Shaking protection Environmental characteristics Climatic Deperating temperature mix. 25 °C Operating temperature max. 46 V Mounting condition temperature range depending on cable quality	GTIN	4048879408080
Operating voltage AC max. 60 V Operating voltage DC max. 60 V Operating voltage AC (UL-listed) 30 V Ourrent operating per contact max. 4 A Installation Connection V Stripping length (jacket) 20 mm Mounting set M12 x 1 Gender female Device protection Electrical Additional condition protection degree inserted, screwed Pollution Degree 3 Rated surge voltage 1,5 kV Material group (IEC 60664-1) I Mechanical data Without Control or corrugated hose without Mechanical data Material data Without Coating of litting nickel plated Locking material Zinc die-casting Meterial screw connection Zinc die-casting Meterial screw connection zinc rele-casting Meterial growth of the plated in the plate	Packaging unit	1
Operating voltage DC max. 60 V Operating voltage AC (UL-listed) 30 V Operating voltage DC (UL-listed) 30 V Current operating per contact max. 4 A Installation Connection V Stripping length (jacket) 20 mm Mounting set M12 x 1 Gender female Device protection Electrical Additional condition protection degree inserted, screwed Pollution Degree 3 Rated surge voltage 1,5 kV Material group (IEC 60664-1) 1 Mechanical data Virtual of the control of corrugated hose Contour for corrugated hose without Mechanical data Material data Coating locking nickel plated Coating of fitting nickel plated Locking material Zinc die-casting Meterial screw connection Zinc die-casting Meterial screw connection Zinc die-casting Meterial screw connection Inserted, screwed, Shaking protection Environmental characteristics Climatic <td< td=""><td>Electrical data Supply</td><td></td></td<>	Electrical data Supply	
Operating voltage DC max. 60 V Operating voltage AC (UL-listed) 30 V Operating voltage DC (UL-listed) 30 V Current operating per contact max. 4 A Installation Connection V Stripping length (jacket) 20 mm Mounting set M12 x 1 Gender female Device protection Electrical Additional condition protection degree inserted, screwed Pollution Degree 3 Rated surge voltage 1,5 kV Material group (IEC 60664-1) 1 Mechanical data Virtual of the control of corrugated hose Contour for corrugated hose without Mechanical data Material data Coating locking nickel plated Coating of fitting nickel plated Locking material Zinc die-casting Meterial screw connection Zinc die-casting Meterial screw connection Zinc die-casting Meterial screw connection Inserted, screwed, Shaking protection Environmental characteristics Climatic <td< td=""><td>Operating voltage AC max.</td><td>60 V</td></td<>	Operating voltage AC max.	60 V
Operating voltage AC (UL-listed) 30 V Operating voltage DC (UL-listed) 30 V Current operating per contact max. 4 A Installation Connection Stripping length (jacket) 20 mm Mounting set M12 x 1 Gender lemale Device protection Electrical Additional condition protection degree inserted, screwed Pollution Degree 3 Rated surge voltage 1,5 kV Material group (IEC 60664-1) I Mechanical data Contour for corrugated hose without Mechanical data Material data Coating locking Nickeled Coating of fitting nickel plated Locking material Zinc die-casting Material screw connection Zinc die-casting Methanical data Munting data Mounting method inserted, screwed, Shaking protection Environmental characteristics Climatic Locking temperature min. 25 °C Operating temperature max. 85 °C Additional condition temperature range depending on cable quality		60 V
Operating voltage DC (UL-listed) 30 V Current operating per contact max. 4 A Installation Connection Stripping length (jacket) 20 mm Mounting set M12 x 1 Gender temale Device protection Electrical Additional condition protection degree inserted, screwed Pollution Degree 3 Rated surge voltage 1,5 kV Material group (IEC 60664-1) I Mechanical data Contour for corrugated hose without Mechanical data Material data Coating of fitting nickel plated Locking material Zinc die-casting Material growe connection zinc die-casting Mechanical data Mounting data Mechanical data	Operating voltage AC (UL-listed)	30 V
Current operating per contact max. 4 A Installation Connection Stripping length (jacket) 20 mm Mounting set M12 x 1 Gender female Device protection Electrical Additional condition protection degree inserted, screwed Pollution Degree 3 Rated surge voltage 1,5 kV Meterial group (IEC 60664-1) 1 Mechanical data Contour for corrugated hose without Mechanical data Material data Coating locking Nickeled Coating of fitting nickel plated Locking material Zinc die-casting Material screw connection Zinc die-casting Mechanical data Mounting data Mounting method inserted, screwed, Shaking protection Environmental characteristics Climatic Coperating temperature min. -25 °C Operating temperature max. 85 °C Additional condition temperature range depending on cable quality		30 V
Installation Connection Stripping length (jacket) 20 mm Mounting set M12 x 1 Gender female Device protection Electrical Additional condition protection degree inserted, screwed Pollution Degree 3 Rated surge voltage 1,5 kV Material group (IEC 60664-1) I Contour for corrugated hose without Mechanical data Material data Coating locking inserted in sickel plated Locking material cornection included inserted inserted, screwed, shaking protection Mechanical data Material data Coating locking inserted, screwed, shaking protection Mechanical data Material data Coating locking inserted, screwed, Shaking protection Mechanical data Mounting data Mechanical data Mounting data Mounting method inserted, screwed, Shaking protection Environmental characteristics Climatic Deparating temperature min. 45 °C Operating temperature max. 45 °C Additional condition temperature range depending on cable quality	Current operating per contact max.	4 A
Mounting set M12 x 1 Gender female Device protection Electrical Additional condition protection degree inserted, screwed Pollution Degree 3 Rated surge voltage 1,5 kV Material group (IEC 60664-1) I Mechanical data Contour for corrugated hose without Mechanical data Material data Coating locking Nickeled Coating of fitting nickel plated Locking material Locking material Methanical data Mounting data Mechanical data Mounting data Mechanical data Mounting data Mounting method inserted, screwed, Shaking protection Environmental characteristics Climatic Operating temperature min25 °C Operating temperature max. 85 °C Additional condition temperature range depending on cable quality		
Mounting set M12 x 1 Gender female Device protection Electrical Additional condition protection degree inserted, screwed Pollution Degree 3 Rated surge voltage 1,5 kV Material group (IEC 60664-1) I Mechanical data Contour for corrugated hose without Mechanical data Material data Coating locking Nickeled Coating of fitting nickel plated Locking material Locking material Methanical data Mounting data Mechanical data Mounting data Mechanical data Mounting data Mounting method inserted, screwed, Shaking protection Environmental characteristics Climatic Operating temperature min25 °C Operating temperature max. 85 °C Additional condition temperature range depending on cable quality	Stripping length (jacket)	20 mm
Gender female Device protection Electrical Additional condition protection degree inserted, screwed Pollution Degree 3 Rated surge voltage 1,5 kV Material group (IEC 60664-1) I Mechanical data Contour for corrugated hose without Mechanical data Material data Coating locking Nickeled Coating of fitting nickel plated Locking material Screw connection Zinc die-casting Material screw connection Zinc die-casting Mechanical data Mounting data Mounting method inserted, screwed, Shaking protection Environmental characteristics Climatic Operating temperature min25 °C Operating temperature max. 85 °C Additional condition temperature range depending on cable quality		M12 x 1
Additional condition protection degree inserted, screwed Pollution Degree 3 Rated surge voltage 1,5 kV Material group (IEC 60664-1) I Mechanical data Contour for corrugated hose without Mechanical data Material data Coating locking Nickeled Coating of fitting nickel plated Locking material Locking material Material screw connection Zinc die-casting Mechanical data Mounting data Mounting method inserted, screwed, Shaking protection Environmental characteristics Climatic Operating temperature min25 °C Operating temperature max. 85 °C Additional condition temperature range depending on cable quality	Gender	female
Additional condition protection degree inserted, screwed Pollution Degree 3 Rated surge voltage 1,5 kV Material group (IEC 60664-1) I Mechanical data Contour for corrugated hose without Mechanical data Material data Coating locking Nickeled Coating of fitting nickel plated Locking material Locking material Material screw connection Zinc die-casting Mechanical data Mounting data Mounting method inserted, screwed, Shaking protection Environmental characteristics Climatic Operating temperature min25 °C Operating temperature max. 85 °C Additional condition temperature range depending on cable quality	Device protection Electrical	
Pollution Degree 3 Rated surge voltage 1,5 kV Material group (IEC 60664-1) I Mechanical data Contour for corrugated hose without Mechanical data Material data Coating locking Nickeled Coating locking nickel plated Locking material Zinc die-casting Material screw connection Zinc die-casting Mechanical data Mounting data Mounting method inserted, screwed, Shaking protection Environmental characteristics Climatic Operating temperature min25 °C Operating temperature max. 85 °C Additional condition temperature range depending on cable quality		
Rated surge voltage 1,5 kV Material group (IEC 60664-1) I Mechanical data Contour for corrugated hose without Mechanical data Material data Coating locking Nickeled Coating of fitting nickel plated Locking material Zinc die-casting Material screw connection Zinc die-casting Mechanical data Mounting data Mounting method inserted, screwed, Shaking protection Environmental characteristics Climatic Operating temperature min25 °C Additional condition temperature range depending on cable quality	•	
Mechanical data Contour for corrugated hose without Mechanical data Material data Coating locking Nickeled Coating of fitting nickel plated Locking material Locking material Locking material Mechanical data Mounting data Mounting method inserted, screwed, Shaking protection Environmental characteristics Climatic Operating temperature min. -25 °C Additional condition temperature range depending on cable quality		
Mechanical data Contour for corrugated hose without Mechanical data Material data Coating locking Nickeled Coating of fitting nickel plated Locking material Zinc die-casting Material screw connection Zinc die-casting Mechanical data Mounting data Mounting method inserted, screwed, Shaking protection Environmental characteristics Climatic Operating temperature min25 °C Operating temperature max. 85 °C Additional condition temperature range depending on cable quality		I,U NV
Contour for corrugated hose without Mechanical data Material data Coating locking Nickeled Coating of fitting nickel plated Locking material Zinc die-casting Material screw connection Zinc die-casting Mechanical data Mounting data Mounting method inserted, screwed, Shaking protection Environmental characteristics Climatic Operating temperature min25 °C Operating temperature max. 85 °C Additional condition temperature range depending on cable quality		<u> </u>
Mechanical data Material data Coating locking Nickeled Coating of fitting nickel plated Locking material Locking material Activity of fitting Zinc die-casting Zinc die-casting Mechanical data Mounting data Mounting method inserted, screwed, Shaking protection Environmental characteristics Climatic Operating temperature min. Operating temperature max. Additional condition temperature range depending on cable quality		
Coating locking Coating of fitting nickel plated Locking material Locking material Zinc die-casting Material screw connection Zinc die-casting Mechanical data Mounting data Mounting method inserted, screwed, Shaking protection Environmental characteristics Climatic Operating temperature min25 °C Operating temperature max. Additional condition temperature range depending on cable quality	Contour for corrugated hose	without
Coating of fitting nickel plated Locking material Zinc die-casting Material screw connection Zinc die-casting Mechanical data Mounting data Mounting method inserted, screwed, Shaking protection Environmental characteristics Climatic Operating temperature min25 °C Operating temperature max. 85 °C Additional condition temperature range depending on cable quality	Mechanical data Material data	
Locking material Material screw connection Zinc die-casting Mechanical data Mounting data Mounting method inserted, screwed, Shaking protection Environmental characteristics Climatic Operating temperature min. -25 °C Operating temperature max. 85 °C Additional condition temperature range depending on cable quality	Coating locking	Nickeled
Material screw connection Mechanical data Mounting data Mounting method inserted, screwed, Shaking protection Environmental characteristics Climatic Operating temperature min. -25 °C Operating temperature max. Additional condition temperature range depending on cable quality	Coating of fitting	nickel plated
Mechanical data Mounting data Mounting method inserted, screwed, Shaking protection Environmental characteristics Climatic Operating temperature min25 °C Operating temperature max. 85 °C Additional condition temperature range depending on cable quality	Locking material	Zinc die-casting
Mounting method inserted, screwed, Shaking protection Environmental characteristics Climatic Operating temperature min25 °C Operating temperature max. 85 °C Additional condition temperature range depending on cable quality	Material screw connection	Zinc die-casting
Environmental characteristics Climatic Operating temperature min. -25 °C Operating temperature max. 85 °C Additional condition temperature range depending on cable quality	Mechanical data Mounting data	
Operating temperature min. -25 °C Operating temperature max. 85 °C Additional condition temperature range depending on cable quality	Mounting method	inserted, screwed, Shaking protection
Operating temperature max. 85 °C Additional condition temperature range depending on cable quality	Environmental characteristics Climatic	
Operating temperature max. 85 °C Additional condition temperature range depending on cable quality	Operating temperature min.	-25 °C
Additional condition temperature range depending on cable quality	Operating temperature max.	85 °C
	Additional condition temperature range	depending on cable quality
	Important installation notes	



stay connected

	Protect the connectors by suitable measures from mechanical loads, e.g. by the usage of cable ties.
Note on bending radius	Attention: Observe the permissible bending radii when laying cables, as the IP protection class can be endangered by excessive bending forces.
Conformity	
Product standard	DIN EN 61076-2-101 (M12)
Installation Cable	
Cable identification	643
Cable Type	3
Jacket Color	black
Type of Certificate	cURus
Amount stranding	1
Stranding	5 wires around Core filler twisted
Cable shielding (type)	copper braid, tinned
Cable shielding (coverage)	80 %
Banding	Fleece, Foil
Filler	yes
wire arrangement	brown, black, blue, white, gray
Cable weigth	57,2 g/m
Material jacket	PUR
Shore hardness jacket	90 ± 5 Shore A
Freedom from ingredients (jacket)	lead-free, cadmium-free, CFC-free, halogen-free, silicone-free
Outer-diameter (jacket)	5,6 mm
Tolerance outer diameter (sheath)	± 5 %
Material wire insulation	PP
Amount wires	5
Outer diameter insulation	1,25 mm
Outer diameter tolerance core insulation	±5%
Shore hardness wire insulation	70 ± 5 Shore D
ngredient freeness wire insulation	lead-free, cadmium-free, CFC-free, halogen-free, silicone-free
Amount strands (wire)	42
Diameter of single wires	0,1 mm
Conductor crosssection (wire)	0,34 mm ²
Material conductor wire	Stranded copper wire, bare
Conductor type (wire)	strand class 6
Traversing distance (C-track)	5 m @ 25 °C horizontal
Nominal voltage AC max.	300 V
Current load capacity (standard)	to DIN VDE 0298-4
Current load capacity min. wire	4,5 A
Electrical resistance line constant wire	57 Ω/km @ 20 °C
AC withstand voltage (wire - wire)	2 kV @ 60 s
Power frequency withstand voltage (wire - acket)	2 kV @ 60 s
AC withstand voltage (wire - shield)	2 kV @ 60 s
Min. operating temperature (static)	-40 °C
Max. operating temperature (fixed)	80 °C / 90 °C @ 10000 h Operation
Operating temperature min. (dynamic)	-25 °C
Operating temperature max. (dynamic)	80 °C / 90 °C @ 10000 h Operation
JV resistance	DIN EN ISO 4892-2 A
Flame resistance	UL 1581 § 1100 FT2 IEC 60332-2-2 UL 1581 § 1090
chemical resistance	Good, application-related testing
Gasoline resistance	Good, application-related testing
Oil resistance	DIN EN 60811-404 Good, application-related testing
Bending radius (fixed)	5 x Outer diameter
Bending radius (dynamic)	10 x Outer diameter

The information in this Product-PDF has been compiled with the utmost care. Liability for the correctness completeness and topicality of the information is restricted to gross negligence. Version: 2024-05-18



Travel speed (C-track)	5 Mio. @ 25 °C	
No. of torsion cycles	2 Mio.	
Torsion stress	± 30 °/m	
Torsion speed	35 cycles/min	