

M12 female 0° A-cod. with cable shielded

PUR 4x0.34 shielded gy UL/CSA+drag ch. 25m

Female straight M12, 4-pole shielded

with cable sleeves

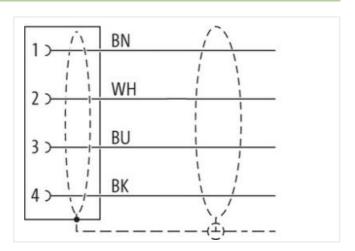
Plastic housings with good resistance against chemicals and oils.

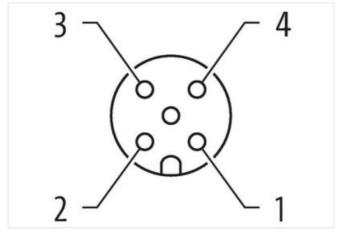
The resistance to aggressive media should be individually tested for your application. Further details on request. Further cable lengths on request.

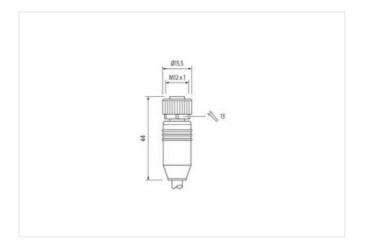
Link to Product

Illustration









Product may differ from Image













Cable length

25 m

Side 1

Tightening torque

0,6 Nm



Mounting method	inserted, screwed
Family construction form	M12
Thread	M12 x 1
Coding	A
Material	PUR
Width across flats	SW13
Degree of protection (EN IEC 60529)	IP65, IP66K, IP67
Commercial data	
ECLASS-6.0	27279218
ECLASS-6.1	27279218
ECLASS-7.0	27279218
ECLASS-8.0	27279218
ECLASS-9.0	27060311
ECLASS-10.1	27060311
ECLASS-11.1	27060311
ECLASS-12.0	27060311
ETIM-5.0	EC001855
customs tariff number	85444290
GTIN	4048879568869
Packaging unit	1
Electrical data Supply	
Operating voltage AC max.	60 V
Operating voltage DC max.	60 V
Operating voltage AC (UL-listed)	30 V
Operating voltage DC (UL-listed)	30 V
Current operating per contact max.	4 A
Installation Connection	
Mounting set	M12 x 1
Device protection Electrical	
Additional condition protection degree	inserted, screwed
Pollution Degree	3
Rated surge voltage	1,5 kV
Material group (IEC 60664-1)	I
Mechanical data Material data	
Coating locking	Nickeled
Coating of fitting	nickel plated
Locking material	Zinc die-casting
Material screw connection	Zinc die-casting
Mechanical data Mounting data	
Mounting method	inserted, screwed, Shaking protection
Environmental characteristics Climatic	
Operating temperature min.	-25 °C
Operating temperature max.	85 °C
Additional condition temperature range	depending on cable quality
Conformity	
Product standard	DIN EN 61076-2-101 (M12)
Installation Cable	
Cable identification	241
Cable Type	3
Jacket Color	gray



stay connected

Stranding 4 wires twisled Cable shielding (type) cooper braid, tinned Cable shielding (coverage) 80 % Banding Peece, Foil wire arrangement brown, black, blue, white Wood of bending cycles (C-track) 5 Mo @ 25 °C Cable weight South of the property of the p	Type of Certificate	cURus
Cable shielding (type) Cable shielding (coverage) 80 % Banding Fleece, Foll Wite arrangement brown, black, blue, white No, of bending cycles (C-track) 5 Mio. @ 25 °C Cable weight 50 6 pm Material packet PUR Shore hardness jacket PUR Shore hardness jacket 90 1 5 Shore A Freedom from ingredients (jacket) 15 % Material packet 15 % Material wire insulation PP Annount wires 4 Couter-diameter (jacket) 1, 25 mm Outer diameter insulation PP Annount wires 4 Duter diameter insulation 70 1 5 Shore D Ingredient freeness wire insulation 1, 25 mm Outer diameter insulation 1, 25 mm Ou	Amount stranding	1
Sanding Fleece, Foil	Stranding	4 wires twisted
	Cable shielding (type)	copper braid, tinned
wire arrangement brown, black, blue, white No. of bending cycles (C-track) 5 Mio. @ 25 °C Cable weight 50.6 g/m Matherial packet PUR Finedom from ingredients (facket) lead-free, cadmium-free, CFC-free, halogen-free, silicone-free Outer diameter (jacket) 5.3 mm Tolerance outer diameter (sheath) 5.5 mm Outer diameter insulation PP Amount wires 4 User diameter insulation 1.25 mm Outer diameter insulation 1.25 mm Outer diameter violerance core insulation 1.5 % Shore hardness were insulation 1.25 mm Outer diameter violerance core insulation 1.25 mm Outer diameter violerance sive insulation 1.25 mm Outer diam	Cable shielding (coverage)	80 %
No. of bending cycles (C-track)	Banding	Fleece, Foil
Cable weight 50,6 g/m Material jacket PUR Freedom from ingredients (jacket) lead-free, cadmium-free, CFC-free, halogen-free, silicone-free Outer diameter (jacket) 5,3 mm Tolerance outer diameter (hacket) 5,3 mm Material wire insulation PP Amount wires 4 Outer diameter insulation 1,25 mm Outer diameter insulation 4 Outer diameter insulation 1,25 mm Outer diameter insulation 1,25 mm Outer diameter insulation 1,25 mm Outer diameter insulation 4 Outer diameter insulation 4 Outer diameter insulation 4 Outer diameter insulation 1,25 mm Outer diameter insulation 1,25 mm Outer diameter insulation 1,25 mm Outer diameter insulation <td>wire arrangement</td> <td>brown, black, blue, white</td>	wire arrangement	brown, black, blue, white
Material Jacket PUR Shore hardness jacket 90 ± 5 Shore A Freedom from Ingredients (jacket) 5.3 mm Tolerance outer diameter (jacket) 5.3 mm Tolerance outer diameter (sheath) ± 5 % Material wire insulation PP Amount wires 4 Outer diameter insulation 70 ± 5 Shore D Under diameter foreance core insulation 70 ± 5 Shore D Ingredient freeness wire insulation 125 mm Outer diameter foreance core insulation 70 ± 5 Shore D Ingredient freeness wire insulation 70 ± 5 Shore D Ingredient freeness wire insulation 42 Conductor freeness wire insulation 42 Diameter of single wires 0.1 mm Conductor or sessettion (wire) 4.3 mm² Material conductor vire Stranded copper wire, bare Conductor type (wire) strand class 6 Traversing distance (C-track) 5 m @ 25 °C (horizontal Current load capacity min. wire 4.8 A Electrical resistance line constant wire 57 Okm @ 20 °C Nominal voltage power (wire - shield) 2 kV	No. of bending cycles (C-track)	5 Mio. @ 25 °C
Shore hardness jacket 90 ± 5 Shore A	Cable weigth	50,6 g/m
Freedom from ingredients (jacket) lead-free, cadmium-free, CFC-free, halogen-free, silicone-free Outer-diameter (jacket) 5,3 mm Toferance outer diameter (sheath) ± 5 % Material wire insulation PP Amount wires 4 Outer diameter insulation 1,25 mm Outer diameter tolerance core insulation 1,25 mm Outer diameter tolerance core insulation 70 ± 5 Shore D Ingredient freeness wire insulation lead-free, cadmium-free, CFC-free, halogen-free, silicone-free Amount strands (wire) 42 Diameter of single wires 0,1 mm Conductor prossection (wire) 0,34 mm² Material conductor wire Strande class 6 Conductor type (wire) strand class 6 Traversing distance (C-track) 5 m @ 25 °C horizontal Current load capacity (strandard) to DIN VDE 2984 4 Current load capacity (strandard) to DIN VDE 2989 4 Current load capacity (strandard) 2 kV @ 60 s Power frequency withstand voltage power (wire - shield) 2 kV @ 60 s Power frequency withstand voltage power (wire - wire) 2 kV @ 60 s M	Material jacket	PUR
Outer-diameter (jacket) 5,3 mm Tolerance outer diameter (sheath) ± 5 % Material wire insulation PP Arnount wires 4 Outer diameter insulation 1,25 mm Outer diameter insulation 2.5 % Shore hardness wire insulation 70 ± 5 Shore D Ingredient freeness wire insulation lead-free, cadmium-free, CFC-free, halogen-free, silicone-free Amount strands (wire) 42 Diameter of sliepile wires 0,1 mm Conductor crosssection (wire) 0,34 mm² Material conductor wire Stranded copper wire, bare Conductor type (wire) strand class 6 Treversing distance (C-track) 5 m @ 25 °C horizontal Current load capacity (standard) 10 INIV DE 228-4 Current load capacity min, wire 4,8 A Electrical resistance line constant wire 57 Ω/km @ 20 °C Nominal voltage power (wire - shield) 2 kV @ 60 s Power frequency withstand voltage power (wire - shield) 2 kV @ 60 s Min. operating temperature (fixed) 48 °C / 90 °C @ 10000 h Operation Operating temperature min. (dynamic) 28 °C / 9	Shore hardness jacket	90 ± 5 Shore A
Tolerance outer diameter (sheath)	Freedom from ingredients (jacket)	lead-free, cadmium-free, CFC-free, halogen-free, silicone-free
Material wire insulation PP Amount wires 4 Outer diameter insulation 1,25 mm Outer diameter tolerance core insulation 70 ± 5 Shore D Ingredient freeness wire insulation lead-free, cadmium-free, CFC-free, halogen-free, silicone-free Amount strands (wire) 42 Diameter of single wires 0,1 mm Conductor crosssection (wire) 0,34 mm² Material conductor wire Stranded copper wire, bare Conductor type (wire) strand class 6 Traversing distance (C-track) 5 m @ 25 °C horizontal Current load capacity (standard) to DIN VDE 0298-4 Current load capacity min. wire 4,8 A Electrical resistance line constant wire 57 Ω/km @ 20 °C Nominal voltage power (wire - shield) 2 kV @ 60 s AC withstand voltage power (wire - wire) 2 kV @ 60 s AC withstand voltage power (wire - wire) 2 kV @ 60 s AC withstand voltage power (wire - wire) 2 kV @ 60 s AC withstand voltage power (wire - wire) 2 kV @ 60 s AC withstand voltage power (wire - wire) 2 kV @ 60 s AC withstand voltage power (wi	Outer-diameter (jacket)	5,3 mm
Amount wires 4 Outer diameter insulation 1,25 mm Outer diameter tolerance core insulation ± 5 % Shore hardness wire insulation 70 ± 5 Shore D Ingredient freeness wire insulation lead-free, cadmium-free, CFC-free, halogen-free, silicone-free Amount strands (wire) 42 Diameter of single wires 0,1 mm Conductor rosssection (wire) 0,34 mm² Material conductor wire Stranded copper wire, bare Conductor type (wire) strand class 6 Traversing distance (C-track) 5 m @ 25 °C horizontal Current load capacity (standard) to DIN VDE 2988-4 Current load capacity (standard) to DIN VDE 2988-4 Current load capacity min. wire 4,8 A Electrical resistance line constant wire 57 Ω/km @ 20 °C Nominal voltage power (wire - shield) 2 kV @ 60 s AC withstand voltage power (wire - shield) 2 kV @ 60 s AC withstand voltage power (wire - wire) 2 kV @ 60 s AC withstand voltage power (wire - wire) 2 kV @ 60 s AC withstand voltage power (wire - wire) 2 kV @ 60 s AC withstand voltage p	Tolerance outer diameter (sheath)	± 5 %
Outer diameter insulation 1,25 mm Outer diameter tolerance core insulation ± 5 % Shore hardness wire insulation 70 ± 5 Shore D Ingredient freeness wire insulation lead-free, cadmium-free, CFC-free, halogen-free, silicone-free Amount strands (wire) 42 Diameter of single wires 0,1 mm Conductor crosssection (wire) 0,34 mm² Material conductor wire Stranded copper wire, bare Conductor type (wire) strand class 6 Traversing distance (C-track) 5 m @ 25 °C horizontal Current load capacity (standard) to DIN VDE 0988-4 Current load capacity min. wire 4,8 A Electrical resistance line constant wire 57 Ω/km @ 20 °C Nominal voltage power AC max. 300 V AC withstand voltage power (wire - shield) 2 kV @ 60 s Power frequency withstand voltage power wire - wire) 2 kV @ 60 s Min. operating temperature (static) -40 °C Max. operating temperature (static) -40 °C Max. operating temperature (mixed) 80 °C / 90 °C @ 10000 h Operation Operating temperature min. (dynamic) -25 °C	Material wire insulation	PP
Outer diameter tolerance core insulation ± 5 % Shore hardness wire insulation 70 ± 5 Shore D Ingredient freeness wire insulation lead-free, cadmium-free, CFC-free, halogen-free, silicone-free Amount strands (wire) 42 Diameter of single wires 0,1 mm Conductor crosssection (wire) 0,34 mm² Material conductor wire Stranded copper wire, bare Conductor type (wire) strand class 6 Traversing distance (C-track) 5 m @ 25 °C horizontal Current load capacity (standard) to DIN VDE 0298-4 Current load capacity (standard) to DIN VDE 0298-4 Current load capacity min. wire 4.8 A Electrical resistance line constant wire 57 Ω/km @ 20 °C Nominal voltage power (wire - shield) 2 kV @ 60 s Power frequency withstand voltage power (wire - shield) 2 kV @ 60 s Power frequency withstand voltage power (wire - wire) 2 kV @ 60 s Max. operating temperature (fixed) 80 °C / 90 °C @ 10000 h Operation Operating temperature min. (dynamic) 25 °C Operating temperature mix. (dynamic) 80 °C / 90 °C @ 10000 h Operation Flame resistance <td>Amount wires</td> <td>4</td>	Amount wires	4
Shore hardness wire insulation 70 ± 5 Shore D Ingredient freeness wire insulation lead-free, cadmium-free, CFC-free, halogen-free, silicone-free Amount strands (wire) 42 Diameter of single wires 0,1 mm Conductor crosssection (wire) 0,34 mm² Material conductor wire Stranded copper wire, bare Conductor type (wire) strand class 6 Traversing distance (C-track) 5 m @ 25 °C horizontal Current load capacity (standard) to DIN VDE 0298-4 Current load capacity (standard) to DIN VDE 0298-4 Current load capacity inin. wire 4,8 A Electrical resistance line constant wire 57 Ω/km @ 20 °C Nominal voltage power AC max. 300 V AC withstand voltage power (wire - shield) 2 kV @ 60 s Power frequency withstand voltage power (wire - shield) 2 kV @ 60 s AC withstand voltage power (wire - wire) 2 kV @ 60 s Min. operating temperature (fixed) 80 °C / 90 °C @ 10000 h Operation Operating temperature (fixed) 80 °C / 90 °C @ 10000 h Operation Operating temperature min. (dynamic) 25 °C Operating temperature max. (dynamic) 80 °C / 90 °C @ 10000 h Operation Filame resistance Good, application-related testing Gasoline resistance DIN EN 60811-404 Good, application-related testing Bending radius (fixed) 5 x Outer diameter Bending radius (fixed) 5 x Outer diameter Bending radius (fynamic) 10 x Outer diameter No. of torsion cycles 2 Mio. Torsion speed 35 cycles/min	Outer diameter insulation	1,25 mm
Ingredient freeness wire insulation Amount strands (wire) 42 Diameter of single wires 0,1 mm Conductor crosssection (wire) 0,34 mm² Material conductor wire Stranded copper wire, bare Conductor type (wire) strand class 6 Traversing distance (C-track) 5 m @ 25 °C horizontal Current load capacity (standard) to DIN VDE 0298-4 Current load capacity (standard) to DIN VDE 0298-4 Current load capacity min. wire 4,8 A Electrical resistance line constant wire Nominal voltage power (wire - shield) 2 kV @ 60 s Power frequency withstand voltage power (wire - shield) 2 kV @ 60 s AC withstand voltage power (wire - wire) 2 kV @ 60 s Min. operating temperature (static) 40 °C Max. operating temperature (fixed) 0 poerating temperature (fixed) 0 poerating temperature min. (dynamic) 2 b °C 00 °C @ 10000 h Operation 0 poerating temperature min. (dynamic) 0 poerating temperature max. (dynamic) 0 poerating temperature max	Outer diameter tolerance core insulation	±5%
Amount strands (wire) 42 Diameter of single wires 0,1 mm Conductor crosssection (wire) 0,34 mm² Material conductor wire Stranded copper wire, bare Conductor type (wire) strand class 6 Traversing distance (C-track) 5 m @ 25 °C horizontal Current load capacity (standard) to DIN VDE 0298-4 Current load capacity min. wire 4,8 A Electrical resistance line constant wire 57 Ω/km @ 20 °C Nominal voltage power AC max. 300 V AC withstand voltage power (wire - shield) 2 kV @ 60 s Power frequency withstand voltage power (wire - wire) 2 kV @ 60 s Min. operating temperature (static) 40 °C Max. operating temperature (fixed) 80 °C / 90 °C @ 10000 h Operation Operating temperature min. (dynamic) -25 °C Operating temperature min. (dynamic) -25 °C Operating temperature max. (dynamic) 80 °C / 90 °C @ 10000 h Operation Flame resistance Good, application-related testing Gasoline resistance Good, application-related testing Oil resistance DIN EN 68811-404 Good, application-related testing <td>Shore hardness wire insulation</td> <td>70 ± 5 Shore D</td>	Shore hardness wire insulation	70 ± 5 Shore D
Diameter of single wires 0,1 mm Conductor crosssection (wire) 0,34 mm² Material conductor wire Stranded copper wire, bare Conductor type (wire) strand class 6 Traversing distance (C-track) 5 m @ 25 °C horizontal Current load capacity (standard) to DIN VDE 0298-4 Current load capacity min. wire 4,8 A Electrical resistance line constant wire 57 Ω/km @ 20 °C Nominal voltage power AC max. 300 V AC withstand voltage power (wire - shield) 2 kV @ 60 s Power frequency withstand voltage power (wire - wire) 2 kV @ 60 s Min. operating temperature (static) 40 °C Max. operating temperature (static) 40 °C Max. operating temperature min. (dynamic) 25 °C Operating temperature max. (dynamic) 80 °C / 90 °C @ 10000 h Operation Flame resistance UL 1581 § 1100 FT2 UL 1581 § 1090 IEC 60332-2-2 chemical resistance Good, application-related testing Oil resistance DIN EN 60811-404 Good, application-related testing Bending radius (fixed) 5 × Outer diameter Bending radius (fixed) 5 × Outer diameter <td>Ingredient freeness wire insulation</td> <td>lead-free, cadmium-free, CFC-free, halogen-free, silicone-free</td>	Ingredient freeness wire insulation	lead-free, cadmium-free, CFC-free, halogen-free, silicone-free
Conductor crosssection (wire) Material conductor wire Stranded copper wire, bare Conductor type (wire) strand class 6 Traversing distance (C-track) S m @ 25 °C horizontal Current load capacity (standard) to DIN VDE 0298-4 Current load capacity min. wire 4,8 A Electrical resistance line constant wire 57 \(\Omega \text{km} \) \(\ext{eq} \) 0°C Nominal voltage power AC max. 300 V AC withstand voltage power (wire - shield) 2 kV @ 60 s Power frequency withstand voltage power (wire - wire) AC withstand voltage power (wire - wire) 2 kV @ 60 s AC withstand voltage power (wire - wire) 2 kV @ 60 s Max. operating temperature (static) -40 °C Max. operating temperature (fixed) 80 °C / 90 °C @ 10000 h Operation Operating temperature min. (dynamic) -25 °C Operating temperature max. (dynamic) 80 °C / 90 °C @ 10000 h Operation Flame resistance UL 1581 § 1100 FT2 UL 1581 § 1090 IEC 60332-2-2 chemical resistance Good, application-related testing Gasoline resistance Good, application-related testing Oil resistance DIN EN 60811-404 Good, application-related testing Bending radius (fixed) Bending radius (fixed) Bending radius (dynamic) 10 x Outer diameter No. of torsion cycles 2 Mio. Torsion speed 35 cycles/min	Amount strands (wire)	42
Material conductor wire Stranded copper wire, bare Conductor type (wire) strand class 6 Traversing distance (C-track) 5 m @ 25 °C horizontal Current load capacity (standard) to DIN VDE 0298-4 Current load capacity (standard) 4,8 A Electrical resistance line constant wire 57 \(\Omega \text{km} \) @ 20 °C Nominal voltage power AC max. 300 V AC withstand voltage power (wire - shield) 2 kV @ 60 s Power frequency withstand voltage power (wire - shield) 2 kV @ 60 s AC withstand voltage power (wire - wire) 2 kV @ 60 s Min. operating temperature (static) -40 °C Max. operating temperature (fixed) 80 °C / 90 °C @ 10000 h Operation Operating temperature min. (dynamic) -25 °C Operating temperature max. (dynamic) 80 °C / 90 °C @ 10000 h Operation Flame resistance UL 1581 § 1100 FT2 UL 1581 § 1090 IEC 60332-2-2 chem ical resistance Good, application-related testing Gasoline resistance DIN EN 60811-404 Good, application-related testing Bending radius (fixed) 5 x Outer diameter DN. of torsion cycles 2 Mio. Torsion speed 35 cycles/min	Diameter of single wires	0,1 mm
Conductor type (wire) strand class 6 Traversing distance (C-track) 5 m @ 25 °C horizontal Current load capacity (standard) to DIN VDE 0298-4 Current load capacity min. wire 4,8 A Electrical resistance line constant wire 57 \(\Omega \text{VMrm} \end{align*} \end{align*} \end{align*} \) Current load capacity min. wire 4,8 A Electrical resistance line constant wire 57 \(\Omega \text{VMrm} \end{align*} \end{align*} \) AC withstand voltage power AC max. 300 V AC withstand voltage power (wire - shield) 2 kV \(\end{align*} \) Caporal of the constant voltage power (wire - shield) 2 kV \(\end{align*} \) Caporal of the constant voltage power (wire - wire) 2 kV \(\end{align*} \) Caporal of the constant voltage power (wire - wire) 2 kV \(\end{align*} \) Caporal of the constant voltage power (wire - wire) 2 kV \(\end{align*} \) Caporal of the constant voltage power (wire - wire) 2 kV \(\end{align*} \) Caporal of the constant voltage power (wire - wire) 2 kV \(\end{align*} \) Caporal of the constant voltage power (wire - wire) 2 kV \(\end{align*} \) Caporal of the constant voltage power (wire - wire) 2 kV \(\end{align*} \) Caporal of the constant voltage power (wire - wire) 2 kV \(\end{align*} \) Caporal of the constant voltage power (wire - wire) 2 kV \(\end{align*} \) Caporal of the constant voltage power (wire - wire) 2 kV \(\end{align*} \) Caporal of the constant voltage power (wire - wire) 2 kV \(\end{align*} \) Caporal of the constant voltage power (wire - wire) 2 kV \(\end{align*} \) Caporal of the constant voltage power (wire - wire) 2 kV \(\end{align*} \) Caporal of the constant voltage power (wire - wire) 2 kV \(\end{align*} \) Caporal of the constant voltage power (wire - wire) 2 kV \(\end{align*} \) Caporal of the constant voltage power (wire - wire) 2 kV \(\end{align*} \) Caporal of the constant voltage power (wire - wire) 2 kV \(\end{align*} \) Caporal of the constant voltage power (wire - wire) 2 kV \(\end{align*} \) Caporal of the constant voltage power (wir	Conductor crosssection (wire)	0,34 mm²
Traversing distance (C-track) 5 m @ 25 °C horizontal Current load capacity (standard) to DIN VDE 0298-4 Current load capacity min. wire 4,8 A Electrical resistance line constant wire 57 Ω/km @ 20 °C Nominal voltage power AC max. 300 V AC withstand voltage power (wire - shield) 2 kV @ 60 s Power frequency withstand voltage power (wire - wire) 2 kV @ 60 s AC withstand voltage power (wire - wire) 2 kV @ 60 s AC withstand voltage power (wire - wire) 2 kV @ 60 s Min. operating temperature (static) -40 °C Max. operating temperature (fixed) 80 °C / 90 °C @ 10000 h Operation Operating temperature min. (dynamic) -25 °C Operating temperature max. (dynamic) 80 °C / 90 °C @ 10000 h Operation Flame resistance UL 1581 § 1100 FT2 UL 1581 § 1090 IEC 60332-2-2 chemical resistance Gasoline resistance Good, application-related testing Gasoline resistance DIN EN 60811-404 Good, application-related testing Bending radius (fixed) 5 x Outer diameter Bending radius (dynamic) 10 x Outer diameter No. of torsion cycles 2 Mio. Torsion speed 35 cycles/min	Material conductor wire	Stranded copper wire, bare
Current load capacity (standard) Current load capacity min. wire 4,8 A Electrical resistance line constant wire 57 Ω/km @ 20 °C Nominal voltage power AC max. 300 V AC withstand voltage power (wire - shield) 2 kV @ 60 s Power frequency withstand voltage power (wire - wire) 2 kV @ 60 s AC withstand voltage power (wire - wire) 2 kV @ 60 s AC withstand voltage power (wire - wire) 2 kV @ 60 s AC withstand voltage power (wire - wire) 2 kV @ 60 s Min. operating temperature (static) 40 °C Max. operating temperature (fixed) 80 °C / 90 °C @ 10000 h Operation Operating temperature max. (dynamic) 25 °C Operating temperature max. (dynamic) 80 °C / 90 °C @ 10000 h Operation Flame resistance UL 1581 § 1100 FT2 UL 1581 § 1090 IEC 60332-2-2 chemical resistance Good, application-related testing Gasoline resistance DIN EN 60811-404 Good, application-related testing Bending radius (fixed) 5 x Outer diameter Bending radius (dynamic) 10 x Outer diameter No. of torsion cycles 2 Mio. Torsion speed	Conductor type (wire)	strand class 6
Current load capacity min. wire 4,8 A Electrical resistance line constant wire 57 Ω/km @ 20 °C Nominal voltage power AC max. 300 V AC withstand voltage power (wire - shield) 2 kV @ 60 s Power frequency withstand voltage power (wire - wire) 2 kV @ 60 s AC withstand voltage power (wire - wire) 2 kV @ 60 s Min. operating temperature (static) -40 °C Max. operating temperature (fixed) 80 °C / 90 °C @ 10000 h Operation Operating temperature min. (dynamic) -25 °C Operating temperature max. (dynamic) 80 °C / 90 °C @ 10000 h Operation Flame resistance UL 1581 § 1100 FT2 UL 1581 § 1909 IEC 60332-2-2 chemical resistance Good, application-related testing Gasoline resistance Good, application-related testing Oil resistance DIN EN 60811-404 Good, application-related testing Bending radius (fixed) 5 x Outer diameter Bending radius (dynamic) 10 x Outer diameter No. of torsion cycles 2 Mio. Torsion speed 35 cycles/min	Traversing distance (C-track)	5 m @ 25 °C horizontal
Electrical resistance line constant wire 57 Ω/km @ 20 °C Nominal voltage power AC max. 300 V AC withstand voltage power (wire - shield) 2 kV @ 60 s Power frequency withstand voltage power (wire - wire) 2 kV @ 60 s AC withstand voltage power (wire - wire) 2 kV @ 60 s Min. operating temperature (static) -40 °C Max. operating temperature (fixed) 80 °C / 90 °C @ 10000 h Operation Operating temperature min. (dynamic) -25 °C Operating temperature max. (dynamic) 80 °C / 90 °C @ 10000 h Operation Flame resistance UL 1581 § 1100 FT2 UL 1581 § 1090 IEC 60332-2-2 chemical resistance Good, application-related testing Gasoline resistance Good, application-related testing Oil resistance DIN EN 60811-404 Good, application-related testing Bending radius (fixed) 5 x Outer diameter Bending radius (dynamic) 10 x Outer diameter No. of torsion cycles 2 Mio. Torsion speed 35 cycles/min	Current load capacity (standard)	to DIN VDE 0298-4
Nominal voltage power AC max. 300 V AC withstand voltage power (wire - shield) 2 kV @ 60 s Power frequency withstand voltage power (wire - jacket) 2 kV @ 60 s AC withstand voltage power (wire - wire) 2 kV @ 60 s Min. operating temperature (static) -40 °C Max. operating temperature (fixed) 80 °C / 90 °C @ 10000 h Operation Operating temperature min. (dynamic) -25 °C Operating temperature max. (dynamic) 80 °C / 90 °C @ 10000 h Operation Flame resistance UL 1581 § 1100 FT2 UL 1581 § 1090 IEC 60332-2-2 chemical resistance Good, application-related testing Gasoline resistance Good, application-related testing Oil resistance DIN EN 60811-404 Good, application-related testing Bending radius (fixed) 5 x Outer diameter Bending radius (dynamic) 10 x Outer diameter No. of torsion cycles 2 Mio. Torsion speed	Current load capacity min. wire	4,8 A
AC withstand voltage power (wire - shield) 2 kV @ 60 s Power frequency withstand voltage power (wire - wire) 2 kV @ 60 s AC withstand voltage power (wire - wire) 2 kV @ 60 s Min. operating temperature (static) 40 °C Max. operating temperature (fixed) 80 °C / 90 °C @ 10000 h Operation Operating temperature min. (dynamic) -25 °C Operating temperature max. (dynamic) 80 °C / 90 °C @ 10000 h Operation Flame resistance UL 1581 § 1100 FT2 UL 1581 § 1090 IEC 60332-2-2 chemical resistance Good, application-related testing Gasoline resistance Oil resistance DIN EN 60811-404 Good, application-related testing Bending radius (fixed) 5 x Outer diameter Bending radius (dynamic) 10 x Outer diameter No. of torsion cycles 2 Mio. Torsion speed	Electrical resistance line constant wire	57 Ω/km @ 20 °C
Power frequency withstand voltage power (wire - jacket) AC withstand voltage power (wire - wire) AC withstand voltage power (wire in the wire) AC withstand voltage power (withstand voltage power (wi	Nominal voltage power AC max.	300 V
(wire - jacket) AC withstand voltage power (wire - wire) AC withstand voltage power (wire) AC withstand voltage power (wire wire) AC withstand voltage power (wire) AC woll of wood of wood of wood power (wire) AC woll of wood of	AC withstand voltage power (wire - shield)	2 kV @ 60 s
Min. operating temperature (static) Max. operating temperature (fixed) 80 °C / 90 °C @ 10000 h Operation Operating temperature min. (dynamic) -25 °C Operating temperature max. (dynamic) 80 °C / 90 °C @ 10000 h Operation Flame resistance UL 1581 § 1100 FT2 UL 1581 § 1090 IEC 60332-2-2 chemical resistance Good, application-related testing Gasoline resistance Good, application-related testing Oil resistance DIN EN 60811-404 Good, application-related testing Bending radius (fixed) 5 x Outer diameter Bending radius (dynamic) 10 x Outer diameter No. of torsion cycles 2 Mio. Torsion speed 35 cycles/min	Power frequency withstand voltage power (wire - jacket)	2 kV @ 60 s
Max. operating temperature (fixed) Operating temperature min. (dynamic) -25 °C Operating temperature max. (dynamic) 80 °C / 90 °C @ 10000 h Operation Flame resistance UL 1581 § 1100 FT2 UL 1581 § 1090 IEC 60332-2-2 chemical resistance Good, application-related testing Gasoline resistance Oil resistance DIN EN 60811-404 Good, application-related testing Bending radius (fixed) 5 x Outer diameter Bending radius (dynamic) 10 x Outer diameter No. of torsion cycles 2 Mio. Torsion speed	AC withstand voltage power (wire - wire)	2 kV @ 60 s
Operating temperature min. (dynamic) Operating temperature max. (dynamic) 80 °C / 90 °C @ 10000 h Operation Flame resistance UL 1581 § 1100 FT2 UL 1581 § 1090 IEC 60332-2-2 chemical resistance Good, application-related testing Gasoline resistance Oil resistance DIN EN 60811-404 Good, application-related testing Bending radius (fixed) 5 x Outer diameter Bending radius (dynamic) 10 x Outer diameter No. of torsion cycles 2 Mio. Torsion speed 35 cycles/min	Min. operating temperature (static)	-40 °C
Operating temperature max. (dynamic) 80 °C / 90 °C @ 10000 h Operation Flame resistance UL 1581 § 1100 FT2 UL 1581 § 1090 IEC 60332-2-2 chemical resistance Good, application-related testing Gasoline resistance Good, application-related testing Oil resistance DIN EN 60811-404 Good, application-related testing Bending radius (fixed) 5 x Outer diameter Bending radius (dynamic) 10 x Outer diameter No. of torsion cycles 2 Mio. Torsion speed 35 cycles/min	Max. operating temperature (fixed)	80 °C / 90 °C @ 10000 h Operation
Flame resistance UL 1581 § 1100 FT2 UL 1581 § 1090 IEC 60332-2-2 chemical resistance Good, application-related testing Gasoline resistance DIN EN 60811-404 Good, application-related testing Bending radius (fixed) 5 x Outer diameter Bending radius (dynamic) 10 x Outer diameter No. of torsion cycles 2 Mio. Torsion speed UL 1581 § 1100 FT2 UL 1581 § 1090 IEC 60332-2-2 Good, application-related testing DIN EN 60811-404 Good, application-related testing 5 x Outer diameter 2 Mio.	Operating temperature min. (dynamic)	-25 °C
Chemical resistance Good, application-related testing Gasoline resistance Good, application-related testing Oil resistance DIN EN 60811-404 Good, application-related testing Bending radius (fixed) 5 x Outer diameter Bending radius (dynamic) 10 x Outer diameter No. of torsion cycles 2 Mio. Torsion speed 35 cycles/min	Operating temperature max. (dynamic)	80 °C / 90 °C @ 10000 h Operation
Gasoline resistance Good, application-related testing Oil resistance DIN EN 60811-404 Good, application-related testing Bending radius (fixed) 5 x Outer diameter Bending radius (dynamic) 10 x Outer diameter No. of torsion cycles 2 Mio. Torsion speed 35 cycles/min	Flame resistance	UL 1581 § 1100 FT2 UL 1581 § 1090 IEC 60332-2-2
Oil resistance DIN EN 60811-404 Good, application-related testing Bending radius (fixed) 5 x Outer diameter Bending radius (dynamic) 10 x Outer diameter No. of torsion cycles 2 Mio. Torsion speed 35 cycles/min	chemical resistance	Good, application-related testing
Bending radius (fixed) 5 x Outer diameter Bending radius (dynamic) 10 x Outer diameter No. of torsion cycles 2 Mio. Torsion speed 35 cycles/min	Gasoline resistance	Good, application-related testing
Bending radius (dynamic) 10 x Outer diameter No. of torsion cycles 2 Mio. Torsion speed 35 cycles/min	Oil resistance	DIN EN 60811-404 Good, application-related testing
No. of torsion cycles 2 Mio. Torsion speed 35 cycles/min	Bending radius (fixed)	5 x Outer diameter
Torsion speed 35 cycles/min	Bending radius (dynamic)	10 x Outer diameter
	No. of torsion cycles	2 Mio.
Torsion stress ± 30 °/m	Torsion speed	35 cycles/min
	Torsion stress	± 30 °/m