

M12 female 0° A-cod. with cable shielded

PUR 3x0.34 shielded gy UL/CSA+drag ch. 1.5m

Female straight M12, 3-pole shielded

with cable sleeves

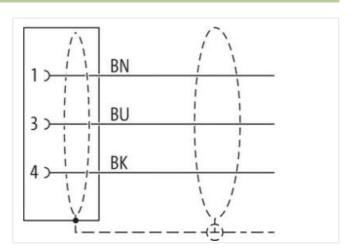
Plastic housings with good resistance against chemicals and oils.

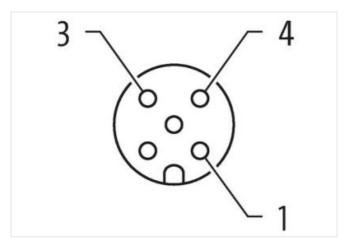
The resistance to aggressive media should be individually tested for your application. Further details on request. Further cable lengths on request.

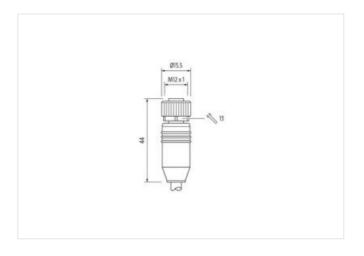
Link to Product

Illustration









Product may differ from Image













Cable length

1,5 m

Side 1

Tightening torque

0,6 Nm



Mounting method	inserted, screwed
Family construction form	M12
Thread	M12 x 1
Coding	A
Material	PUR
Width across flats	SW13
Degree of protection (EN IEC 60529)	IP65, IP66K, IP67
Commercial data	
ECLASS-6.0	27279218
ECLASS-6.1	27279218
ECLASS-7.0	27279218
ECLASS-8.0	27279218
ECLASS-9.0	27060311
ECLASS-10.1	27060311
ECLASS-11.1	27060311
ECLASS-12.0	27060311
ETIM-5.0	EC001855
customs tariff number	85444290
GTIN	4048879811941
Packaging unit	1
Electrical data Supply	
Operating voltage AC max.	60 V
Operating voltage DC max.	60 V
Operating voltage AC (UL-listed)	30 V
Operating voltage DC (UL-listed)	30 V
Current operating per contact max.	4 A
Installation Connection	
Mounting set	M12 x 1
Device protection Electrical	
Additional condition protection degree	inserted, screwed
Pollution Degree	3
Rated surge voltage	1,5 kV
Material group (IEC 60664-1)	I
Mechanical data Material data	
Coating locking	Nickeled
Coating of fitting	nickel plated
Locking material	Zinc die-casting
Material screw connection	Zinc die-casting
Mechanical data Mounting data	
Mounting method	inserted, screwed, Shaking protection
Environmental characteristics Climatic	
Operating temperature min.	-25 °C
Operating temperature max.	85 °C
Additional condition temperature range	depending on cable quality
Conformity	
Product standard	DIN EN 61076-2-101 (M12)
Installation Cable	
Cable identification	240
Cable Type	3
Jacket Color	gray
Jacket Color	



stay connected

Amount size and in a straining 1 Amount size and in a straining 3 were twisted 3 Amount size and in a straining (pype) copper braid, trimed 3 Amount size and in a straining (pype) 80 % Banding Piece, Foll We arrangement braid (pype) Six C Cabbe weight For Amount size and the si	Type of Certificate	cURus
Cable shielding (type) copper braid, finned Cable shielding (coverage) 80 % Banding Fleece, Foll wire arrangement brown, black, bue No. of bending cycles (Citrack) 5 Mo. @ 25 °C Cable weigh 44 g/m Material jacket PUR Shore hardness jacket 90 ± 5 Shore A Freedom from ingredients (jacket) lead-free, cadmium-free, CFC-free, halogen-free, silicone-free Outer-diameter (jacket) 5 mm Toferance outer diameter (sheath) 2 5 % Material wire insulation PP Amount wires 3 Outer diameter insulation 1,25 mm Outer diameter (sheath) 2 5 % Shore hardness wire insulation 7 5 5 Shore D Ingresient freeness wire insulation 7 5 5 Shore D Ingresient freeness wire insulation 7 5 5 Shore D Ingresient freeness wire insulation 7 5 5 Shore D Ingresient freeness wire insulation 7 5 5 Shore D Ingresient freeness wire insulation 7 5 5 Shore D Ingresient freeness wire insulation 7 5 5 Shore D <t< td=""><td>Amount stranding</td><td>1</td></t<>	Amount stranding	1
Cable shelding (coverage) 80 % Banding Fleece, Foll wire arrangement brown, black, blue No. of banding cycles (C-track) 5 Mio. @ 25 °C Cable weigh 44 g/m Material jacket PUR Shore hardness jacket 90 ± 5 Shore A Freedom from ingredients (jacket) 5 mm Outer-diameter (jacket) 5 mm Tolerance outer dameter (sheath) 5 mm Afterial wire insulation PP Amount wires 3 Outer diameter insulation 1,25 mm Outer diameter insulation 70 ± 5 Shore D Ingredient freeness wire insulation 70 ± 5 Shore D Ingredient freeness wire insulation 70 ± 5 Shore D Ingredient freeness wire insulation 70 ± 5 Shore D Ingredient freeness wire insulation 70 ± 5 Shore D Ingredient freeness wire insulation 70 ± 5 Shore D Ingredient freeness wire insulation 70 ± 5 Shore D Ingredient freeness wire insulation 70 ± 5 Shore D Ingredient freeness wire insulation 70 ± 5 Shore D Ingredient fre	Stranding	3 wires twisted
Bandring Fleece, Folf brown, black, blue brown, blue b	Cable shielding (type)	copper braid, tinned
wire arrangement brown, black, blue No. of bending cycles (C-track) 5 Mio. @ 25 °C Cable weight 44 gm Material jacket PUR Shore hardness jacket 90 ± 5 Shore A Freedom from ingredients (jacket) lead-free, cadmium-free, CFC-free, halogen-free, silicone-free Outer-diameter (jacket) 5 mm Tolerance outer diameter (solatet) 2 5 % Material wire insulation PP Amount wires 3 Outer diameter insulation 1,25 mm Outer diameter insulation 1,25 mm Outer diameter insulation 1,25 mm Outer diameter incerance core insulation 1,5 % Shore hardness wire insulation 1,25 mm Outer diameter incerance core insulation 1,5 % Shore bardness wire insulation 1,0 ± 5 mm Outer diameter incerance core insulation 1,5 % Shore bardness wire insulation 1,0 ± 5 mm Outer diameter insulation 1,0 ± 5 mm Outer diameter insulation 1,0 ± 5 mm Outer diameter insulation 1,0 ± 5 mm Outer diame	Cable shielding (coverage)	80 %
No. of bending cycles (C-track) 5 Mio. @ 25 °C Cable weight 44 g/m Material Jacket PUR Shore hardness jacket 90 ± 5 Shore A Freedom from ingredients (jacket) lead-free, cadmium-free, CFC-free, halogen-free, silicone-free Cuber-diameter (jacket) 5 mm Tolerance outer diameter (sheath) ± 5 % Material wire insulation PP Amount wires 3 Outer diameter insulation 1,25 mm Outer diameter insulation 1,25 mm Outer diameter insulation 1,25 mm Outer diameter insulation 70 ± 5 Shore D Ingredient freeness wire insulation 16 Mm Ingredient freeness wire insulation 10 Mm Ingredient freeness wire insulation 10 Mm Ingredient freeness wire insulation 10 Mm Co	Banding	Fleece, Foil
Cable weight 44 g/m Material jacket PUR Shore hardness jacket 90 ± 5 shore A Freedom from ingredients (jacket) lead-free, cadmium-free, CFC-free, halogen-free, silicone-free Outer-diameter (jacket) 5 mm Tolerance outer diameter (sheath) ± 5 % Material wire insulation PP Amount wires 3 Outer diameter roblerance core insulation ± 5 % Shore hardness wire insulation 70 ± 5 shore D Unter diameter tolerance core insulation 70 ± 5 shore D Ingredient freeness wire insulation 70 ± 5 shore D Ingredient freeness wire insulation 10 mm Amount strands (wire) 42 Diameter of single wires 0,1 mm Conductor crossection (wire) 0,34 mm² Material conductor wire Stranded copper wire, bare Conductor type (wire) strand class 6 Traversing distance (C-track) 5 m @ 25 °C (horizontal 1 Current load capacity min. wire 6 A Electrical resistance line constant wire 5 7 0km @ 20 °C Nomania voltage power (wire - shield)	wire arrangement	brown, black, blue
Material Jacket PUR Shore hardness jacket 90 ± 5 Shore A Freedom from ingredients (jacket) lead-free, cadmium-free, CFC-free, halogen-free, silicone-free Outer-diameter (jacket) 5 mm Tolerance outer diameter (sheath) ± 5 % Material wire insulation PP Amount wires 3 Outer diameter tolerance core insulation 1,25 mm Outer diameter tolerance core insulation 70 ± 5 Shore D Ingredient freeness wire insulation 70 ± 5 Shore D Ingredient freeness wire insulation 16 ± 5% Shore hardness wire insulation 10 ± 5 Shore D Ingredient freeness wire insulation 10 ± 5 Shore D Ingredient freeness wire insulation 10 ± 5 Shore D Ingredient freeness wire insulation 10 ± 5 Shore D Ingredient freeness wire insulation 10 ± 5 Shore D Ingredient freeness wire insulation 10 ± 5 Shore D Ingredient freeness wire insulation 10 ± 5 Shore D Ingredient freeness wire insulation 2 ± 5 % Conductor type (wire) 33 mm² Traversing dividence (wire) 5 mm² ≥ 25 Shore D	No. of bending cycles (C-track)	5 Mio. @ 25 °C
Shore hardness jacket 90 ± 5 Shore A Freedom from ingredients (jacket) lead-free, cadmium-free, CFC-free, halogen-free, silicone-free Outer-diameter (jacket) 5 mm Tolerance outer diameter (shealth) ± 5 % Material wire insulation PP Amount wires 3 Outer diameter losarace core insulation ± 5 % Shore hardness wire insulation 70 ± 5 Shore D Ingredient freeness wire insulation 70 ± 5 Shore D Ingredient freeness wire insulation 42 Amount strands (wire) 42 Diameter of single wires 0,1 mm Conductor rosssection (wire) 0,34 mm² Material conductor wire Stranded copper wire, bare Conductor type (wire) strand class 6 Traversing distance (C-track) 5 m @ 25 °C I horizontal Current load capacity (standard) to DIN VDE 0259-4	Cable weigth	44 g/m
Freedom from ingredients (jacket) lead-free, cadmium-free, CFC-free, halogen-free, silicone-free	Material jacket	PUR
Outer-diameter (jacket) 5 mm Tolerance outer diameter (sheath) ± 5 % Material wire insulation PP Amount wires 3 Outer diameter Insulation 1,25 mm Outer diameter Insulation ± 5 % Shore hardness wire insulation ± 5 % Shore hardness wire insulation lead-free, cadmium-free, CFC-free, halogen-free, silicone-free Amount strands (wire) 42 Diameter of single wires 0,1 mm Conductor crosssection (wire) 0,34 mm² Material conductor wire Stranded copper wire, bare Conductor type (wire) stranded copper wire, bare Traversing distance (C-track) 5 m @ 25 °C horizontal Current load capacity (standard) to DIN VDE 0298-4 Current load capacity min. wire 6 A Electrical resistance line constant wire 7 Okm @ 20 °C Nominal voltage power AC max. 300 V AC withstand voltage power (wire - shield) 2 kV @ 60 s Min. operating temperature (skied) 2 kV @ 60 s Min. operating temperature (skied) 40 °C Max. operating temperature (Shore hardness jacket	90 ± 5 Shore A
Tolerance outer diameter (sheath)	Freedom from ingredients (jacket)	lead-free, cadmium-free, CFC-free, halogen-free, silicone-free
Material wire insulation PP Amount wires 3 Outer diameter insulation 1.25 mm Outer diameter tolerance core insulation ± 5 % Shore hardness wire insulation 70 ± 5 Shore D Ingredient freeness wire insulation lead-free, cadmium-free, CFC-free, halogen-free, silicone-free Amount strands (wire) 42 Diameter of single wires 0,1 mm Conductor crosssection (wire) 0,34 mm² Material conductor wire Stranded copper wire, bare Conductor type (wire) strand class 6 Taversing distance (C-track) 5 m @ 25 °C horizontal Current load capacity (standard) to DIN VDE 0298-4 Current load capacity (standard) to DIN VDE 0298-4 Current load capacity min. wire 6 A Electrical resistance line constant wire 57 Okm @ 20 °C Nominal voltage power (wire - shield) 2 kV @ 60 s Power frequency withstand voltage power (wire - shield) 2 kV @ 60 s AC withstand voltage power (wire - wire) 2 kV @ 60 s Min. operating temperature (slatic) -40 °C Max. operating temperature (mixed)	Outer-diameter (jacket)	5 mm
Amount wires 3 Outer diameter insulation 1,25 mm Outer diameter insulation ± 5 % Shore hardness wire insulation 70 ± 5 Shore D Ingredient freeness wire insulation lead-free, cadmium-free, CFC-free, halogen-free, silicone-free Amount strands (wire) 42 Diameter of single wires 0,1 mm Conductor crosssection (wire) 0,34 mm² Material conductor wire Stranded copper wire, bare Conductor ye (wire) stranded copper wire, bare Conductor vire Stranded copper wire, bare Conductor vire (wire) stranded copper wire, bare Conductor vire (wire) 5 tranded copper wire, bare Conductor wire Stranded copper wire, bare Conductor vire (wire) 5 tranded copper wire, bare Conductor vire (wire) 5 tranded copper wire, bare Conductor wire Stranded copper wire, bare Conductor wire 5 tranded copper wire, bare Conductor wire 5 tranded copper wire, bare Courrent load capacity (standard) to DIN VDE 0294-4 Current load capacity min. 5 true	Tolerance outer diameter (sheath)	± 5 %
Outer diameter insulation 1,25 mm Outer diameter tolerance core insulation ± 5 % Shore hardness wire insulation 70 ± 5 Shore D Ingredient freeness wire insulation lead-free, cadmium-free, CFC-free, halogen-free, silicone-free Amount strands (wire) 42 Diameter of single wires 0,1 mm Conductor crosssection (wire) 0,34 mm² Material conductor wire Stranded copper wire, bare Conductor type (wire) strand class 6 Traversing distance (C-track) 5 m@ 25 °C horizontal Current load capacity (standard) to DIN VE 0298-4 Current load capacity (standard) to DIN VE 0298-4 Current load capacity (wire-shield) 2 kV @ 60 s Nominal voltage power (wire-shield) 2 kV @ 60 s Nominal voltage power (wire-shield) 2 kV @ 60 s Power frequency withstand voltage power (wire-wire) 2 kV @ 60 s Min. operating temperature (static) 40 °C 90 °C @ 10000 h Operation Operating temperature (static) 40 °C 90 °C @ 10000 h Operation Operating temperature max. (dynamic) 25 °C Operating temperature (static) 80 °C / 90 °C @ 10000	Material wire insulation	PP
Outer diameter tolerance core insulation ± 5 % Shore hardness wire insulation 70 ± 5 Shore D Ingredient freeness wire insulation lead-free, cadmium-free, CFC-free, halogen-free, silicone-free Amount strands (wire) 42 Diameter of single wires 0,1 mm Conductor crosssection (wire) 0,34 mm² Material conductor wire Stranded copper wire, bare Conductor type (wire) strand class 6 Traversing distance (C-track) 5 m @ 25 °C horizontal Current load capacity (standard) to DIN VDE 0298-4 Current load capacity min. wire 6 A Electrical resistance line constant wire 57 Ωkm @ 20 °C Nominal voltage power AC max. 300 V AC withstand voltage power (wire - shield) 2 kV @ 60 s Power frequency withstand voltage power (wire - wire) 2 kV @ 60 s Min. operating temperature (fixed) 80 °C / 90 °C @ 10000 h Operation Max. operating temperature (fixed) 80 °C / 90 °C @ 10000 h Operation Flame resistance [EG 60332-22 UL 1581 § 1100 FT2 UL 1581 § 1090 chemical resistance Good, application-related testing Gasoline resistance <td>Amount wires</td> <td>3</td>	Amount wires	3
Shore hardness wire insulation 70 ± 5 Shore D Ingredient freeness wire insulation lead-free, cadmium-free, CFC-free, halogen-free, silicone-free Amount strands (wire) 42 Diameter of single wires 0,1 mm Conductor crosssection (wire) 0,34 mm² Material conductor wire Stranded copper wire, bare Conductor type (wire) strand class 6 Traversing distance (C-track) 5 m @ 25 °C horizontal Current load capacity (standard) to DIN VDE 0298-4 Current load capacity min. wire 6 A Electrical resistance line constant wire 57 Ω/km @ 20 °C Nominal voltage power AC max. 300 V AC withstand voltage power (wire - shield) 2 kV @ 60 s Power frequency withstand voltage power (wire - wire) 2 kV @ 60 s Min. operating temperature (static) -40 °C Max. operating temperature (fixed) 80 °C / 90 °C @ 10000 h Operation Clamperating temperature min. (dynamic) -25 °C Operating temperature max. (dynamic) 80 °C / 90 °C @ 10000 h Operation Flame resistance IEC 60332-2-2 LI L 1581 § 1100 FT2 UL 1581 § 1090 chemical resistance	Outer diameter insulation	1,25 mm
Ingredient freeness wire insulation lead-free, cadmium-free, CFC-free, halogen-free, silicone-free Amount strands (wire) 42 Diameter of single wires 0,1 mm Conductor crosssection (wire) 0,34 mm² Material conductor wire Stranded copper wire, bare Conductor type (wire) strand class 6 Traversing distance (C-track) 5 m @ 25 °C horizontal Current load capacity (standard) to DIN VDE 0298-4 Current load capacity (standard) to DIN VDE 0298-4 Current load capacity min. wire 6 A Electrical resistance line constant wire 57 Ω/km @ 20 °C Nominal voltage power RC max. 300 V AC withstand voltage power (wire - shield) 2 kV @ 60 s Power frequency withstand voltage power (wire - wire) 2 kV @ 60 s Min. operating temperature (static) -40 °C Max. operating temperature (fixed) 80 °C / 90 °C @ 10000 h Operation Operating temperature min. (dynamic) -25 °C Operating temperature max. (dynamic) 80 °C / 90 °C @ 10000 h Operation Flame resistance Good, application-related testing Gasoline resistance Good, application-related testing Bending radius (fixed) 5 x Outer diameter Bending radius (fixed) 5 x Outer diameter No. of torsion cycles 2 Min. Torsion speed 35 cycles/min	Outer diameter tolerance core insulation	± 5 %
Amount strands (wire) 42 Diameter of single wires 0,1 mm Conductor crosssection (wire) 0,34 mm² Material conductor wire Stranded copper wire, bare Conductor type (wire) strand class 6 Traversing distance (C-track) 5 m @ 25 °C horizontal Current load capacity (standard) to DIN VDE 0298-4 Current load capacity min. wire 6 A Electrical resistance line constant wire 57 Ω/km @ 20 °C Nominal voltage power AC max. 300 V AC withstand voltage power (wire - shield) 2 kV @ 60 s Power frequency withstand voltage power (wire - shield) 2 kV @ 60 s AC withstand voltage power (wire - wire) 2 kV @ 60 s Min. operating temperature (static) -40 °C Max. operating temperature (fixed) 80 °C / 90 °C @ 10000 h Operation Operating temperature min. (dynamic) -25 °C Operating temperature max. (dynamic	Shore hardness wire insulation	70 ± 5 Shore D
Diameter of single wires 0,1 mm Conductor crosssection (wire) 0,34 mm² Material conductor wire Stranded copper wire, bare Conductor type (wire) strand class 6 Traversing distance (C-track) 5 m @ 25 °C horizontal Current load capacity (standard) to DIN VDE 0298-4 Current load capacity min. wire 6 A Electrical resistance line constant wire 57 Ω/km @ 20 °C Nominal voltage power (wire - shield) 2 kV @ 60 s Power frequency withstand voltage power (wire - shield) 2 kV @ 60 s AC withstand voltage power (wire - wire) 2 kV @ 60 s Min. operating temperature (static) -40 °C Max. operating temperature (fixed) 80 °C / 90 °C @ 10000 h Operation Operating temperature min. (dynamic) -25 °C Operating temperature max. (dynamic) 80 °C / 90 °C @ 10000 h Operation Flame resistance IEC 60332-2-2 UL 1581 § 1100 FT2 UL 1581 § 1090 chemical resistance Good, application-related testing Gasoline resistance DIN EN 60811-404 Good, application-related testing Bending radius (fixed) 5 × Outer diameter Bending radius (fixed) 10 × Outer diameter Bending radius (foynamic) 10 × Outer diameter Bending radius (foynamic) 2 kMio. Torsion speed 35 cycles/min	Ingredient freeness wire insulation	lead-free, cadmium-free, CFC-free, halogen-free, silicone-free
Conductor crosssection (wire) Material conductor wire Stranded copper wire, bare Conductor type (wire) strand class 6 Traversing distance (C-track) 5 m @ 25 °C horizontal Current load capacity (standard) to DIN VDE 0298-4 Current load capacity min. wire 6 A Electrical resistance line constant wire 57 Ω/km @ 20 °C Nominal voltage power (wire - shield) 2 kV @ 60 s Power frequency withstand voltage power (wire - shield) AC withstand voltage power (wire - wire) 2 kV @ 60 s AC withstand voltage power (wire - wire) 40 °C Max. operating temperature (static) 40 °C Max. operating temperature (fixed) 80 °C / 90 °C @ 10000 h Operation Operating temperature min. (dynamic) -25 °C Operating temperature max. (dynamic) 80 °C / 90 °C @ 10000 h Operation Flame resistance 1EC 60332-2-2 UL 1581 § 1100 FT2 UL 1581 § 1090 chemical resistance Good, application-related testing Gasoline resistance DIN EN 60811-404 Good, application-related testing Bending radius (fixed) 5 x Outer diameter Bending radius (fixed) 5 x Outer diameter Bending radius (fixed) 5 x Outer diameter No. of torsion cycles 2 Mio. Torsion speed	Amount strands (wire)	42
Material conductor wire Stranded copper wire, bare Conductor type (wire) strand class 6 Traversing distance (C-track) 5 m @ 25 °C horizontal Current load capacity (standard) to DIN VDE 0298-4 Current load capacity min. wire 6 A Electrical resistance line constant wire 57 \(\Omega \text{tm} \) @ 20 °C Nominal voltage power AC max. 300 V AC withstand voltage power (wire - shield) 2 kV @ 60 s Power frequency withstand voltage power (wire - wire) 4 kV @ 60 s AC withstand voltage power (wire - wire) 4 kV @ 60 s Max. operating temperature (static) 40 °C Max. operating temperature (fixed) 80 °C / 90 °C @ 10000 h Operation Operating temperature min. (dynamic) -25 °C Operating temperature max. (dynamic) 80 °C / 90 °C @ 10000 h Operation Flame resistance 1EC 60332-2-2 UL 1581 § 1100 FT2 UL 1581 § 1090 chemical resistance Good, application-related testing Gasoline resistance DIN EN 60811-404 Good, application-related testing Bending radius (fixed) 5 x Outer diameter No. of torsion cycles 2 Mio. Torsion speed 35 cycles/min	Diameter of single wires	0,1 mm
Conductor type (wire) strand class 6 Traversing distance (C-track) 5 m @ 25 °C horizontal Current load capacity (standard) to DIN VDE 0298-4 Current load capacity min. wire 6 A Electrical resistance line constant wire 57 \(\Omega \text{VM} \) @ 20 °C Nominal voltage power AC max. 300 V AC withstand voltage power (wire - shield) 2 kV @ 60 s Power frequency withstand voltage power (wire - wire) 2 kV @ 60 s AC withstand voltage power (wire - wire) 2 kV @ 60 s Min. operating temperature (static) 40 °C Max. operating temperature (fixed) 80 °C / 90 °C @ 10000 h Operation Operating temperature min. (dynamic) 25 °C Operating temperature max. (dynamic) 80 °C / 90 °C @ 10000 h Operation Flame resistance IEC 60332-2-2 UL 1581 § 1100 FT2 UL 1581 § 1090 chemical resistance Good, application-related testing Oil resistance DIN EN 60811-404 Good, application-related testing Oil resistance DIN EN 60811-404 Good, application-related testing Bending radius (fixed) 5 x Outer diameter Bending radius (dynamic) 10 x Outer diameter No. of torsion cycles 2 Mio. Torsion speed 35 cycles/min	Conductor crosssection (wire)	0,34 mm ²
Traversing distance (C-track) 5 m @ 25 °C horizontal Current load capacity (standard) to DIN VDE 0298-4 Current load capacity min. wire 6 A Electrical resistance line constant wire 57 Ω/km @ 20 °C Nominal voltage power AC max. 300 V AC withstand voltage power (wire - shield) 2 kV @ 60 s Power frequency withstand voltage power (wire - shield) 2 kV @ 60 s AC withstand voltage power (wire - wire) 2 kV @ 60 s AC withstand voltage power (wire - wire) 2 kV @ 60 s Min. operating temperature (static) -40 °C Max. operating temperature (fixed) 80 °C / 90 °C @ 10000 h Operation Operating temperature max. (dynamic) -25 °C Operating temperature max. (dynamic) 80 °C / 90 °C @ 10000 h Operation Elec 60332-2-2 UL 1581 § 1100 FT2 UL 1581 § 1090 chemical resistance Good, application-related testing Gasoline resistance Good, application-related testing Oil resistance DIN EN 60811-404 Good, application-related testing Bending radius (fixed) 5 x Outer diameter Bending radius (dynamic) 10 x Outer diameter No. of torsion cycles 2 Mio. Torsion speed 35 cycles/min	Material conductor wire	Stranded copper wire, bare
Current load capacity (standard) to DIN VDE 0298-4 Current load capacity min. wire 6 A Electrical resistance line constant wire 57 Ω/km @ 20 °C Nominal voltage power AC max. 300 V AC withstand voltage power (wire - shield) 2 kV @ 60 s Power frequency withstand voltage power (wire - wire) 2 kV @ 60 s AC withstand voltage power (wire - wire) 2 kV @ 60 s Min. operating temperature (static) -40 °C Max. operating temperature (fixed) 80 °C / 90 °C @ 10000 h Operation Operating temperature min. (dynamic) -25 °C Operating temperature max. (dynamic) 80 °C / 90 °C @ 10000 h Operation Flame resistance IEC 60332-2-2 UL 1581 § 1100 FT2 UL 1581 § 1090 chemical resistance Good, application-related testing Gasoline resistance DIN EN 60811-404 Good, application-related testing Bending radius (fixed) 5 x Outer diameter Bending radius (dynamic) 10 x Outer diameter No. of torsion cycles 2 Mio. Torsion speed 35 cycles/min	Conductor type (wire)	strand class 6
Current load capacity min. wire 6 A Electrical resistance line constant wire 57 Ω/km @ 20 °C Nominal voltage power AC max. 300 V AC withstand voltage power (wire - shield) 2 kV @ 60 s Power frequency withstand voltage power (wire - wire) 2 kV @ 60 s AC withstand voltage power (wire - wire) 2 kV @ 60 s Min. operating temperature (static) -40 °C Max. operating temperature (fixed) 80 °C / 90 °C @ 10000 h Operation Operating temperature min. (dynamic) -25 °C Operating temperature max. (dynamic) 80 °C / 90 °C @ 10000 h Operation Flame resistance IEC 60332-2-2 UL 1581 § 1100 FT2 UL 1581 § 1090 chemical resistance Good, application-related testing Gasoline resistance Good, application-related testing Gil resistance DIN EN 60811-404 Good, application-related testing Bending radius (fixed) 5 x Outer diameter Bending radius (dynamic) 10 x Outer diameter No. of torsion cycles 2 Mio. Torsion speed 35 cycles/min	Traversing distance (C-track)	5 m @ 25 °C horizontal
Electrical resistance line constant wire 57 Ω/km @ 20 °C Nominal voltage power AC max. 300 V AC withstand voltage power (wire - shield) 2 kV @ 60 s Power frequency withstand voltage power (wire - jacket) 2 kV @ 60 s AC withstand voltage power (wire - wire) 2 kV @ 60 s Min. operating temperature (static) -40 °C Max. operating temperature (fixed) 80 °C / 90 °C @ 10000 h Operation Operating temperature min. (dynamic) -25 °C Operating temperature max. (dynamic) 80 °C / 90 °C @ 10000 h Operation Flame resistance IEC 60332-2-2 UL 1581 § 1100 FT2 UL 1581 § 1090 chemical resistance Good, application-related testing Gasoline resistance Good, application-related testing Oil resistance DIN EN 60811-404 Good, application-related testing Bending radius (fixed) 5 x Outer diameter Bending radius (dynamic) 10 x Outer diameter No. of torsion speed 35 cycles/min	Current load capacity (standard)	to DIN VDE 0298-4
Nominal voltage power AC max. 300 V AC withstand voltage power (wire - shield) 2 kV @ 60 s Power frequency withstand voltage power (wire - jacket) 2 kV @ 60 s AC withstand voltage power (wire - wire) 2 kV @ 60 s Min. operating temperature (static) -40 °C Max. operating temperature (fixed) 80 °C / 90 °C @ 10000 h Operation Operating temperature min. (dynamic) -25 °C Operating temperature max. (dynamic) 80 °C / 90 °C @ 10000 h Operation Flame resistance IEC 60332-2-2 UL 1581 § 1100 FT2 UL 1581 § 1090 chemical resistance Good, application-related testing Gasoline resistance DIN EN 60811-404 Good, application-related testing Bending radius (fixed) 5 x Outer diameter Bending radius (dynamic) 10 x Outer diameter No. of torsion cycles 2 Mio. Torsion speed 35 cycles/min	Current load capacity min. wire	6 A
AC withstand voltage power (wire - shield) 2 kV @ 60 s Power frequency withstand voltage power (wire - shield) 2 kV @ 60 s AC withstand voltage power (wire - wire) 2 kV @ 60 s Min. operating temperature (static) -40 °C Max. operating temperature (fixed) 80 °C / 90 °C @ 10000 h Operation Operating temperature min. (dynamic) -25 °C Operating temperature max. (dynamic) 80 °C / 90 °C @ 10000 h Operation Flame resistance IEC 60332-2-2 UL 1581 § 1100 FT2 UL 1581 § 1090 chemical resistance Good, application-related testing Gasoline resistance DIN EN 60811-404 Good, application-related testing Bending radius (fixed) 5 x Outer diameter Bending radius (dynamic) 10 x Outer diameter No. of torsion cycles 2 Mio. Torsion speed 35 cycles/min	Electrical resistance line constant wire	57 Ω/km @ 20 °C
Power frequency withstand voltage power (wire - piacket) AC withstand voltage power (wire - wire) 2 kV @ 60 s Min. operating temperature (static) 40 °C Max. operating temperature (fixed) 80 °C / 90 °C @ 10000 h Operation Operating temperature min. (dynamic) -25 °C Operating temperature max. (dynamic) 80 °C / 90 °C @ 10000 h Operation Flame resistance IEC 60332-2-2 UL 1581 § 1100 FT2 UL 1581 § 1090 chemical resistance Good, application-related testing Gasoline resistance Oil resistance DIN EN 60811-404 Good, application-related testing Bending radius (fixed) 5 × Outer diameter Bending radius (dynamic) 10 × Outer diameter No. of torsion cycles 2 Mio. Torsion speed	Nominal voltage power AC max.	300 V
(wire - jacket) AC withstand voltage power (wire - wire) 2 kV @ 60 s Min. operating temperature (static) 40 °C Max. operating temperature (fixed) 80 °C / 90 °C @ 10000 h Operation Operating temperature min. (dynamic) -25 °C Operating temperature max. (dynamic) 80 °C / 90 °C @ 10000 h Operation Flame resistance IEC 60332-2-2 UL 1581 § 1100 FT2 UL 1581 § 1090 chemical resistance Good, application-related testing Gasoline resistance Good, application-related testing Oil resistance DIN EN 60811-404 Good, application-related testing Bending radius (fixed) 5 x Outer diameter Bending radius (dynamic) 10 x Outer diameter No. of torsion cycles 2 Mio. Torsion speed	AC withstand voltage power (wire - shield)	2 kV @ 60 s
Min. operating temperature (static) Max. operating temperature (fixed) 80 °C / 90 °C @ 10000 h Operation Operating temperature min. (dynamic) -25 °C Operating temperature max. (dynamic) 80 °C / 90 °C @ 10000 h Operation Flame resistance IEC 60332-2-2 UL 1581 § 1100 FT2 UL 1581 § 1090 chemical resistance Good, application-related testing Gasoline resistance Good, application-related testing Oil resistance DIN EN 60811-404 Good, application-related testing Bending radius (fixed) 5 x Outer diameter Bending radius (dynamic) 10 x Outer diameter No. of torsion cycles 2 Mio. Torsion speed 35 cycles/min		2 kV @ 60 s
Max. operating temperature (fixed) Operating temperature min. (dynamic) -25 °C Operating temperature max. (dynamic) 80 °C / 90 °C @ 10000 h Operation Flame resistance IEC 60332-2-2 UL 1581 § 1100 FT2 UL 1581 § 1090 chemical resistance Good, application-related testing Gasoline resistance Oil resistance DIN EN 60811-404 Good, application-related testing Bending radius (fixed) 5 × Outer diameter Bending radius (dynamic) 10 × Outer diameter No. of torsion cycles 2 Mio. Torsion speed 35 cycles/min	AC withstand voltage power (wire - wire)	2 kV @ 60 s
Max. operating temperature (fixed) Operating temperature min. (dynamic) -25 °C Operating temperature max. (dynamic) 80 °C / 90 °C @ 10000 h Operation Flame resistance IEC 60332-2-2 UL 1581 § 1100 FT2 UL 1581 § 1090 chemical resistance Good, application-related testing Gasoline resistance Oil resistance DIN EN 60811-404 Good, application-related testing Bending radius (fixed) 5 × Outer diameter Bending radius (dynamic) 10 × Outer diameter No. of torsion cycles 2 Mio. Torsion speed 35 cycles/min		-40 °C
Operating temperature max. (dynamic) 80 °C / 90 °C @ 10000 h Operation Flame resistance IEC 60332-2-2 UL 1581 § 1100 FT2 UL 1581 § 1090 chemical resistance Good, application-related testing Gasoline resistance Good, application-related testing Oil resistance DIN EN 60811-404 Good, application-related testing Bending radius (fixed) 5 x Outer diameter Bending radius (dynamic) 10 x Outer diameter No. of torsion cycles 2 Mio. Torsion speed 35 cycles/min		80 °C / 90 °C @ 10000 h Operation
Flame resistance IEC 60332-2-2 UL 1581 § 1100 FT2 UL 1581 § 1090 chemical resistance Good, application-related testing Gasoline resistance Good, application-related testing Oil resistance DIN EN 60811-404 Good, application-related testing Bending radius (fixed) 5 x Outer diameter Bending radius (dynamic) 10 x Outer diameter No. of torsion cycles 2 Mio. Torsion speed 35 cycles/min	Operating temperature min. (dynamic)	-25 °C
chemical resistance Good, application-related testing Gasoline resistance Good, application-related testing Oil resistance DIN EN 60811-404 Good, application-related testing Bending radius (fixed) 5 x Outer diameter Bending radius (dynamic) 10 x Outer diameter No. of torsion cycles 2 Mio. Torsion speed 35 cycles/min	Operating temperature max. (dynamic)	80 °C / 90 °C @ 10000 h Operation
Gasoline resistance Good, application-related testing Oil resistance DIN EN 60811-404 Good, application-related testing Bending radius (fixed) 5 x Outer diameter Bending radius (dynamic) 10 x Outer diameter No. of torsion cycles 2 Mio. Torsion speed 35 cycles/min	Flame resistance	IEC 60332-2-2 UL 1581 § 1100 FT2 UL 1581 § 1090
Oil resistance DIN EN 60811-404 Good, application-related testing Bending radius (fixed) 5 x Outer diameter Bending radius (dynamic) 10 x Outer diameter No. of torsion cycles 2 Mio. Torsion speed 35 cycles/min	chemical resistance	Good, application-related testing
Bending radius (fixed) 5 x Outer diameter Bending radius (dynamic) 10 x Outer diameter No. of torsion cycles 2 Mio. Torsion speed 35 cycles/min	Gasoline resistance	Good, application-related testing
Bending radius (dynamic) 10 x Outer diameter No. of torsion cycles 2 Mio. Torsion speed 35 cycles/min	Oil resistance	DIN EN 60811-404 Good, application-related testing
Bending radius (dynamic) 10 x Outer diameter No. of torsion cycles 2 Mio. Torsion speed 35 cycles/min	Bending radius (fixed)	5 x Outer diameter
Torsion speed 35 cycles/min	Bending radius (dynamic)	10 x Outer diameter
Torsion speed 35 cycles/min	No. of torsion cycles	2 Mio.
		35 cycles/min
	Torsion stress	± 30 °/m