

M12 male 90° A-cod. with cable shielded

PUR 5x0.34 shielded gy UL/CSA+drag ch. 10m

Male 90° M12, 5-pole shielded A-coded

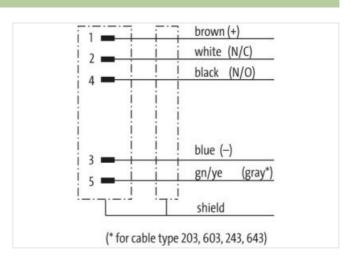
Plastic housings with good resistance against chemicals and oils.

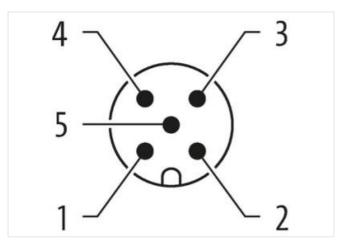
The resistance to aggressive media should be individually tested for your application. Further details on request. Further cable lengths on request.

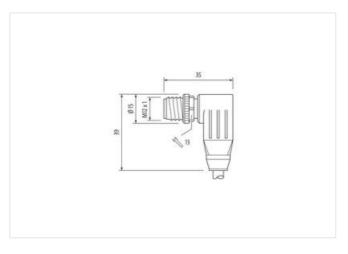
Link to Product

Illustration









Product may differ from Image













Cable length

10 m

Side 1

Tightening torque

0,6 Nm



stay	connected

Mounting method	inserted, screwed
Coating contact	gold plated
Family construction form	M12
Thread	M12 x 1
Coding	A
Material contact	Copper alloy
Material	PUR
Width across flats	SW13
Degree of protection (EN IEC 60529)	IP65, IP66K, IP67
Side 2	
Coating contact	gold plated
Commercial data	
ECLASS-6.0	27279218
ECLASS-7.0	27279218
ECLASS-8.0	27279218
ECLASS-9.0	27060311
ECLASS-10.1	27060311
ECLASS-11.1	27060311
ECLASS-12.0	27060311
ETIM-5.0	EC001855
customs tariff number	85444290
GTIN	4048879728911
Packaging unit	1
Electrical data Supply	
Operating voltage AC max.	60 V
Operating voltage DC max.	60 V
Operating voltage AC (UL-listed)	30 V
Operating voltage DC (UL-listed)	30 V
Current operating per contact max.	4 A
Installation Connection	
Mounting set	M12 x 1
Device protection Electrical	
Additional condition protection degree	inserted, screwed
Pollution Degree	3
Rated surge voltage	1,5 kV
Material group (IEC 60664-1)	19 17
	·
Mechanical data Material data	AP-d-sh-d
Coating locking	Nickeled
Coating of fitting	nickel plated
Locking material Material screw connection	Zinc die casting
	Zinc die-casting
Mechanical data Mounting data	inserted seround Shaking protection
Mounting method	inserted, screwed, Shaking protection
Environmental characteristics Climatic	
Operating temperature min.	-25 °C
Operating temperature max.	85 °C
Additional condition temperature range	depending on cable quality
Conformity	
Product standard	DIN EN 61076-2-101 (M12)
Installation Cable	



stay connected

gray cURus 1 5 wires around Core filler twisted copper braid, tinned 80 % Fleece, Foil yes brown, black, blue, white, green-yellow
cURus 1 5 wires around Core filler twisted copper braid, tinned 80 % Fleece, Foil yes brown, black, blue, white, green-yellow
1 5 wires around Core filler twisted copper braid, tinned 80 % Fleece, Foil yes brown, black, blue, white, green-yellow
5 wires around Core filler twisted copper braid, tinned 80 % Fleece, Foil yes brown, black, blue, white, green-yellow
copper braid, tinned 80 % Fleece, Foil yes brown, black, blue, white, green-yellow
80 % Fleece, Foil yes brown, black, blue, white, green-yellow
Fleece, Foil yes brown, black, blue, white, green-yellow
yes brown, black, blue, white, green-yellow
brown, black, blue, white, green-yellow
- · ·
5 Mio. @ 25 °C
57,2 g/m
PUR
90 ± 5 Shore A
lead-free, cadmium-free, CFC-free, halogen-free, silicone-free
5,6 mm
±5%
PP
5
1.25 mm
±5%
70 ± 5 Shore D
lead-free, cadmium-free, CFC-free, halogen-free, silicone-free
42
0.1 mm
0,34 mm ²
Stranded copper wire, bare
strand class 6
5 m @ 25 °C horizontal
to DIN VDE 0298-4
4.5 A
57 Ω/km @ 20 °C
300 V
2 kV @ 60 s
2 kV @ 60 s
2 kV @ 60 s
-40 °C
80 °C / 90 °C @ 10000 h Operation
-25 °C
80 °C / 90 °C @ 10000 h Operation
IEC 60332-2-2 UL 1581 § 1100 FT2 UL 1581 § 1090
Good, application-related testing
Good, application-related testing
Good, application-related testing DIN EN 60811-404
5 x Outer diameter
10 x Outer diameter
2 Mio.
35 cycles/min ± 30 °/m