

M12 male 0° A-cod. with cable shielded

PVC 4x0.34 shielded gy 15m

Male straight M12, 4-pole A-coded shielded

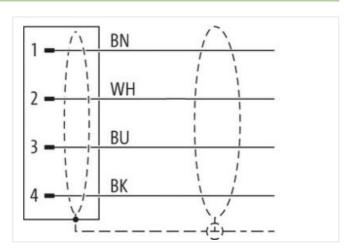
Plastic housings with good resistance against chemicals and oils.

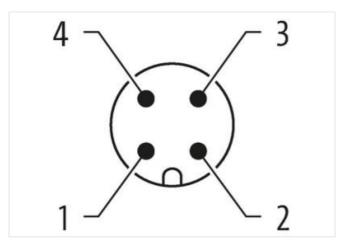
The resistance to aggressive media should be individually tested for your application. Further details on request. Further cable lengths on request.

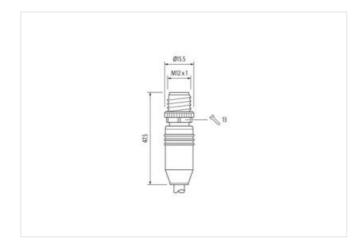
Link to Product

Illustration









Product may differ from Image









Cable length

15 m

Side 1

Tightening torque

0,6 Nm

The information in this Product-PDF has been compiled with the utmost care.

Liability for the correctness completeness and topicality of the information is restricted to gross negligence. Version: 2024-05-07



stay connected

Mounting method	inserted, screwed
Mounting method	,
Coating contact	gold plated
Family construction form Thread	M12
	M12 x 1
Coding	A Company allow
Material contact Material	Copper alloy PUR
No. of poles Width across flats	\$W13
Degree of protection (EN IEC 60529)	IP65, IP66K, IP67
Side 2	1703, 1700N, 1707
Stripping length (jacket)	20 mm
Coating contact	gold plated
	goto piated
Commercial data	
ECLASS-6.0	27279218
ECLASS-6.1	27279218
ECLASS-7.0	27279218
ECLASS-8.0	27279218
ECLASS-9.0	27060311
ECLASS-10.1	27060311
ECLASS-11.1	27060311
ECLASS-12.0	27060311
ETIM-5.0	EC001855
customs tariff number GTIN	85444290
Packaging unit	4048879324007
	'
Electrical data Supply	
Operating voltage AC max.	60 V
Operating voltage DC max.	60 V
Current operating per contact max.	4 A
Diagnostics	
Status indication LED	no
Installation Connection	
Stripping length (jacket)	20 mm
Mounting set	M12 x 1
Device protection Electrical	
Additional condition protection degree	inserted, screwed
Pollution Degree	3
Rated surge voltage	1,5 kV
Material group (IEC 60664-1)	I
Mechanical data Material data	
Coating locking	Nickeled
Coating of fitting	nickel plated
Locking material	Zinc die-casting
Material screw connection	Zinc die-casting
Mechanical data Mounting data	
Mounting method	inserted, screwed, Shaking protection
	inserted, screwed, Shaking protection
Mounting method	inserted, screwed, Shaking protection -25 °C
Mounting method Environmental characteristics Climatic	

The information in this Product-PDF has been compiled with the utmost care. Liability for the correctness completeness and topicality of the information is restricted to gross negligence. Version: 2024-05-07



stay connected

Important installation notes	
Note on strain relief	Protect the connectors by suitable measures from mechanical loads, e.g. by the usage of cable ties.
Note on bending radius	Attention: Observe the permissible bending radii when laying cables, as the IP protection class can be endangered by excessive bending forces.
Conformity	
Product standard	DIN EN 61076-2-101 (M12)
Installation Cable	
·	000
Cable identification	330
Jacket Color	gray 1
Amount stranding Stranding	4 wires twisted
Stranding factor min.	74 mm
Stranding factor max.	74 mm
Cable shielding (type)	
Cable shielding (type)	copper braid, tinned 85 %
Sanding (coverage)	Fleece, Foil
wire arrangement	brown, black, blue, white
Cable weigth	53,9 g/m
Sable weigth Material jacket	PVC
Shore hardness jacket	85 Shore A
Freedom from ingredients (jacket)	lead-free, cadmium-free, CFC-free
Outer-diameter (jacket)	5.9 mm
	· · · · · · · · · · · · · · · · · · ·
Folerance outer diameter (sheath) Material wire insulation	± 5 % PVC
Amount wires	4
Outer diameter insulation	1,4 mm ± 5 %
Outer diameter tolerance core insulation	
Shore hardness wire insulation ngredient freeness wire insulation	85 Shore A
	lead-free, cadmium-free, CFC-free 42
Amount strands (wire) Diameter of single wires	·
Conductor crosssection (wire)	0,1 mm 0.34 mm ²
, ,	· · · · · · · · · · · · · · · · · · ·
Material conductor wire	Stranded copper wire, bare
Conductor type (wire)	strand class 6
Max. rated voltage (conductor - conductor)	500 V
Max. rated voltage (conductor - ground)	300 V
Current load capacity (standard)	to DIN VDE 0298-4
Current load capacity min. wire	4,8 A
Electrical resistance line constant wire	57 Ω/km @ 20 °C
AC withstand voltage (wire - wire) Power frequency withstand voltage (wire -	1,5 kV @ 60 s 1,5 kV @ 60 s
acket) AC withstand voltage (wire - shield)	1,5 kV @ 60 s
Min. operating temperature (static)	-30 °C
Max. operating temperature (static) Max. operating temperature (fixed)	-30 °C
, ,	
Operating temperature min. (dynamic)	-5 °C
Operating temperature max. (dynamic)	70 °C
Flame resistance	UL 1581 § 1100 FT2 IEC 60332-2-2 UL 1581 § 1090
chemical resistance	Good, application-related testing
Gasoline resistance	Good, application-related testing
Oil resistance	Good, application-related testing DIN EN 60811-404
Bending radius (fixed)	5 x Outer diameter