

## M12 female 90° A-cod. with cable LED

PUR 5x0.34 ye UL/CSA 25m

## **⚠ NOTICE ⚠** PRODUCT IS DISCONTINUED. PLEASE HAVE A LOOK AT THE ALTERNATIVE PRODUCTS.

Female 90° M12, 5-pole 3× LED (PNP)

Art-No. 7005 - M12 Lite - (plastic hexagonal screw) on request

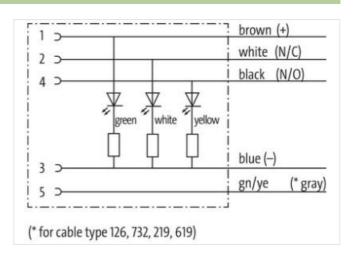
Plastic housings with good resistance against chemicals and oils.

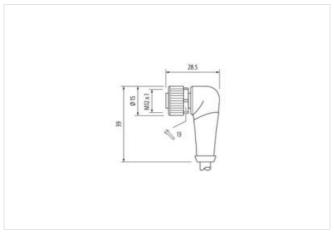
The resistance to aggressive media should be individually tested for your application. Further details on request. Further cable lengths on request.

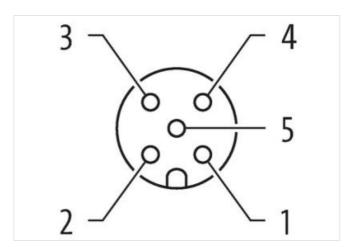
## **Link to Product**

## Illustration









Product may differ from Image













stay connected

| Cable length                              | 25 m                                  |
|---|---------------------------------------|
| Side 1                                    |                                       |
| Tightening torque                         | 0,6 Nm                                |
| Mounting method                           | inserted, screwed                     |
| Family construction form                  | M12                                   |
| Thread                                    | M12 x 1                               |
| suitable for corrugated tube (internal Ø) | 10 mm                                 |
| Coding                                    | A                                     |
| Material                                  | PUR                                   |
| Width across flats                        | SW13                                  |
| Degree of protection (EN IEC 60529)       | IP65, IP66K, IP67                     |
| Commercial data                           |                                       |
| ECLASS-6.0                                | 27279218                              |
| ECLASS-6.1                                | 27279218                              |
| ECLASS-7.0                                | 27279218                              |
| ECLASS-8.0                                | 27279218                              |
| ECLASS-9.0                                | 27060311                              |
| ECLASS-10.1                               | 27060311                              |
| ECLASS-11.1                               | 27060311                              |
| ECLASS-12.0                               | 27060311                              |
| ETIM-5.0                                  | EC001855                              |
| customs tariff number                     | 85444290                              |
| GTIN                                      | 4048879820134                         |
| Packaging unit                            | 1                                     |
| Electrical data   Supply                  |                                       |
| Operating voltage DC                      | 24 V                                  |
| Operating voltage DC min.                 | 18 V                                  |
| Operating voltage DC max.                 | 30 V                                  |
| Operating voltage DC max. (UL-listed)     | 30 V                                  |
| Current operating per contact max.        | 4 A                                   |
| Diagnostics                               |                                       |
| Status indication LED                     | green, white, yellow                  |
| Installation   Connection                 |                                       |
| Mounting set                              | M12 x 1                               |
| Device protection   Electrical            |                                       |
|   | incorted paraulad                     |
| Additional condition protection degree    | inserted, screwed 3                   |
| Pollution Degree  Rated surge voltage     | 0.8 kV                                |
| Material group (IEC 60664-1)              | 0,0 KV                                |
|   | •                                     |
| Mechanical data   Material data           |                                       |
| Coating locking                           | Nickeled                              |
| Coating of fitting                        | nickel plated                         |
| Locking material                          | Zinc die-casting                      |
| Material screw connection                 | Zinc die-casting                      |
| Mechanical data   Mounting data           |                                       |
| Mounting method                           | inserted, screwed, Shaking protection |
| Environmental characteristics   Climatic  |                                       |
| Operating temperature min.                | -25 °C                                |
| Operating temperature max.                | 85 °C                                 |
| Additional condition temperature range    | depending on cable quality            |



stay connected

| Conformity   |  |
|--|--|
| •  | DIN EN 61076-2-101 (M12)                                       |
| Product standard   | DIV LIV 01070-2-101 (WI12)                                     |
| Installation   Cable   |  |
| Cable identification   | 834  |
| Jacket Color   | blue   |
| Type of Certificate  | cURus  |
| Amount stranding   | 1  |
| Stranding  | 2 wires twisted  |
| Amount stranding (type 2)  | 1  |
| Stranding (type 2)   | 2 Stranded joints twisted                                      |
| Cable shielding (type)   | copper braid, tinned   |
| Cable shielding (coverage)   | 65 %   |
| Banding  | Foil   |
| Drain wire (cross-section)   | 22 AWG   |
| wire arrangement   | (white, blue), (black, red)                                    |
| No. of bending cycles (C-track)  | 1 Mio.   |
| Cable weigth   | 63,12 g/m  |
| Material jacket  | PUR  |
| Shore hardness jacket  | 90 ± 5 Shore A   |
| Freedom from ingredients (jacket)                                      | lead-free, cadmium-free, CFC-free, halogen-free, silicone-free |
| Outer-diameter (jacket)  | 6,9 mm   |
| Tolerance outer diameter (sheath)                                      | ±5%  |
| Material wire insulation   | PE   |
| Amount wires   | 2  |
| Outer diameter insulation  | 2,1 mm   |
| Outer diameter tolerance core insulation                               | ±5%  |
| Shore hardness wire insulation   | 64 ± 5 Shore D   |
| Ingredient freeness wire insulation                                    | lead-free, CFC-free, halogen-free                              |
| Amount strands (wire)  | 19   |
| Diameter of single wires   | 24 AWG   |
| Conductor crosssection (wire)  | 24 AWG   |
| Drain wire (cross-section)   | 22 AWG   |
| Material conductor wire  | copper stranded wire, tinned                                   |
|  |  |
| Electrical function wire   | Data PE  |
| Material wire insulation (Data)  Outer diameter wire insulation (Data) | 1.5 mm   |
|  | •  |
| Tolerance outer diameter wire insulation (data)                        |  |
| Ingredient freeness wire insulation (Data)                             | lead-free, CFC-free, halogen-free                              |
| Amount wires (Data)  | 2  |
| Amount strands wire (Data)   | 19   |
| Diameter of single wires (Data)  | 22 AWG   |
| Conductor crosssection wire (Data)                                     | 22 AWG   |
| Material conductor wire (Data)   | copper stranded wire, tinned                                   |
| Electrical function wire (data)  | Power  |
| Traversing distance (C-track)  | 5 m  |
| Current load capacity (standard)                                       | to DIN VDE 0298-4  |
| Current load capacity min. wire  | 4,5 A  |
| Current load capacity min. Wire (Data)                                 | 6 A  |
| Electrical function wire   | Data   |
| Electrical function wire (data)  | Power  |
| Characteristic impedance   | 120 Ω ± 10 % @ 1 MHz   |
| Electrical resistance line constant wire                               | 78 Ω/km  |
|  |  |



| Nominal voltage power AC max.              | 300 V  |
|--|--|
| Electric capacitance (power)               | 40000 pF/km  |
| AC withstand voltage power (wire - shield) | 2 kV @ 60 s  |
| AC withstand voltage power (wire - wire)   | 2 kV @ 60 s  |
| Min. operating temperature (static)        | -40 °C   |
| Max. operating temperature (fixed)         | 80 °C  |
| Operating temperature min. (dynamic)       | -30 °C   |
| Operating temperature max. (dynamic)       | 70 °C  |
| Flame resistance                           | UL 1581 § 1100 FT2   UL 1581 § 1090   IEC 60332-2-2  |
| chemical resistance                        | Good, application-related testing                    |
| Gasoline resistance                        | Good, application-related testing                    |
| Oil resistance                             | Good, application-related testing   DIN EN 60811-404 |
| Bending radius (installation)              | x Outer diameter                                     |
| Bending radius (fixed)                     | 6 x Outer diameter                                   |
| Bending radius (dynamic)                   | 10 x Outer diameter                                  |
| No. of torsion cycles                      | 2 Mio.   |
| Torsion speed                              | 35 cycles/min  |
| Torsion stress                             | ± 30 °/m   |