

M12 female 90° A-cod. with cable LED

PVC 5x0.34 ye UL/CSA 1.5m

Female 90° M12, 5-pole 3× LED (PNP)

Art-No. 7005 - M12 Lite - (plastic hexagonal screw) on request

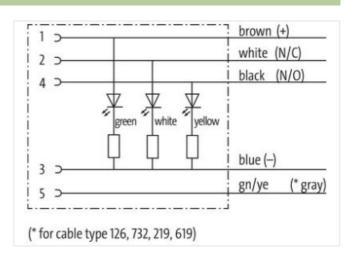
Plastic housings with good resistance against chemicals and oils.

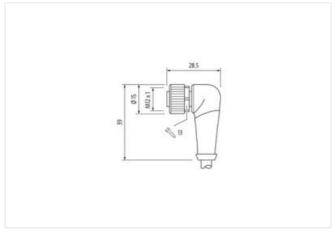
The resistance to aggressive media should be individually tested for your application. Further details on request. Further cable lengths on request.

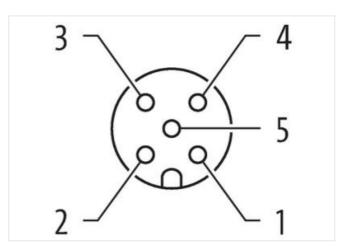
Link to Product

Illustration









Product may differ from Image











Cable length

1,5 m

Side 1

Tightening torque

0,6 Nm

The information in this Product-PDF has been compiled with the utmost care.

Liability for the correctness completeness and topicality of the information is restricted to gross negligence. Version: 2024-05-08



stay connected

Mounting method	inserted, screwed
Family construction form	M12
Thread	M12 x 1
suitable for corrugated tube (internal Ø)	10 mm
Coding	A
Material	PUR
Width across flats	SW13
Degree of protection (EN IEC 60529)	IP65, IP66K, IP67
Commercial data	
ECLASS-6.0	27279218
ECLASS-6.1	27279218
ECLASS-7.0	27279218
ECLASS-8.0	27279218
ECLASS-9.0	27060311
ECLASS-10.1	27060311
ECLASS-11.1	27060311
ECLASS-12.0	27060311
ETIM-5.0	EC001855
customs tariff number	85444290
GTIN	4048879202480
Packaging unit	1
Electrical data Supply	
Operating voltage DC	24 V
Operating voltage DC min.	18 V
Operating voltage DC max.	30 V
Operating voltage DC max. (UL-listed)	30 V
Current operating per contact max.	4 A
Diagnostics	
Status indication LED	green, white, yellow
Installation Connection	g ,, ,
Mounting set	M12 x 1
-	IVII Z X I
Device protection Electrical	
Additional condition protection degree	inserted, screwed
Pollution Degree	3
Rated surge voltage	0,8 kV
Material group (IEC 60664-1)	
Mechanical data Material data	
Coating locking	Nickeled
Coating of fitting	nickel plated
Locking material	Zinc die-casting
Material screw connection	Zinc die-casting
Mechanical data Mounting data	
Mounting method	inserted, screwed, Shaking protection
Environmental characteristics Climatic	
Operating temperature min.	-25 °C
Operating temperature max.	85 °C
Additional condition temperature range	depending on cable quality
Important installation notes	
Note on strain relief	Protect the connectors by suitable measures from mechanical loads, e.g. by the usage of cable ties.
	Attention: Observe the permissible bending radii when laying cables, as the IP protection class can be
Note on bending radius	endangered by excessive bending forces.



stay connected

Conformity Product standard DIN EN 61076-2-101 (M12) Installation Cable Cable identification 015 Cable Type 1 Jacket Color yellow Type of Certificate cURus Amount stranding 1	
Cable identification 015 Cable Type 1 Jacket Color yellow Type of Certificate cURus	
Cable identification 015 Cable Type 1 Jacket Color yellow Type of Certificate cURus	
Cable Type 1 Jacket Color yellow Type of Certificate cURus	
Jacket Color yellow Type of Certificate cURus	
Type of Certificate cURus	
Stranding 5 wires around Core filler twisted	
Filler yes	
wire arrangement brown, black, blue, white, green-yellow	
Cable weigth 48,4 g/m	
Material jacket PVC	
Shore hardness jacket 85 ± 5 Shore A	
Freedom from ingredients (jacket) lead-free, cadmium-free, CFC-free, silicone-free	
Outer-diameter (jacket) 5,2 mm	
Tolerance outer diameter (sheath) ± 5 %	
Material wire insulation PVC	
Amount wires 5	
Outer diameter insulation 1,25 mm	
Outer diameter tolerance core insulation $\pm 5 \%$	
Shore hardness wire insulation 45 ± 5 Shore D	
Material properties wire insulation good machinability	
Ingredient freeness wire insulation lead-free, cadmium-free, CFC-free, silicone-free	
Amount strands (wire) 19	
Diameter of single wires 0,15 mm	
Conductor crosssection (wire) 0,34 mm ²	
Material conductor wire Stranded copper wire, bare	
Conductor type (wire) Strand class 5	
Nominal voltage AC max. 300 V	
Current load capacity (standard) to DIN VDE 0298-4	
Current load capacity min. wire 4,5 A	
Electrical resistance line constant wire 57 Ω/km @ 20 °C	
AC withstand voltage (wire - wire) 2 kV @ 60 s Power frequency withstand voltage (wire - jacket) 2 kV @ 60 s	
Min. operating temperature (static) -30 °C	
Max. operating temperature (fixed) 80 °C	
Operating temperature min. (dynamic) -5 °C	
Operating temperature max. (dynamic) 80 °C	
Flame resistance UL 1581 § 1100 FT2 UL 1581 § 1090 IEC 60332-2-2	
chemical resistance Good, application-related testing	
Gasoline resistance Good, application-related testing	
Oil resistance DIN EN 60811-404 Good, application-related testing	
Oil resistance DIN EN 60811-404 Good, application-related testing Bending radius (fixed) 5 x Outer diameter	