

M12 female 90° A-cod. with cable

PUR 4x0.34 bk UL/CSA+robot+drag ch. 2m

Female 90°

Zinc die casting, save-cover coated

M12, 4-pole

Art-No. 7005 - M12 Lite - (plastic hexagonal screw) on request

with cable sleeves

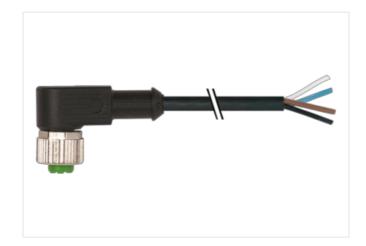
Plastic housings with good resistance against chemicals and oils.

The resistance to aggressive media should be individually tested for your application. Further details on request.

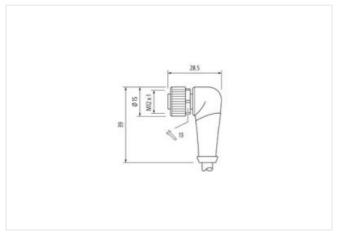
Further cable lengths on request.

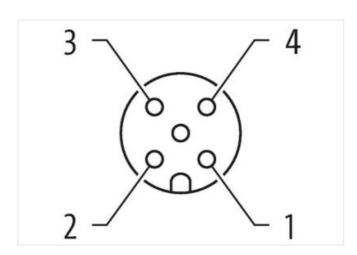
Link to Product

Illustration









Product may differ from Image













Cable length

2 m

Side 1



Tightening torque 0,6	6 Nm
Mounting method ins	serted, screwed
	old plated
Family construction form M1	
	12 x 1
suitable for corrugated tube (internal Ø) 10) mm
Coding A	
<u>- </u>	opper alloy
Material PU	
Width across flats SV	W13
Degree of protection (EN IEC 60529)	65, IP66K, IP67
Side 2	
Stripping length (jacket) 20) mm
Coating contact gol	old plated
Material contact Co	opper alloy
Commercial data	
	7279218
	7279218
-	7279218
	7279218
	7060311
	7060311
	7060311
-	7060311
	C001855
	5444290
	048879206365
Packaging unit 1	
Electrical data Supply	
Operating voltage AC max. 25	50 V
Operating voltage DC max. 25	50 V
Operating voltage AC (UL-listed) 30) V
Operating voltage DC (UL-listed) 30) V
Current operating per contact max. 4 A	A
Installation Connection	
Stripping length (jacket) 20) mm
Mounting set M1	12 x 1
Device protection Electrical	
Additional condition protection degree ins	serted, screwed
Pollution Degree 3	
Rated surge voltage 2,5	5 kV
Material group (IEC 60664-1)	
Mechanical data Material data	
Coating locking sat	afe-cover coated
Coating of fitting nic	ckel plated
Material gasket FK	· · · · · · · · · · · · · · · · · · ·
Locking material Zin	nc die-casting
Material screw connection Zin	nc die-casting
Mechanical data Mounting data	
	serted, screwed, Shaking protection
Environmental characteristics Climatic	- -

The information in this Product-PDF has been compiled with the utmost care. Liability for the correctness completeness and topicality of the information is restricted to gross negligence. Version: 2024-05-18



stay connected

Operating temperature min.	-25 °C
Operating temperature max.	85 °C
Additional condition temperature range	depending on cable quality
Important installation notes	
Note on strain relief	Protect the connectors by suitable measures from mechanical loads, e.g. by the usage of cable ties.
Note on bending radius	Attention: Observe the permissible bending radii when laying cables, as the IP protection class can be endangered by excessive bending forces.
Conformity	
Product standard	DIN EN 61076-2-101 (M12)
Installation Cable	
•	brown blook blue white
vire arrangement Cable identification	brown, black, blue, white 654
	5
Cable Type	
lacket Color	black
ype of Certificate	cURus
mount stranding	1
tranding	4 wires twisted
vire arrangement	brown, black, blue, white
Cable weigth	36,3 g/m
Material jacket	PUR 50 + 0.00 + v. P.
hore hardness jacket	58 ± 3 Shore D
reedom from ingredients (jacket)	lead-free, cadmium-free, CFC-free, halogen-free, silicone-free
Outer-diameter (jacket)	4,7 mm
olerance outer diameter (sheath)	± 5 %
Material wire insulation	PP
mount wires	4
Outer diameter insulation	1,25 mm
Outer diameter tolerance core insulation	± 5 %
Shore hardness wire insulation	74 ± 3 Shore D
ngredient freeness wire insulation	lead-free, cadmium-free, CFC-free, halogen-free, silicone-free
amount strands (wire)	42
Diameter of single wires	0,1 mm
Conductor crosssection (wire)	0,34 mm ²
Material conductor wire	Stranded copper wire, bare
Conductor type (wire)	strand class 6
lominal voltage AC max.	300 V
Current load capacity (standard)	to DIN VDE 0298-4
Current load capacity min. wire	4,8 A
Electrical resistance line constant wire	60 Ω/km @ 20 °C
C withstand voltage (wire - wire)	2,5 kV @ 60 s
ower frequency withstand voltage (wire - acket)	2,5 kV @ 60 s
fin. operating temperature (static)	-40 °C
flax. operating temperature (fixed)	80 °C / 90 °C @ 10000 h Operation
perating temperature min. (dynamic)	-25 °C
perating temperature max. (dynamic)	80 °C / 90 °C @ 10000 h Operation
IV resistance	DIN EN ISO 4892-2 A
lame resistance	UL 1581 § 1100 FT2 IEC 60332-2-2 UL 1581 § 1090
hemical resistance	Good, application-related testing
Sasoline resistance	Good, application-related testing
Dil resistance	Good, application-related testing DIN EN 60811-404
Bending radius (fixed)	5 x Outer diameter
Bending radius (dynamic)	10 x Outer diameter
No. of bending cycles (C-track)	10 Mio. @ 25 °C

The information in this Product-PDF has been compiled with the utmost care. Liability for the correctness completeness and topicality of the information is restricted to gross negligence. Version: 2024-05-18



Traversing distance (C-track)	5 m @ 25 °C horizontal
Travel speed (C-track)	3,3 m/s @ 25 °C
No. of torsion cycles	1 Mio.
Torsion stress	± 360 °/m
Torsion speed	35 cvcles/min