

M12 female 90° A-cod. with cable

PUR 3x0.34 bk UL/CSA+drag ch. 2.5m

Female 90° M12, 3-pole

Art-No. 7005 - M12 Lite - (plastic hexagonal screw) on request

with cable sleeves

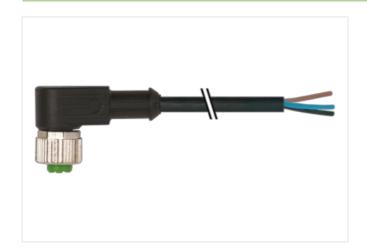
Plastic housings with good resistance against chemicals and oils.

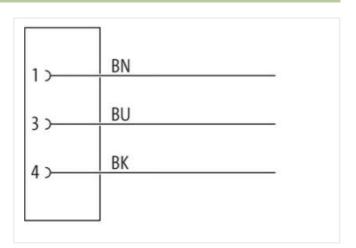
The resistance to aggressive media should be individually tested for your application. Further details on request.

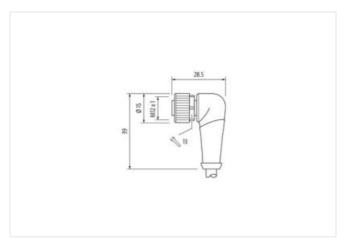
Further cable lengths on request.

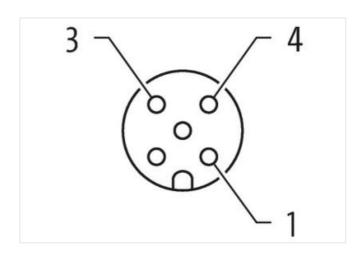
Link to Product

Illustration









Product may differ from Image













Cable length

2,5 m

Side 1

Tightening torque

0,6 Nm

The information in this Product-PDF has been compiled with the utmost care.

Liability for the correctness completeness and topicality of the information is restricted to gross negligence. Version: 2024-05-18



Mounting method	inserted, screwed
Family construction form	M12
Thread	M12 x 1
suitable for corrugated tube (internal Ø)	10 mm
Coding	A
Material	PUR
No. of poles	3
Width across flats	SW13
Degree of protection (EN IEC 60529)	IP65, IP66K, IP67
Side 2	
Stripping length (jacket)	20 mm
Commercial data	
ECLASS-6.0	27279218
ECLASS-7.0	27279218
ECLASS-8.0	27279218
ECLASS-9.0	27060311
ECLASS-10.1	27060311
ECLASS-11.1	27060311
ECLASS-12.0	27060311
ETIM-5.0	EC001855
customs tariff number	85444290
GTIN	4048879780308
Packaging unit	1
Electrical data Supply	
Operating voltage AC max.	250 V
Operating voltage DC max.	250 V
Operating voltage AC (UL-listed)	30 V 30 V
Operating voltage DC (UL-listed) Current operating per contact max.	4 A
	48
Installation Connection	
Stripping length (jacket)	20 mm
Mounting set	M12 x 1
Device protection Electrical	
Additional condition protection degree	inserted, screwed
Pollution Degree	3
Rated surge voltage	2,5 kV
Material group (IEC 60664-1)	
Mechanical data Material data	
Coating locking	Nickeled
Coating of fitting	nickel plated
Locking material	Zinc die-casting
Material screw connection	Zinc die-casting
Mechanical data Mounting data	
Mounting method	inserted, screwed, Shaking protection
Environmental characteristics Climatic	
Operating temperature min.	-25 °C
Operating temperature max.	85 °C
Additional condition temperature range	depending on cable quality
Important installation notes	
Note on strain relief	Protect the connectors by suitable measures from mechanical loads, e.g. by the usage of cable ties.

Note on bending radius



Attention: Observe the permissible bending radii when laying cables, as the IP protection class can be endangered by excessive bending forces.

Cable Installation Cable		endangered by excessive bending lordes.
Cable Installation Cable	Conformity	
Cable Identification 633 Cable Type 3 Jacket Color black Type of Certificate cURus Amount stranding 1 Shore hardness jacket PUR Shore hardness jacket 90 ± 5 Shore A Freedom from Ingredients (jacket) 4,1 mm Tolerance outer diameter (jacket) ± 5 % Material wire insulation PP Material wire wire insulation PP Material winsulation PP Material wire insulation PP Material wire insulati	Product standard	DIN EN 61076-2-101 (M12)
Cable Type 3 Jackel Color black Vackel Color black Type of Certificate cURUs Anount stranding 1 Stranding 3 wires twisted wire arrangement brown, black, blue Cable weight 29.7 g/m Material jacket PUR Shore hardness jacket 90.4 5 Shore A Freedem from ingredients (gabet) lead-free, cadmium-free, CFC-free, halogen-free, silicone-free Outer diameter (jacket) 4,1 mm Tolerance outer dameter (sheath) ± 5 % Material wire insulation PP Amount wires 3 Outer diameter (sterance core insulation 1,25 mm Outer diameter (sheath) ± 5 5% Material wire insulation 1,25 mm Outer diameter (sheath) ± 5 5 mm Strone hardness wire insulation 1,25 mm Outer diameter (sheath) 42 Diameter of single wire Ingredient freeness wire insulation 42 Sisteme bardness wire insulation Ingredient freeness wire insulation 70 ± 5 Shore D <	Installation Cable	
Cable Type 3 Jackol Color black Vackol Color black Type of Certificate cURUs Anount stranding 1 Stranding 3 wires twisted wire arrangement brown, black, blue Cable weight 29.7 g/m Material jacket PUR Shore hardness jacket 90.4 5 Shore A Freedem from ingredients (gabet) lead-free, cadmium-free, CFC-free, halogen-free, silicone-free Outer diameter (jacket) 4,1 mm Tolerance outer dameter (sheath) 2.5 % Material wire insulation PP Amount wires 3 Outer diameter (sterance core insulation 1,25 mm Outer diameter (sheath) 2.5 Shore D Ingredient freeness wire insulation 1,25 mm Outer diameter (sheath) 4.2 Shore D Ingredient freeness wire insulation 1,25 Shore D Ingredient freeness wire insulation 42 D Ingredient freeness wire insulation 70 ± 5 Shore D Ingredient freeness wire insulation 42 D Ingredient	Cable identification	633
Jacket Color black Type of Certificate CURus (URus Certificate CURus CURus) Stranding 1 Stranding 3 wires twisted brown, black, blue Cable weight 29.7 g/m Material jacket PUR Shore hardness jacket PUR Shore hardness jacket PUR Shore hardness jacket PUR Current load capacity (sheath) 4.1 mm Tolerance outer diameter (sheath) 4.1 mm Tolerance outer diameter (sheath) 4.5 % Material wire insulation PP Amount wires 3 Culter diameter insulation PP Amount wires 3 Culter diameter insulation PP Amount wires 3 Culter diameter insulation 70 ± 5 Shore D Ingredient feeness wire insulation 70 ± 5 Shore D Ingredient feeness wire insulation 70 ± 5 Shore D Shore hardness wire insulation 70 ± 5 Shore D Conductor crosssection (wire) 42 Diameter of single wires 0,1 mm Conductor vive Conductor vive Strand class 6 Traversing distance (C track) 10 m @ 25 °C (horizontal Nominal vallage AC max. 300 ∨ Current load capacity (standard) to DIN VDE 0298-4 Current load capacity wither wire) 2,5 kV @ 60 s Power frequency withstand voltage (wire wire) 2,5 kV @ 60 s Min. operating temperature (fixed) 80 °C / 90 °C @ 10000 h Operation Operating temperature mix. (dynamic) 25 °C Durrent seistance Ut 1581 § 1909 Ut 1581 § 1100 FT2 IEC 60332-2-2 chemical resistance Good, application-related testing DIN En 60811-404		
Type of Certificate cURus Amount stranding 1 Stranding 3 wires twisted brown, black, blue Cable weight 29,7 g/m Material jacket PUR Shore hardness jacket 90 ± 5 Shore A Freedom from ingredients (jacket) Lead-free, cadmium-free, CFC-free, halogen-free, silicone-free Outer-diameter (jacket) Lead-free, cadmium-free, CFC-free, halogen-free, silicone-free Outer-diameter (jacket) Duter diameter (jacket) Duter diameter insulation PP Amount wires 3 Outer diameter insulation PP Amount wires 3 Outer diameter insulation 1,25 mm Outer diameter insulation 1,25 mm Outer diameter insulation 70 ± 5 Shore D Ingredient freeness wire insulation 1,25 mm Outer diameter insulation 1,25 mm Outer diameter insulation 2,3 mm Outer diameter insulation 1,25 mm Outer diameter flex diameter 1,25 mm Outer diameter devices 1,25 mm Outer diameter diameter 1,25 mm Outer diameter 1,25 mm Outer diameter 1,25 mm Outer diameter 1,25 mm Outer diameter 1,25 mm Oute		
Amount stranding I Stranding 3 wires twisted 3 wires twisted Cable weigth 29.7 g/m Material jacket PUR Material jacket PUR Freedom from ingredients (jacket) lead-free, cadmium-free, CFC-free, halogen-free, silicone-free Outler-diameter (jacket) 4.1 mm Tolerance outler diameter (sheath) 5 % Material wire insulation PP Amount wires 3 Outler diameter insulation PP Amount wires 3 Outler diameter insulation 1,25 mm Outler diameter insulation 70 ± 5 % Shore hardness wire insulation 1,25 mm Outler diameter insulation 7.5 % Shore D Ingredient freeness wire insulation 1,25 mm Outler diameter since since insulation 1,25 mm Outler diameter of single wires 0,1 mm Conductor diameter (wire) 42 Diameter of single wires 0,1 mm Conductor or sease ection (wire) 0,34 mm² Material conductor wire Stranded copper wire, bare Conductor type (wire) strand class 6 Traversing distance (C-track) 10 m @ 25 °C horizontal Nominal voltage AC max. 300 V Current load capacity (standard) to IDIN VDE 0298-4 Current load capacity min. wire 6 A Cellectrical resistance line constant wire 6 A Cellectrical resistance line constant wire 7 Oukm @ 20 °C AC withstand voltage (wire - wire) 2,5 kV @ 60 s Power frequency withstand voltage (wire - wire) 2,5 kV @ 60 s Power frequency withstand voltage (wire - wire) 2,5 kV @ 60 s Power frequency withstand voltage (wire - wire) 2,5 kV @ 60 s Power frequency withstand voltage (wire - wire) 2,5 kV @ 60 s Power frequency withstand voltage (wire - wire) 2,5 kV @ 60 s Power frequency withstand voltage (wire - wire) 2,5 kV @ 60 s Power frequency withstand voltage (wire - wire) 2,5 kV @ 60 s Power frequency withstand voltage (wire - wire) 2,5 kV @ 60 s Power frequency withstand voltage (wire - wire) 2,5 kV @ 60 s Power frequency withstand voltage (wire - wire) 2,5 kV @ 60 s Power frequency withstand voltage (wire - wire) 2,5 kV @ 60 s Power frequency withstand voltage (wire - wire) 2,5 kV @ 60 s Power frequency withstand voltage (wire - wire) 2,5 kV @ 60 s Power frequency withstand voltage (wire - wire)		
Stranding 3 wires twisted wire arrangement brown, black, blue Cable weight 29.7 g/m Material jacket PUR Shore hardness jacket 90.5 Shore A Freedom from ingredient (jacket) lead-free, cadmium-free, CFC-free, halogen-free, silicone-free Outer-diameter (jacket) 4,1 mm Tolerance outer diameter (sheath) ± 5 % Material wire insulation PP Manunut wires 3 Outer diameter insulation 1,25 mm Outer diameter tolerance core insulation 1,25 mm Diameter of single wires 0,1 mm Diameter of single wires 0,1 mm Conductor strands (wire) 42 Diameter of single wires 0,1 mm Conductor trype (wire) stranded copper wire, bare Conductor trype (wire) stranded copper wire, bare Traversing distance (C-track) 10 m @ 25 °C horizontal		
write arrangement brown, black, blue 2able weight 29,7 g/m Material jacket PUR Shore hardness jacket 90 ± 5 Shore A Freedom from ingredients (jacket) lead-free, cadmium-free, CFC-free, halogen-free, silicone-free Outer-diameter (jacket) ± 5 % Material write insulation PP Amount writers 3 Outer diameter tolerance core insulation 1,25 mm Outer diameter tolerance core insulation 70 ± 5 Shore D Ingredient freeness wrie insulation 1,25 mm Outer diameter tolerance core insulation 70 ± 5 Shore D Ingredient freeness wrie insulation 1,25 mm Outer diameter tolerance core insulation 70 ± 5 Shore D Ingredient freeness wrie insulation 1,25 mm Outer diameter tolerance core insulation 70 ± 5 Shore D Ingredient freeness wrie insulation 1,25 mm Outer diameter of single wires 0,1 mm Conductor vive 3,2 mm Conductor vive 42 Diameter of single wires 0,1 mm Conductor rosssection (wire) 4,3 mm Material conductor wire Stranded copper wire, bare Conductor type (wire) strand class 6 Traversing distance (C-track) 10 m @ 25 °C horizontal N Nominal voltage AC max. 300 V Current load capacity min. wire 6 A Electrical resistance line constant wire 57 Q/km @ 20 °C Current load capacity min. wire 6 A Electrical resistance ince constant wire 57 Q/km @ 20 °C Max. operating temperature (static) 40 °C Max. operating temperature (static) 40 °C Max. operating temperature max. (dynamic) 90 °C / 90 °C @ 10000 h Operation DIV resistance Conductor-related testing DIN EN 60811-404		
Cable weight 29,7 g/m Material jacket PUR Shore hardness jacket 90 ± 5 Shore A Freedom from ingredients (jacket) lead-free, cadmium-free, CFC-free, halogen-free, silicone-free Outer-diameter (jacket) 4,1 mm Tolerance outer diameter (sheath) ± 5 % Material wire insulation PP Amount wires 3 Outer diameter insulation 1,25 mm Outer diameter insulation 70 ± 5 Shore D Shore hardness wire insulation 70 ± 5 Shore D Ingredient freeness wire insulation tead-free, cadmium-free, CFC-free, halogen-free, silicone-free Amount strands (wire) 42 Diameter of single wires 0,1 mm Conductor crossection (wire) 0,34 mm² Material conductor wire Stranded copper wire, bare Conductor type (wire) strand class 6 Traversing distance (C-track) 10 m @ 25 °C horizontal Nominal voltage AC max. 300 V Current load capacity standard) to DIN VDE 0298-4 Current load capacity wire wire 57 Ωkm @ 20 °C AC withstand voltage (wire wire)<		
Material Jacket PUR Shore hardness jacket 90 ± 5 Shore A Freedom from ingredients (jacket) lead-free, cadmium-free, CFC-free, halogen-free, silicone-free Outer-diameter (jacket) 4,1 mm Tolerance outer diameter (sheath) ± 5 % Material wire insulation PP Amount wires 3 Outer diameter losulation 1,25 mm Outer diameter losulation 1,25 mm Outer diameter losulation 5 % Shore hardness wire insulation 70 ± 5 Shore D Ingredient freeness wire insulation 1,25 mm Amount strands (wire) 42 Diameter of single wires 0,1 mm Conductor crosssection (wire) 0,3 mm² Material conductor wire Stranded copper wire, bare Conductor type (wire) strand class 6 Traversing distance (C-track) 10 m @ 25 °C horizontal Nominal voltage AC max. 300 V Current load capacity (standard) to DIN VDE 0298-4 Current load capacity min. wire 6 A Electrical resistance line constant wire 57 Qkm @ 20 °C	-	
Shore hardness jacket 90 ± 5 Shore A Freedom from ingredients (jacket) lead-free, cadmium-free, CFC-free, halogen-free, silicone-free Outer-diameter (jacket) ± 5 % Material wire insulation PP Amount wires 3 Outer diameter folerance core insulation 1,25 mm Outer diameter folerance core insulation 70 ± 5 Shore D Shore hardness wire insulation 70 ± 5 Shore D Ingredient freeness wire insulation lead-free, cadmium-free, CFC-free, halogen-free, silicone-free Amount strands (wire) 42 Diameter of single wires 0,1 mm Conductor crosssection (wire) 0,34 mm² Material conductor wire Stranded copper wire, bare Conductor type (wire) strand class 6 Traversing distance (C-track) 10 m @ 25 °C (Indizontal Nominal voltage AC max. 300 V Current load capacity (standard) to DIN VDE 0298-4 Current load capacity min. wire 6 A Electrical resistance line constant wire 57 Ω/km @ 20 °C AC withstand voltage (wire - wire) 2,5 kV @ 60 s Power frequency withstand voltage (wire -		-
lead-free, cadmium-free, CFC-free, halogen-free, silicone-free		
Outer-diameter (jacket) 4,1 mm Tolerance outer diameter (sheath) ± 5 % Material wire insulation PP Amount wires 3 Outer diameter insulation 1,25 mm Outer diameter tolerance core insulation ± 5 % Shore hardness wire insulation 70 ± 5 Shore D Ingredient freeness wire insulation lead-free, cadmium-free, CFC-free, halogen-free, silicone-free Amount strands (wire) 42 Diameter of single wires 0,1 mm Conductor crosssection (wire) 0,34 mm² Material conductor wire Stranded copper wire, bare Conductor type (wire) strande dass 6 Traversing distance (C-track) 10 m @ 25 °C horizontal Nominal voltage AC max. 300 V Current load capacity (standard) to DIN VDE 0298-4 Current load capacity min. wire 6 A Electrical resistance line constant wire 57 Ω/km @ 20 °C AC withstand voltage (wire - wire) 2,5 kV @ 60 s Power frequency withstand voltage (wire - size) 2,5 kV @ 60 s Min. operating temperature (static) 40 °C Ma	-	
Tolerance outer diameter (sheath)		·
Material wire insulation PP Amount wires 3 Outer diameter insulation 1,25 mm Outer diameter tolerance core insulation ± 5 % Shore hardness wire insulation 70 ± 5 Shore D Ingredient freeness wire insulation lead-free, cadmium-free, CFC-free, halogen-free, silicone-free Amount strands (wire) 42 Diameter of single wires 0,1 mm Conductor of single wires 0,1 mm Conductor wire Stranded copper wire, bare Conductor type (wire) strand class 6 Traversing distance (C-track) 10 m @ 25 °C horizontal Nominal voltage AC max. 300 V Current load capacity (standard) to DIN VDE 0298-4 Current load capacity min. wire 6 A Electrical resistance line constant wire 57 0/km @ 20 °C AC withstand voltage (wire - wire) 2,5 kV @ 60 s Power frequency withstand voltage (wire - wire) 2,5 kV @ 60 s Power frequency withstand voltage (wire - wire) 2,5 kV @ 60 s Min. operating temperature (static) 40 °C Max. operating temperature (min. (dynamic) -25 °C <td></td> <td>· · · · · · · · · · · · · · · · · · ·</td>		· · · · · · · · · · · · · · · · · · ·
Amount wires 3 Outer diameter insulation 1,25 mm Outer diameter tolerance core insulation ± 5 % Shore hardness wire insulation 70 ± 5 Shore D Ingredient freeness wire insulation lead-free, cadmium-free, CFC-free, halogen-free, silicone-free Amount strands (wire) 42 Diameter of single wires 0,1 mm Conductor crosssection (wire) 0,34 mm² Material conductor wire Stranded copper wire, bare Conductor type (wire) strand class 6 Traversing distance (C-track) 10 m @ 25 °C horizontal Nominal voltage AC max. 300 V Current load capacity (standard) to DIN VDE 0298-4 Current load capacity (standard) to DIN VDE 0298-4 Current load capacity (wire) 2,5 kV @ 60 s Power frequency withstand voltage (wire - 2,5 kV @ 60 s Power frequency withstand voltage (wire - 2,5 kV @ 60 s Min. operating temperature (static) 40 °C Max. operating temperature (fixed) 80 °C / 90 °C @ 10000 h Operation Operating temperature max. (dynamic) 20 °C @ 10000 h Operation UV resistance DIN EN ISO 4892-2 A Flame resistance (Good, application-related testing DIN EN 60811-404 DIN EN 5000 application-related testing DIN EN 60811-404		
Outer diameter insulation 1,25 mm Outer diameter tolerance core insulation ± 5 % Shore hardness wire insulation 70 ± 5 Shore D Ingredient freeness wire insulation lead-free, cadmium-free, CFC-free, halogen-free, silicone-free Amount strands (wire) 42 Diameter of single wires 0,1 mm Conductor crosssection (wire) 0,34 mm² Material conductor wire Stranded copper wire, bare Conductor type (wire) strand class 6 Traversing distance (C-track) 10 m @ 25 °C horizontal Nominal voltage AC max. 300 V Current load capacity (standard) to DIN VDE 0298-4 Current load capacity min. wire 6 A Electrical resistance line constant wire 57 Ω/m @ 20 °C AC withstand voltage (wire - wire) 2,5 kV @ 60 s Power frequency withstand voltage (wire - iacket) 2,5 kV @ 60 s Min. operating temperature (static) -40 °C Max. operating temperature (static) -40 °C Max. operating temperature min. (dynamic) -25 °C Operating temperature max. (dynamic) 80 °C / 90 °C @ 10000 h Operation UV r		
Outer diameter tolerance core insulation ± 5 % Shore hardness wire insulation 70 ± 5 Shore D Ingredient freeness wire insulation lead-free, cadmium-free, CFC-free, halogen-free, silicone-free Amount strands (wire) 42 Diameter of single wires 0,1 mm Conductor crosssection (wire) 0,34 mm² Material conductor wire Stranded copper wire, bare Conductor type (wire) strand class 6 Traversing distance (C-track) 10 m @ 25 °C horizontal Nominal voltage AC max. 300 V Current load capacity (standard) to DIN VDE 0298-4 Current load capacity min. wire 6 A Electrical resistance line constant wire 57 Ω/km @ 20 °C AC withstand voltage (wire - wire) 2.5 kV @ 60 s Power frequency withstand voltage (wire - ack) 2.5 kV @ 60 s Min. operating temperature (fixed) 80 °C / 90 °C @ 10000 h Operation Operating temperature min. (dynamic) -25 °C Operating temperature max. (dynamic) -25 °C UV vesistance DIN EN ISO 4892-2 A Flame resistance UL 1581 § 1090 UL 1581 § 1100 FT2 IEC 60332-2-2 <tr< td=""><td></td><td></td></tr<>		
Shore hardness wire insulation 70 ± 5 Shore D Ingredient freeness wire insulation Ingredient freeness wire insulation Ingredient freeness wire insulation Iead-free, cadmium-free, CFC-free, halogen-free, silicone-free Amount strands (wire) 42 Diameter of single wires 0,1 mm Conductor crosssection (wire) 0,34 mm² Material conductor wire Stranded copper wire, bare Conductor type (wire) strand class 6 Traversing distance (C-track) 10 m @ 25 °C horizontal Nominal voltage AC max. 300 V Current load capacity (standard) to DIN VDE 0298-4 Current load capacity min. wire 6 A Electrical resistance line constant wire 57 Ω/km @ 20 °C AC withstand voltage (wire - wire) 2,5 kV @ 60 s Power frequency withstand voltage (wire - aicket) Min. operating temperature (static) 40 °C Max. operating temperature (fixed) 80 °C / 90 °C @ 10000 h Operation Operating temperature max. (dynamic) 40 °C 90 °C @ 10000 h Operation UV resistance DIN EN ISO 4892-2 A Flame resistance UL 1581 § 1990 UL 1581 § 1100 FT2 IEC 60332-2-2 chemical resistance Good, application-related testing Oil resistance Good, application-related testing DIN EN 60811-404		·
Ingredient freeness wire insulation lead-free, cadmium-free, CFC-free, halogen-free, silicone-free Amount strands (wire) 42 Diameter of single wires 0,1 mm Conductor crosssection (wire) 0,34 mm² Material conductor wire Stranded copper wire, bare Conductor type (wire) strand class 6 Traversing distance (C-track) 10 m @ 25 °C horizontal Nominal voltage AC max. 300 V Current load capacity (standard) to DIN VDE 0298-4 Current load capacity min. wire 6 A Electrical resistance line constant wire 57 Ω/km @ 20 °C AC withstand voltage (wire - wire) 2,5 kV @ 60 s Power frequency withstand voltage (wire - lacket) 40 °C Max. operating temperature (static) -40 °C Max. operating temperature (fixed) 80 °C / 90 °C @ 10000 h Operation Operating temperature min. (dynamic) -25 °C Operating temperature max. (dynamic) 80 °C / 90 °C @ 10000 h Operation UV resistance DIN EN ISO 4892-2 A Flame resistance Good, application-related testing Glir esistance Good, application-related testing Oil resistance Good, application-related testing DIN EN ISO 4891-404		
Amount strands (wire) Amount strands (wire) Diameter of single wires O,1 mm Conductor crosssection (wire) O,34 mm² Material conductor wire Stranded copper wire, bare Conductor type (wire) strand class 6 Traversing distance (C-track) Nominal voltage AC max. 300 V Current load capacity (standard) Current load capacity standard) Current load capacity min. wire 6 A Electrical resistance line constant wire 75 Ω/km @ 20 °C AC withstand voltage (wire - wire) 2,5 kV @ 60 s Power frequency withstand voltage (wire - jacket) Min. operating temperature (static) 40 °C Max. operating temperature (fixed) 80 °C / 90 °C @ 10000 h Operation Operating temperature min. (dynamic) 25 °C Operating temperature max. (dynamic) UV resistance DIN EN ISO 4892-2 A Flame resistance Good, application-related testing Good, application-related testing Oil resistance Good, application-related testing Glore, are Oil resistance Good, application-related testing DIN EN 60811-404		
Diameter of single wires 0,1 mm Conductor crosssection (wire) 0,34 mm² Material conductor wire Stranded copper wire, bare Conductor type (wire) strand class 6 Traversing distance (C-track) 10 m @ 25 °C horizontal Nominal voltage AC max. 300 V Current load capacity (standard) to DIN VDE 0298-4 Current load capacity min. wire 6 A Electrical resistance line constant wire 57 Ω/km @ 20 °C AC withstand voltage (wire - wire) 2,5 kV @ 60 s Power frequency withstand voltage (wire - acket) 40 °C Max. operating temperature (static) -40 °C Max. operating temperature (fixed) 80 °C / 90 °C @ 10000 h Operation Operating temperature min. (dynamic) 25 °C Operating temperature max. (dynamic) 80 °C / 90 °C @ 10000 h Operation UV resistance DIN EN ISO 4892-2 A Flame resistance Good, application-related testing Gasoline resistance Good, application-related testing DIN EN 60811-404		-
Conductor crosssection (wire) Material conductor wire Stranded copper wire, bare Conductor type (wire) strand class 6 Traversing distance (C-track) 10 m @ 25 °C horizontal Nominal voltage AC max. 300 V Current load capacity (standard) Current load capacity (standard) Current load capacity min. wire 6 A Electrical resistance line constant wire 57 Ω/km @ 20 °C AC withstand voltage (wire - wire) 2,5 kV @ 60 s Power frequency withstand voltage (wire - aicaket) Min. operating temperature (static) 40 °C Max. operating temperature (fixed) 80 °C / 90 °C @ 10000 h Operation Operating temperature max. (dynamic) 25 °C Operating temperature max. (dynamic) UV resistance DIN EN ISO 4892-2 A Flame resistance UL 1581 § 1090 UL 1581 § 1100 FT2 IEC 60332-2-2 chemical resistance Good, application-related testing Oil resistance Good, application-related testing DIN EN 60811-404	<u> </u>	
Conductor type (wire) strand class 6 Traversing distance (C-track) 10 m @ 25 °C horizontal Nominal voltage AC max. 300 V Current load capacity (standard) to DIN VDE 0298-4 Current load capacity min. wire 6 A Electrical resistance line constant wire 57 Ω/km @ 20 °C AC withstand voltage (wire - wire) 2,5 kV @ 60 s Power frequency withstand voltage (wire - jacket) 2,5 kV @ 60 s Min. operating temperature (static) -40 °C Max. operating temperature (fixed) 80 °C / 90 °C @ 10000 h Operation Operating temperature min. (dynamic) -25 °C Operating temperature max. (dynamic) 80 °C / 90 °C @ 10000 h Operation UV resistance DIN EN ISO 4892-2 A Flame resistance UL 1581 § 1090 UL 1581 § 1100 FT2 IEC 60332-2-2 chemical resistance Good, application-related testing Gil resistance Good, application-related testing Oil resistance Good, application-related testing DIN EN 60811-404	Conductor crosssection (wire)	<u> </u>
Conductor type (wire) strand class 6 Traversing distance (C-track) 10 m @ 25 °C horizontal Nominal voltage AC max. 300 V Current load capacity (standard) to DIN VDE 0298-4 Current load capacity min. wire 6 A Electrical resistance line constant wire 57 Ω/km @ 20 °C AC withstand voltage (wire - wire) 2.5 kV @ 60 s Power frequency withstand voltage (wire - jacket) 40 °C Max. operating temperature (static) 40 °C Max. operating temperature (fixed) 80 °C / 90 °C @ 10000 h Operation Operating temperature min. (dynamic) 25 °C Operating temperature max. (dynamic) 80 °C / 90 °C @ 10000 h Operation UV resistance DIN EN ISO 4892-2 A Flame resistance UL 1581 § 1090 UL 1581 § 1100 FT2 IEC 60332-2-2 chemical resistance Good, application-related testing Gasoline resistance Good, application-related testing Gil resistance Good, application-related testing DIN EN 60811-404	Material conductor wire	Stranded copper wire, bare
Traversing distance (C-track) 10 m @ 25 °C horizontal Nominal voltage AC max. 300 V Current load capacity (standard) to DIN VDE 0298-4 Current load capacity min. wire 6 A Electrical resistance line constant wire 57 Ω/km @ 20 °C AC withstand voltage (wire - wire) 2,5 kV @ 60 s Power frequency withstand voltage (wire - jacket) Min. operating temperature (static) 40 °C Max. operating temperature (fixed) 80 °C / 90 °C @ 10000 h Operation Operating temperature min. (dynamic) -25 °C Operating temperature max. (dynamic) 80 °C / 90 °C @ 10000 h Operation UV resistance DIN EN ISO 4892-2 A Flame resistance UL 1581 § 1100 FT2 IEC 60332-2-2 chemical resistance Good, application-related testing Gasoline resistance Good, application-related testing Gli resistance Good, application-related testing DIN EN 60811-404	Conductor type (wire)	
Nominal voltage AC max. 300 V Current load capacity (standard) to DIN VDE 0298-4 Current load capacity min. wire 6 A Electrical resistance line constant wire 57 Ω/km @ 20 °C AC withstand voltage (wire - wire) 2.5 kV @ 60 s Power frequency withstand voltage (wire - jacket) 2.5 kV @ 60 s Min. operating temperature (static) -40 °C Max. operating temperature (fixed) 80 °C / 90 °C @ 10000 h Operation Operating temperature min. (dynamic) -25 °C Operating temperature max. (dynamic) 80 °C / 90 °C @ 10000 h Operation UV resistance DIN EN ISO 4892-2 A Flame resistance UL 1581 § 1090 UL 1581 § 1100 FT2 IEC 60332-2-2 chemical resistance Good, application-related testing Gasoline resistance Good, application-related testing Good, application-related testing DIN EN 60811-404		10 m @ 25 °C horizontal
Current load capacity (standard) to DIN VDE 0298-4 Current load capacity min. wire 6 A Electrical resistance line constant wire 57 \(\Omega \text{LMm} \) \(\omega \text{Q} \) \(\cdot \cdo		·
Electrical resistance line constant wire 57 Ω/km @ 20 °C AC withstand voltage (wire - wire) 2,5 kV @ 60 s Power frequency withstand voltage (wire - jacket) 2,5 kV @ 60 s Min. operating temperature (static) -40 °C Max. operating temperature (fixed) 80 °C / 90 °C @ 10000 h Operation Operating temperature min. (dynamic) -25 °C Operating temperature max. (dynamic) 80 °C / 90 °C @ 10000 h Operation UV resistance DIN EN ISO 4892-2 A Flame resistance UL 1581 § 1090 UL 1581 § 1100 FT2 IEC 60332-2-2 chemical resistance Good, application-related testing Gasoline resistance Good, application-related testing Good, application-related testing DIN EN 60811-404	Current load capacity (standard)	to DIN VDE 0298-4
AC withstand voltage (wire - wire) 2,5 kV @ 60 s Power frequency withstand voltage (wire - jacket) All power frequency withstand voltage (wire - jacket) 2,5 kV @ 60 s Min. operating temperature (static) 40 °C Max. operating temperature (fixed) 80 °C / 90 °C @ 10000 h Operation Operating temperature min. (dynamic) -25 °C Operating temperature max. (dynamic) 80 °C / 90 °C @ 10000 h Operation UV resistance DIN EN ISO 4892-2 A Flame resistance UL 1581 § 1090 UL 1581 § 1100 FT2 IEC 60332-2-2 chemical resistance Good, application-related testing Gasoline resistance Good, application-related testing Oil resistance Good, application-related testing DIN EN 60811-404	Current load capacity min. wire	6 A
Power frequency withstand voltage (wire - jacket) Min. operating temperature (static) Max. operating temperature (fixed) Operating temperature min. (dynamic) Operating temperature max. (dynamic) Operating temperature max. (dynamic) Operating temperature max. (dynamic) Operating temperature max. (dynamic) UV resistance DIN EN ISO 4892-2 A Flame resistance UL 1581 § 1090 UL 1581 § 1100 FT2 IEC 60332-2-2 chemical resistance Good, application-related testing Gasoline resistance Good, application-related testing Oil resistance Good, application-related testing DIN EN 60811-404	Electrical resistance line constant wire	57 Ω/km @ 20 °C
Jacket) All September 2,5 KV @ 60 S Min. operating temperature (static) All September 2,5 KV @ 60 S	AC withstand voltage (wire - wire)	2,5 kV @ 60 s
Max. operating temperature (fixed) Operating temperature min. (dynamic) -25 °C Operating temperature max. (dynamic) 80 °C / 90 °C @ 10000 h Operation UV resistance DIN EN ISO 4892-2 A Flame resistance UL 1581 § 1090 UL 1581 § 1100 FT2 IEC 60332-2-2 chemical resistance Good, application-related testing Gasoline resistance Good, application-related testing Oil resistance Good, application-related testing DIN EN 60811-404	Power frequency withstand voltage (wire - jacket)	2,5 kV @ 60 s
Operating temperature min. (dynamic) Operating temperature max. (dynamic) 80 °C / 90 °C @ 10000 h Operation UV resistance DIN EN ISO 4892-2 A Flame resistance UL 1581 § 1090 UL 1581 § 1100 FT2 IEC 60332-2-2 chemical resistance Good, application-related testing Gasoline resistance Good, application-related testing Oil resistance Good, application-related testing DIN EN 60811-404	Min. operating temperature (static)	-40 °C
Operating temperature max. (dynamic) 80 °C / 90 °C @ 10000 h Operation UV resistance DIN EN ISO 4892-2 A Flame resistance UL 1581 § 1090 UL 1581 § 1100 FT2 IEC 60332-2-2 chemical resistance Good, application-related testing Gasoline resistance Good, application-related testing Oil resistance Good, application-related testing DIN EN 60811-404	Max. operating temperature (fixed)	80 °C / 90 °C @ 10000 h Operation
UV resistance DIN EN ISO 4892-2 A Flame resistance UL 1581 § 1090 UL 1581 § 1100 FT2 IEC 60332-2-2 chemical resistance Good, application-related testing Gasoline resistance Good, application-related testing Oil resistance Good, application-related testing DIN EN 60811-404	Operating temperature min. (dynamic)	-25 °C
UV resistance DIN EN ISO 4892-2 A Flame resistance UL 1581 § 1090 UL 1581 § 1100 FT2 IEC 60332-2-2 chemical resistance Good, application-related testing Gasoline resistance Good, application-related testing Oil resistance Good, application-related testing DIN EN 60811-404	Operating temperature max. (dynamic)	80 °C / 90 °C @ 10000 h Operation
Chemical resistance Good, application-related testing Gasoline resistance Good, application-related testing Oil resistance Good, application-related testing DIN EN 60811-404	UV resistance	DIN EN ISO 4892-2 A
Gasoline resistance Good, application-related testing Oil resistance Good, application-related testing DIN EN 60811-404	Flame resistance	UL 1581 § 1090 UL 1581 § 1100 FT2 IEC 60332-2-2
Oil resistance Good, application-related testing DIN EN 60811-404	chemical resistance	Good, application-related testing
	Gasoline resistance	Good, application-related testing
Panding radius (fixed)	Oil resistance	Good, application-related testing DIN EN 60811-404
5 x Outer diameter	Bending radius (fixed)	5 x Outer diameter
Bending radius (dynamic) 10 x Outer diameter	Bending radius (dynamic)	10 x Outer diameter
Travel speed (C-track) 10 Mio. @ 25 °C	Travel speed (C-track)	10 Mio. @ 25 °C
	No. of torsion cycles	2 Mio.
	Torsion stress	± 180 °/m
Torsion speed 35 cycles/min	Torsion speed	35 cycles/min