

M12 female 90° A-cod. with cable

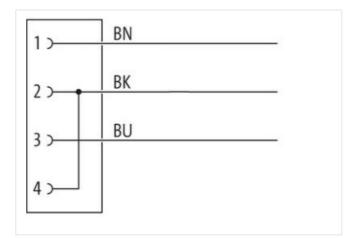
PUR 3x0.34 gy UL/CSA+drag ch. 10m

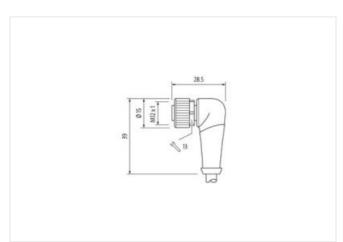
Female 90° M12, 4-pole bridged Art-No. 7005 - M12 Lite - (plastic hexagonal screw) on request Plastic housings with good resistance against chemicals and oils. The resistance to aggressive media should be individually tested for your application. Further details on request. Further cable lengths on request.

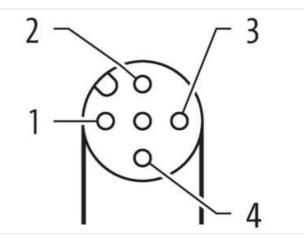
Link to Product

Illustration









Product may differ from Image



Cable length

Side 1

Tightening torque

The information in this Product-PDF has been compiled with the utmost care. Liability for the correctness completeness and topicality of the information is restricted to gross negligence. Version: 2024-05-18

Murrelektronik Power Oy | Jussilankatu 6 | 15680 Lahti | Fon +358 20 7789810 | Fax +358 20 7789811 | shop@murrelektronik.fi | shop.murrelektronik.fi

10 m

0,6 Nm



Family construction form Thread suitable for corrugated tube (internal Ø) Material Width across flats Degree of protection (EN IEC 60529) Commercial data ECLASS-6.0 ECLASS-6.1 ECLASS-7.0 ECLASS-8.0 ECLASS-9.0 ECLASS-10.1 ECLASS-11.1 ECLASS-12.0	M12 M12 x 1 10 mm PUR SW13 IP66K, IP67 27279218 27279218 27279218 27279218 27279218 27060311 27060311 27060311 27060311 27060311 27060311 27060311 27060311 27060311 27060311 27060311 27060311 27060311 27060311
suitable for corrugated tube (internal Ø) Material Width across flats Degree of protection (EN IEC 60529) Commercial data ECLASS-6.0 ECLASS-6.1 ECLASS-7.0 ECLASS-7.0 ECLASS-8.0 ECLASS-9.0 ECLASS-10.1 ECLASS-11.1	10 mm PUR SW13 IP66K, IP67 27279218 27279218 27279218 27279218 27279218 27060311 27060311 27060311 27060311 27060311 27060311 27060311 27060311
Material Width across flats Degree of protection (EN IEC 60529) Commercial data ECLASS-6.0 ECLASS-6.1 ECLASS-7.0 ECLASS-7.0 ECLASS-8.0 ECLASS-9.0 ECLASS-9.0 ECLASS-10.1 ECLASS-11.1	PUR SW13 IP66K, IP67 27279218 27279218 27279218 27279218 27279218 27060311 27060311 27060311 27060311 27060311 27060311 EC001855
Width across flats Degree of protection (EN IEC 60529) Commercial data ECLASS-6.0 ECLASS-6.1 ECLASS-6.1 ECLASS-7.0 ECLASS-7.0 ECLASS-8.0 ECLASS-9.0 ECLASS-9.0 ECLASS-10.1 ECLASS-11.1	SW13 IP66K, IP67 27279218 27279218 27279218 27279218 27279218 27060311 27060311 27060311 27060311 27060311 EC001855
Degree of protection (EN IEC 60529) Commercial data ECLASS-6.0 ECLASS-6.1 ECLASS-7.0 ECLASS-7.0 ECLASS-8.0 ECLASS-9.0 ECLASS-10.1 ECLASS-11.1	IP66K, IP67 27279218 27279218 27279218 27279218 27279218 27060311 27060311 27060311 27060311 EC001855
Commercial data ECLASS-6.0 ECLASS-6.1 ECLASS-7.0 ECLASS-8.0 ECLASS-9.0 ECLASS-10.1 ECLASS-11.1	27279218 27279218 27279218 27060311 27060311 27060311 27060311 27060311 EC001855
ECLASS-6.0 ECLASS-6.1 ECLASS-7.0 ECLASS-8.0 ECLASS-9.0 ECLASS-10.1 ECLASS-11.1	27279218 27279218 27279218 27060311 27060311 27060311 27060311 27060311 EC001855
ECLASS-6.1 ECLASS-7.0 ECLASS-8.0 ECLASS-9.0 ECLASS-10.1 ECLASS-11.1	27279218 27279218 27279218 27060311 27060311 27060311 27060311 27060311 EC001855
ECLASS-7.0 ECLASS-8.0 ECLASS-9.0 ECLASS-10.1 ECLASS-11.1	27279218 27279218 27060311 27060311 27060311 27060311 EC001855
ECLASS-8.0 ECLASS-9.0 ECLASS-10.1 ECLASS-11.1	27279218 27060311 27060311 27060311 27060311 EC001855
ECLASS-9.0 ECLASS-10.1 ECLASS-11.1	27060311 27060311 27060311 27060311 EC001855
ECLASS-10.1 ECLASS-11.1	27060311 27060311 27060311 EC001855
ECLASS-11.1	27060311 27060311 EC001855
	27060311 EC001855
ECLASS-12.0	EC001855
ETIM-5.0	85444290
customs tariff number	
GTIN	4048879208901
Packaging unit	1
Electrical data Supply	
Operating voltage AC max.	250 V
Operating voltage DC max.	250 V
Operating voltage AC (UL-listed)	30 V
Operating voltage DC (UL-listed)	30 V
Current operating per contact max.	4 A
Installation Connection	
Mounting set	M12 x 1
Device protection Electrical	
Additional condition protection degree	inserted, screwed
Pollution Degree	3
Material group (IEC 60664-1)	
Mechanical data Material data	
	Niekolod
Coating locking Coating of fitting	Nickeled nickel plated
Locking material	Zinc die-casting
Material screw connection	Zinc die-casting
Mechanical data Mounting data	
Mounting method	inserted, screwed, Shaking protection
Environmental characteristics Climatic	
Operating temperature min.	-25 °C
Operating temperature max.	85 °C
Additional condition temperature range	depending on cable quality
Important installation notes	
Note on strain relief	Protect the connectors by suitable measures from mechanical loads, e.g. by the usage of cable ties.
Note on bending radius	Attention: Observe the permissible bending radii when laying cables, as the IP protection class can be endangered by excessive bending forces.
Conformity	
Product standard	DIN EN 61076-2-101 (M12)
Installation Cable	

The information in this Product-PDF has been compiled with the utmost care. Liability for the correctness completeness and topicality of the information is restricted to gross negligence. Version: 2024-05-18

Murrelektronik Power Oy | Jussilankatu 6 | 15680 Lahti | Fon +358 20 7789810 | Fax +358 20 7789811 | shop@murrelektronik.fi | shop.murrelektronik.fi

233



Cable identification

Cable Type	3
Jacket Color	gray
Type of Certificate	cURus
Amount stranding	1
Stranding	3 wires twisted
wire arrangement	brown, black, blue
Cable weigth	29,7 g/m
Material jacket	PUR
Shore hardness jacket	90 ± 5 Shore A
Freedom from ingredients (jacket)	lead-free, cadmium-free, CFC-free, halogen-free, silicone-free
Outer-diameter (jacket)	4,1 mm
Tolerance outer diameter (sheath)	±5%
Material wire insulation	РР
Amount wires	3
Outer diameter insulation	1,25 mm
Outer diameter tolerance core insulation	±5%
Shore hardness wire insulation	70 ± 5 Shore D
Ingredient freeness wire insulation	lead-free, cadmium-free, CFC-free, halogen-free, silicone-free
Amount strands (wire)	42
Diameter of single wires	0,1 mm
Conductor crosssection (wire)	0,34 mm ²
Material conductor wire	Stranded copper wire, bare
Conductor type (wire)	strand class 6
Traversing distance (C-track)	10 m @ 25 °C horizontal
Nominal voltage AC max.	300 V
Current load capacity (standard)	to DIN VDE 0298-4
Current load capacity min. wire	6 A
Electrical resistance line constant wire	57 Ω/km @ 20 °C
AC withstand voltage (wire - wire)	2,5 kV @ 60 s
Power frequency withstand voltage (wire - jacket)	2,5 kV @ 60 s
Min. operating temperature (static)	-40 °C
Max. operating temperature (fixed)	80 °C / 90 °C @ 10000 h Operation
Operating temperature min. (dynamic)	-25 °C
Operating temperature max. (dynamic)	80 °C / 90 °C @ 10000 h Operation
Flame resistance	UL 1581 § 1090 IEC 60332-2-2 UL 1581 § 1100 FT2
chemical resistance	Good, application-related testing
Gasoline resistance	Good, application-related testing
Oil resistance	Good, application-related testing DIN EN 60811-404
Bending radius (fixed)	5 x Outer diameter
Bending radius (dynamic)	10 x Outer diameter
Travel speed (C-track)	10 Mio. @ 25 °C
No. of torsion cycles	2 Mio.
Torsion stress	± 180 °/m
Torsion speed	35 cycles/min
•	-

The information in this Product-PDF has been compiled with the utmost care. Liability for the correctness completeness and topicality of the information is restricted to gross negligence. Version: 2024-05-18

Murrelektronik Power Oy | Jussilankatu 6 | 15680 Lahti | Fon +358 20 7789810 | Fax +358 20 7789811 | shop@murrelektronik.fi | shop.murrelektronik.fi