

M12 female 0° A-cod. with cable

PUR 4x0.34 bk UL/CSA+drag ch. 4.5m

Female straight M12, 4-pole


with cable sleeves

Plastic housings with good resistance against chemicals and oils.

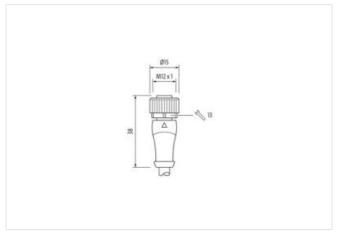
The resistance to aggressive media should be individually tested for your application. Further details on request. Further cable lengths on request.

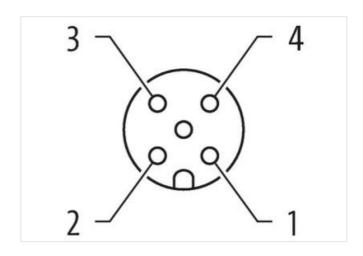
Link to Product

Illustration









Product may differ from Image













Cable length

4,5 m

Side 1

Tightening torque 0,6 Nm



stay connected

Mounting method	inserted, screwed
Family construction form	M12
Thread	M12 x 1
suitable for corrugated tube (internal Ø)	10 mm
Coding	A
Material	PUR
Width across flats	SW13
Degree of protection (EN IEC 60529)	IP65, IP66K, IP67
Commercial data	
ECLASS-6.0	27279218
ECLASS-7.0	27279218
ECLASS-8.0	27279218
ECLASS-9.0	27060311
ECLASS-10.1	27060311
ECLASS-11.1	27060311
ECLASS-12.0	27060311
ETIM-5.0	EC001855
customs tariff number	85444290
GTIN	4048879540841
Packaging unit	1
Electrical data Supply	
	ore v
Operating voltage AC max.	250 V
Operating voltage DC max.	250 V
Operating voltage AC (UL-listed)	30 V
Operating voltage DC (UL-listed)	30 V
Current operating per contact max.	4 A
Installation Connection	
Mounting set	M12 x 1
Device protection Electrical	
Additional condition protection degree	inserted, screwed
Pollution Degree	3
Rated surge voltage	2,5 kV
Material group (IEC 60664-1)	1
Mechanical data Material data	
Coating locking	Nickeled
Coating of fitting	nickel plated
Locking material	Zinc die-casting
Material screw connection	Zinc die-casting
Mechanical data Mounting data	
	incorted carawad Chaking protection
Mounting method	inserted, screwed, Shaking protection
Environmental characteristics Climatic	
Operating temperature min.	-25 °C
Operating temperature max.	85 °C
Additional condition temperature range	depending on cable quality
Important installation notes	
Note on strain relief	Protect the connectors by suitable measures from mechanical loads, e.g. by the usage of cable ties.
Note on bending radius	Attention: Observe the permissible bending radii when laying cables, as the IP protection class can be endangered by excessive bending forces.
Conformity	
Product standard	DIN EN 61076-2-101 (M12)
Installation Cable	

The information in this Product-PDF has been compiled with the utmost care. Liability for the correctness completeness and topicality of the information is restricted to gross negligence. Version: 2024-05-18



stay connected

wire arrangement	brown, black, blue, white
Cable identification	634
Cable Type	3
Jacket Color	black
Type of Certificate	cURus
Amount stranding	1
Stranding	4 wires twisted
wire arrangement	brown, black, blue, white
Cable weigth	36,3 g/m
Material jacket	PUR
Shore hardness jacket	90 ± 5 Shore A
Freedom from ingredients (jacket)	lead-free, cadmium-free, CFC-free, halogen-free, silicone-free
Outer-diameter (jacket)	4,5 mm
Tolerance outer diameter (sheath)	±5%
Material wire insulation	PP
Amount wires	4
Outer diameter insulation	1,25 mm
Outer diameter tolerance core insulation	± 5 %
Shore hardness wire insulation	70 ± 5 Shore D
Ingredient freeness wire insulation	lead-free, cadmium-free, CFC-free, halogen-free, silicone-free
Amount strands (wire)	42
Diameter of single wires	0,1 mm
Conductor crosssection (wire)	0,34 mm²
Material conductor wire	Stranded copper wire, bare
Conductor type (wire)	strand class 6
Conductor type (WIIE)	Stratia class o
Nominal voltage AC max.	300 V
Nominal voltage AC max.	300 V
Nominal voltage AC max. Current load capacity (standard)	300 V to DIN VDE 0298-4
Nominal voltage AC max. Current load capacity (standard) Current load capacity min. wire	300 V to DIN VDE 0298-4 4,8 A
Nominal voltage AC max. Current load capacity (standard) Current load capacity min. wire Electrical resistance line constant wire	300 V to DIN VDE 0298-4 4,8 A 57 Ω/km @ 20 °C
Nominal voltage AC max. Current load capacity (standard) Current load capacity min. wire Electrical resistance line constant wire AC withstand voltage (wire - wire) Power frequency withstand voltage (wire -	300 V to DIN VDE 0298-4 4,8 A 57 Ω/km @ 20 °C 2,5 kV @ 60 s
Nominal voltage AC max. Current load capacity (standard) Current load capacity min. wire Electrical resistance line constant wire AC withstand voltage (wire - wire) Power frequency withstand voltage (wire - jacket)	300 V to DIN VDE 0298-4 4,8 A 57 Ω/km @ 20 °C 2,5 kV @ 60 s 2,5 kV @ 60 s
Nominal voltage AC max. Current load capacity (standard) Current load capacity min. wire Electrical resistance line constant wire AC withstand voltage (wire - wire) Power frequency withstand voltage (wire - jacket) Min. operating temperature (static)	300 V to DIN VDE 0298-4 4,8 A 57 Ω/km @ 20 °C 2,5 kV @ 60 s 2,5 kV @ 60 s -40 °C
Nominal voltage AC max. Current load capacity (standard) Current load capacity min. wire Electrical resistance line constant wire AC withstand voltage (wire - wire) Power frequency withstand voltage (wire - jacket) Min. operating temperature (static) Max. operating temperature (fixed)	300 V to DIN VDE 0298-4 4,8 A 57 Ω/km @ 20 °C 2,5 kV @ 60 s 2,5 kV @ 60 s -40 °C 80 °C / 90 °C @ 10000 h Operation
Nominal voltage AC max. Current load capacity (standard) Current load capacity min. wire Electrical resistance line constant wire AC withstand voltage (wire - wire) Power frequency withstand voltage (wire - jacket) Min. operating temperature (static) Max. operating temperature (fixed) Operating temperature min. (dynamic)	300 V to DIN VDE 0298-4 4,8 A 57 Ω/km @ 20 °C 2,5 kV @ 60 s 2,5 kV @ 60 s -40 °C 80 °C / 90 °C @ 10000 h Operation -25 °C
Nominal voltage AC max. Current load capacity (standard) Current load capacity min. wire Electrical resistance line constant wire AC withstand voltage (wire - wire) Power frequency withstand voltage (wire - jacket) Min. operating temperature (static) Max. operating temperature (fixed) Operating temperature min. (dynamic) Operating temperature max. (dynamic)	300 V to DIN VDE 0298-4 4,8 A 57 Ω/km @ 20 °C 2,5 kV @ 60 s 2,5 kV @ 60 s -40 °C 80 °C / 90 °C @ 10000 h Operation -25 °C 80 °C / 90 °C @ 10000 h Operation
Nominal voltage AC max. Current load capacity (standard) Current load capacity min. wire Electrical resistance line constant wire AC withstand voltage (wire - wire) Power frequency withstand voltage (wire - jacket) Min. operating temperature (static) Max. operating temperature (fixed) Operating temperature min. (dynamic) Operating temperature max. (dynamic) UV resistance	300 V to DIN VDE 0298-4 4,8 A 57 Ω/km @ 20 °C 2,5 kV @ 60 s 2,5 kV @ 60 s -40 °C 80 °C / 90 °C @ 10000 h Operation -25 °C 80 °C / 90 °C @ 10000 h Operation DIN EN ISO 4892-2 A
Nominal voltage AC max. Current load capacity (standard) Current load capacity min. wire Electrical resistance line constant wire AC withstand voltage (wire - wire) Power frequency withstand voltage (wire - jacket) Min. operating temperature (static) Max. operating temperature (fixed) Operating temperature min. (dynamic) Operating temperature max. (dynamic) UV resistance Flame resistance	300 V to DIN VDE 0298-4 4,8 A 57 Ω/km @ 20 °C 2,5 kV @ 60 s 2,5 kV @ 60 s -40 °C 80 °C / 90 °C @ 10000 h Operation -25 °C 80 °C / 90 °C @ 10000 h Operation DIN EN ISO 4892-2 A UL 1581 § 1090 IEC 60332-2-2 UL 1581 § 1100 FT2
Nominal voltage AC max. Current load capacity (standard) Current load capacity min. wire Electrical resistance line constant wire AC withstand voltage (wire - wire) Power frequency withstand voltage (wire - jacket) Min. operating temperature (static) Max. operating temperature (fixed) Operating temperature min. (dynamic) Operating temperature max. (dynamic) UV resistance Flame resistance chemical resistance	300 V to DIN VDE 0298-4 4,8 A 57 Ω/km @ 20 °C 2,5 kV @ 60 s 2,5 kV @ 60 s -40 °C 80 °C / 90 °C @ 10000 h Operation -25 °C 80 °C / 90 °C @ 10000 h Operation DIN EN ISO 4892-2 A UL 1581 § 1090 IEC 60332-2-2 UL 1581 § 1100 FT2 Good, application-related testing
Nominal voltage AC max. Current load capacity (standard) Current load capacity min. wire Electrical resistance line constant wire AC withstand voltage (wire - wire) Power frequency withstand voltage (wire - jacket) Min. operating temperature (static) Max. operating temperature (fixed) Operating temperature min. (dynamic) Operating temperature max. (dynamic) UV resistance Flame resistance chemical resistance Gasoline resistance	300 V to DIN VDE 0298-4 4,8 A 57 Ω/km @ 20 °C 2,5 kV @ 60 s 2,5 kV @ 60 s -40 °C 80 °C / 90 °C @ 10000 h Operation -25 °C 80 °C / 90 °C @ 10000 h Operation DIN EN ISO 4892-2 A UL 1581 § 1090 IEC 60332-2-2 UL 1581 § 1100 FT2 Good, application-related testing Good, application-related testing
Nominal voltage AC max. Current load capacity (standard) Current load capacity min. wire Electrical resistance line constant wire AC withstand voltage (wire - wire) Power frequency withstand voltage (wire - jacket) Min. operating temperature (static) Max. operating temperature (fixed) Operating temperature min. (dynamic) UV resistance Flame resistance chemical resistance Gasoline resistance Oil resistance Bending radius (fixed)	300 V to DIN VDE 0298-4 4,8 A 57 Ω/km @ 20 °C 2,5 kV @ 60 s 2,5 kV @ 60 s -40 °C 80 °C / 90 °C @ 10000 h Operation -25 °C 80 °C / 90 °C @ 10000 h Operation DIN EN ISO 4892-2 A UL 1581 § 1090 IEC 60332-2-2 UL 1581 § 1100 FT2 Good, application-related testing Good, application-related testing Good, application-related testing DIN EN 60811-404
Nominal voltage AC max. Current load capacity (standard) Current load capacity min. wire Electrical resistance line constant wire AC withstand voltage (wire - wire) Power frequency withstand voltage (wire - jacket) Min. operating temperature (static) Max. operating temperature (fixed) Operating temperature min. (dynamic) Operating temperature max. (dynamic) UV resistance Flame resistance chemical resistance Gasoline resistance Oil resistance Bending radius (fixed) Bending radius (dynamic)	300 V to DIN VDE 0298-4 4,8 A 57 Ω/km @ 20 °C 2,5 kV @ 60 s 2,5 kV @ 60 s -40 °C 80 °C / 90 °C @ 10000 h Operation -25 °C 80 °C / 90 °C @ 10000 h Operation DIN EN ISO 4892-2 A UL 1581 § 1090 IEC 60332-2-2 UL 1581 § 1100 FT2 Good, application-related testing Good, application-related testing Good, application-related testing DIN EN 60811-404 5 x Outer diameter
Nominal voltage AC max. Current load capacity (standard) Current load capacity min. wire Electrical resistance line constant wire AC withstand voltage (wire - wire) Power frequency withstand voltage (wire - jacket) Min. operating temperature (static) Max. operating temperature (fixed) Operating temperature min. (dynamic) UV resistance Flame resistance chemical resistance Gasoline resistance Oil resistance Bending radius (fixed) Bending radius (dynamic) No. of bending cycles (C-track)	10 DIN VDE 0298-4 4,8 A 57 Ω/km @ 20 °C 2,5 kV @ 60 s 2,5 kV @ 60 s 2,5 kV @ 60 s 40 °C 80 °C / 90 °C @ 10000 h Operation -25 °C 80 °C / 90 °C @ 10000 h Operation DIN EN ISO 4892-2 A UL 1581 § 1090 IEC 60332-2-2 UL 1581 § 1100 FT2 Good, application-related testing Good, application-related testing Good, application-related testing DIN EN 60811-404 5 x Outer diameter 10 x Outer diameter 10 Mio. @ 25 °C
Nominal voltage AC max. Current load capacity (standard) Current load capacity min. wire Electrical resistance line constant wire AC withstand voltage (wire - wire) Power frequency withstand voltage (wire - jacket) Min. operating temperature (static) Max. operating temperature (fixed) Operating temperature min. (dynamic) UV resistance Flame resistance chemical resistance Gasoline resistance Oil resistance Bending radius (fixed) Bending radius (dynamic) No. of bending cycles (C-track) Traversing distance (C-track)	10 DIN VDE 0298-4 4,8 A 57 Ω/km @ 20 °C 2,5 kV @ 60 s 2,5 kV @ 60 s 2,5 kV @ 60 s 40 °C 80 °C / 90 °C @ 10000 h Operation -25 °C 80 °C / 90 °C @ 10000 h Operation DIN EN ISO 4892-2 A UL 1581 § 1090 IEC 60332-2-2 UL 1581 § 1100 FT2 Good, application-related testing Good, application-related testing Good, application-related testing DIN EN 60811-404 5 x Outer diameter 10 x Outer diameter 10 Mio. @ 25 °C 10 m @ 25 °C horizontal
Nominal voltage AC max. Current load capacity (standard) Current load capacity min. wire Electrical resistance line constant wire AC withstand voltage (wire - wire) Power frequency withstand voltage (wire - jacket) Min. operating temperature (static) Max. operating temperature (fixed) Operating temperature min. (dynamic) UV resistance Flame resistance chemical resistance Gasoline resistance Oil resistance Bending radius (fixed) Bending radius (dynamic) No. of bending cycles (C-track) Traversing distance (C-track)	10 DIN VDE 0298-4 4,8 A 57 Ω/km @ 20 °C 2,5 kV @ 60 s 2,5 kV @ 60 s -40 °C 80 °C / 90 °C @ 10000 h Operation -25 °C 80 °C / 90 °C @ 10000 h Operation DIN EN ISO 4892-2 A UL 1581 § 1090 IEC 60332-2-2 UL 1581 § 1100 FT2 Good, application-related testing Good, application-related testing Good, application-related testing DIN EN 60811-404 5 x Outer diameter 10 x Outer diameter 10 x Outer diameter 10 Mio. @ 25 °C 10 m @ 25 °C horizontal 3 m/s @ 25 °C
Nominal voltage AC max. Current load capacity (standard) Current load capacity min. wire Electrical resistance line constant wire AC withstand voltage (wire - wire) Power frequency withstand voltage (wire - jacket) Min. operating temperature (static) Max. operating temperature (fixed) Operating temperature min. (dynamic) UV resistance Flame resistance chemical resistance Gasoline resistance Oil resistance Bending radius (fixed) Bending radius (dynamic) No. of bending cycles (C-track) Traversing distance (C-track) Travel speed (C-track) No. of torsion cycles	10 DIN VDE 0298-4 4,8 A 57 Ω/km @ 20 °C 2,5 kV @ 60 s 2,5 kV @ 60 s -40 °C 80 °C / 90 °C @ 10000 h Operation -25 °C 80 °C / 90 °C @ 10000 h Operation DIN EN ISO 4892-2 A UL 1581 § 1090 IEC 60332-2-2 UL 1581 § 1100 FT2 Good, application-related testing Good, application-related testing Good, application-related testing DIN EN 60811-404 5 x Outer diameter 10 x Outer diameter 10 Mio. @ 25 °C 10 m @ 25 °C horizontal 3 m/s @ 25 °C 2 Mio.
Nominal voltage AC max. Current load capacity (standard) Current load capacity min. wire Electrical resistance line constant wire AC withstand voltage (wire - wire) Power frequency withstand voltage (wire - jacket) Min. operating temperature (static) Max. operating temperature (fixed) Operating temperature min. (dynamic) UV resistance Flame resistance chemical resistance Gasoline resistance Oil resistance Bending radius (fixed) Bending radius (dynamic) No. of bending cycles (C-track) Traversing distance (C-track)	10 DIN VDE 0298-4 4,8 A 57 Ω/km @ 20 °C 2,5 kV @ 60 s 2,5 kV @ 60 s -40 °C 80 °C / 90 °C @ 10000 h Operation -25 °C 80 °C / 90 °C @ 10000 h Operation DIN EN ISO 4892-2 A UL 1581 § 1090 IEC 60332-2-2 UL 1581 § 1100 FT2 Good, application-related testing Good, application-related testing Good, application-related testing DIN EN 60811-404 5 x Outer diameter 10 x Outer diameter 10 x Outer diameter 10 Mio. @ 25 °C 10 m @ 25 °C horizontal 3 m/s @ 25 °C