

M12 female 0° A-cod. with cable

PUR 4x0.34 gy UL/CSA+drag ch. 5m

Female straight M12, 4-pole


with cable sleeves

Plastic housings with good resistance against chemicals and oils.

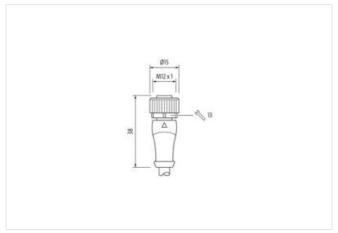
The resistance to aggressive media should be individually tested for your application. Further details on request. Further cable lengths on request.

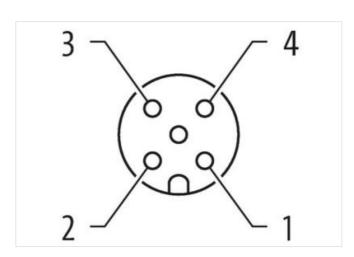
Link to Product

Illustration









Product may differ from Image













Cable length

5 m

Side 1

Tightening torque 0,6 Nm



stay connected

Mounting method	inserted, screwed
Family construction form	M12
Thread	M12 x 1
suitable for corrugated tube (internal Ø)	10 mm
Coding	A
Material	PUR
Width across flats	SW13
Degree of protection (EN IEC 60529)	IP65, IP66K, IP67
Commercial data	
ECLASS-6.0	27279218
ECLASS-6.1	27279218
ECLASS-7.0	27279218
ECLASS-8.0	27279218
ECLASS-9.0	27060311
ECLASS-10.1	27060311
ECLASS-11.1	27060311
ECLASS-12.0	27060311
ETIM-5.0	EC001855
customs tariff number	85444290
GTIN	4048879212663
Packaging unit	1
Electrical data Supply	
Operating voltage AC max.	250 V
Operating voltage DC max.	250 V
Operating voltage AC (UL-listed)	30 V
Operating voltage DC (UL-listed)	30 V
Current operating per contact max.	4 A
Installation Connection	
Mounting set	M12 x 1
Device protection Electrical	
Additional condition protection degree	inserted, screwed
Pollution Degree	3
Rated surge voltage	2,5 kV
Material group (IEC 60664-1)	T
Mechanical data Material data	
Coating locking	Nickeled
Coating of fitting	nickel plated
Locking material	Zinc die-casting
Material screw connection	Zinc die-casting
Mechanical data Mounting data	·
Mounting method	inserted, screwed, Shaking protection
Environmental characteristics Climatic	
Operating temperature min.	-25 °C
Operating temperature max.	85 °C
Additional condition temperature range	depending on cable quality
Important installation notes	
Note on strain relief	Protect the connectors by suitable measures from mechanical loads, e.g. by the usage of cable ties.
Note on bending radius	Attention: Observe the permissible bending radii when laying cables, as the IP protection class can be endangered by excessive bending forces.
Conformity	
Product standard	DIN EN 61076-2-101 (M12)



stay connected

Cable Type 3 Jacket Color gray Type of Certificate CURUS Amount stranding 1 Stranding 4 wires twisted wire arrangement brown, black, blue, white Cable weight 68.3 g/m Material jacket PUR Shore hardness jacket 90.1.5 Shore A Freadom from ingredients (jacket) 18.4 Free Outer diameter (sheath) 2.5 % Material wire insulation PP Tolerance outer diameter (sheath) 2.5 % Material wire insulation PP Amount streams wire insulation 1.25 rm Outer diameter insulation 1.25 rm Outer diameter treams wire insulation 1.25 rm Shore hardness wire insulation 1.25 rm Outer diameter (sheath) 2.5 % Shore bardness wire insulation 1.0 mm Ingredient fearness wire insulation 1.0 mm Outer dameter (replace to insulation in gradient fearness wire insulation 1.0 mm Orandization (wire) 0.3 mm² Diameter of single wires	Installation Cable	
Cable Type 3 Jacket Color gray Type of Certificate CURUS Amount stranding 1 Stranding 4 wires twisted wire arrangement brown, black, blue, white Cable weight 68.3 g/m Material jacket PUR Shore hardness jacket 90.1.5 Shore A Freedom from ingredients (jacket) 18.4 Fem. User diameter (sheath) 4.5 Fem. Tolerance outer diameter (sheath) 5.5 % Material wire insulation PP Amount wires 4 Quier diameter tolerance orie insulation 1.25 rm Outer diameter trisulation 70.4.5 Shore D Shore hardness wire insulation 1.25 rm Outer diameter tolerance orie insulation 1.25 rm Outer diameter tolerance wire insulation 10.4 Shore D Ingredient floreance wire insulation 70.4 Shore D Ingredient floreance wire insulation 10.3 Mm. Freedom Free, Silicone-Free, Silicone-Free Conductor type (wire) 42 Diameter of single wires 0,1 mm	Cable identification	234
Jacket Color gray	Cable Type	3
Type of Certificate	Jacket Color	gray
Stranding	Type of Certificate	
wire arrangement brown, black, blue, white 36.3 g/m Material jacket PUR Shore hardness jacket 90 ± 5 Shore A Freedom from ingredients (jacket) Lead-free, cadmium-free, CFC-free, halogen-free, silicone-free Outer-diameter (jacket) 4.5 mm Tolerance outer diameter (sheath) ± 5 % Material livire insulation PP Amount wires 4 Outer diameter insulation 1,25 mm Outer diameter insulation insulation 1,25 mm Outer diameter insulation insulati	Amount stranding	1
Cable weigith 36,3 g/m Material jacket PUR Freedom from ingredients (jacket) lead-free, cadmium-free, CFC-free, halogen-free, silicone-free Outer diameter (jacket) 4.5 mm Toferance outer diameter (sheath) ± 5 % Meterial wire insulation PP Amount wires 4 Outer diameter insulation 1,25 mm Outer diameter insulation 1,25 mm Outer diameter insulation 1,25 mm Outer diameter insulation 70 ± 5 Shore D Ingredient freeness wire insulation 70 ± 5 Shore D Ingredient freeness wire insulation 70 ± 5 Shore D Ingredient freeness wire insulation 42 Diameter of single wires 0,1 mm Conductor troessection (wire) 42 Diameter of single wires 0,1 mm Conductor trype (wire) strand class 6 Traversing distance (C+track) 10 m @ 25 °C horizontal Nominal voltage AC max. 300 V Current load capacity min. wire 4,8 A Electrical resistance line constant wire 57 Dkm @ 20 °C AC wi	Stranding	4 wires twisted
Material jacket PUR Shore hardness jacket 90 ± 5 Shore A Freedom from lightedients (jacket) 4.5 mm Cuter-dismeter (jacket) 4.5 mm Tolerance outler diameter (sheath) ± 5 % Material wire insulation PP Amount wires 4 Outer diameter insulation 1,25 mm Outer diameter insulation 1,25 mm Shore hardness wire insulation 70 ± 5 Shore D Ingredient freeness wire insulation 1,25 mm Amount strands (wire) 42 Diameter of single wires 0,1 mm Conductor orassection (wire) 42 Diameter of single wires 0,1 mm Conductor twire Stranded copper wire, bare Conductor twire Stranded copper wire, bare Conductor type (wire) strand class 6 Traversing distance (C-track) 10 m @ 25 °C horizontal Nominal voltage AC max. 300 V Current load capacity (standard) to DIN VDE 0298 ·4 Current load capacity (wire -wire) 2,5 kW @ 60 s Min. operating temperature (fixed) 9	wire arrangement	brown, black, blue, white
Material jacket PUR Shore hardness jacket 9½ ± 5 Shore A Freedom from ingredients (jacket) lead-free, cadmium-free, CFC-free, halogen-free, silicone-free Outer-dismeter (jacket) 4,5 mm Tolerance outer diameter (hebath) ± 5 % Amount wires 4 Outer diameter insulation 1,25 mm Outer diameter insulation 1,25 mm Outer diameter insulation 70 ± 5 Shore D Ingredient freeness wire insulation 70 ± 5 Shore D Ingredient freeness wire insulation 42 Polameter of single wires 0,1 mm Conductor oressection (wire) 42 Diameter of single wires 0,1 mm Conductor oressection (wire) 9,34 mm² Material conductor wire Stranded copper wire, bare Conductor type (wire) strand class 6 Traversing distance (C-track) 10 m @ 25 °C horizontal Nominal voltage AC max. 300 V Current load capacity (standard) to DIN VDE 0298-4 Current load capacity (standard) to DIN VDE 0298-4 Current load capacity (standard) to DIN VDE	Cable weigth	36,3 g/m
Shore hardness jacket 90 ± 5 Shore A Freedom from ingredients (jacket) lead-free, cadmium-free, CFC-free, halogen-free, silicone-free Outer-diameter (jacket) 4,5 mm	Material jacket	
Feedom from ingredients (jacket) lead-free, cadmium-free, CFC-free, halogen-free, silicone-free		90 ± 5 Shore A
Outer-diameter (jacket) 4,5 mm Tolerance outer diameter (sheath) ± 5 % Material wire insulation PP Amount wires 4 Outer diameter insulation 1,25 mm Outer diameter insulation ± 5 % Shore hardness wire insulation 19 5 Shore D Ingredient freeness wire insulation lead-free, cadmium-free, CFC-free, halogen-free, silicone-free Amount strands (wire) 42 Diameter of Isingle wires 0,1 mm Conductor crosssection (wire) 0,34 mm² Material conductor wire Stranded copper wire, bare Conductor type (wire) strand class 6 Traversing distance (C-track) 10 m @ 25 °C horizontal Nominal voltage AC max. 300 V Current load capacity min. wire 4,8 A Electrical resistance line constant wire 57 Ω/km @ 20 °C AC withstand voltage (wire - wire) 2,5 kV @ 60 s Power frequency withstand voltage (wire - siacket) 2,5 kV @ 60 s Min. operating temperature (static) 80 °C / 90 °C @ 10000 h Operation Operating temperature max. (dynamic) -25 °C	Freedom from ingredients (jacket)	lead-free, cadmium-free, CFC-free, halogen-free, silicone-free
Material wire insulation PP Amount wires 4 Outer diameter insulation 1,26 mm Outer diameter tolerance core insulation ± 5 % Shore hardness wire insulation 70 ± 5 Shore D Ingredient freeness wire insulation lead-free, cadmium-free, CFC-free, halogen-free, silicone-free Amount strands (wire) 42 Diameter of single wires 0,1 mm Conductor crosssection (wire) 0,34 mm² Material conductor wire Stranded copper wire, bare Conductor type (wire) stranded copper wire, bare Traversing distance (C-track) 10 m @ 25 °C horizontal Nominal voltage AC max. 300 V Current load capacity (standard) to DIN VDE 0298.4 Current load capacity min. wire 4,8 A Electrical resistance line constant wire 57 Okm @ 20 °C AC withstand voltage (wire - wire) 2,5 kV @ 60 s Power frequency withstand voltage (wire - wire) 2,5 kV @ 60 s Min. operating temperature (static) -40 °C Max. operating temperature (mix. (dynamic) 80 °C / 90 °C @ 10000 h Operation Operating temperature max. (dynamic	Outer-diameter (jacket)	<u> </u>
Amount wires 4 Outer diameter insulation 1,25 mm Outer diameter tolerance core insulation ± 5 % Shore hardness wire insulation 70 ± 5 Shore D Ingredient freeness wire insulation lead-free, cadmium-free, CFC-free, halogen-free, silicone-free Amount strands (wire) 42 Diameter of single wires 0,1 mm Conductor crosssection (wire) 0,34 mm² Material conductor wire Stranded copper wire, bare Conductor type (wire) strand class 6 Traversing distance (C-track) 10 m @ 25 °C horizontal Nominal voltage AC max. 300 V Current load capacity (standard) to DIN VDE 0298-4 Current load capacity min. wire 4,8 A AC withstand voltage (wire - wire) 2,5 kV @ 60 s Power frequency withstand voltage (wire - wire) 2,5 kV @ 60 s Power frequency withstand voltage (wire - wire) 2,5 kV @ 60 s Min. operating temperature (static) -40 °C Max. operating temperature (static) -40 °C Max. operating temperature min. (dynamic) 25 °C 90 °C @ 100000 h Operation Operating temperature min. (Tolerance outer diameter (sheath)	±5%
Outer diameter insulation 1,25 mm Outer diameter tolerance core insulation ± 5 % Shore hardness wire insulation 70 ± 5 Shore D Ingredient freeness wire insulation lead-free, cadmium-free, CFC-free, halogen-free, silicone-free Amount strands (wire) 42 Diameter of single wires 0,1 mm Conductor crosssection (wire) 0,34 mm² Material conductor wire Stranded copper wire, bare Conductor type (wire) strand class 6 Traversing distance (C-track) 10 m @ 25 °C horizontal Nominal voltage AC max. 300 V Current load capacity min. wire 4,8 A Electrical resistance line constant wire 57 Ω/km @ 20 °C AC withstand voltage (wire - wire) 2,5 kV @ 60 s Power frequency withstand voltage (wire - siacket) 2,5 kV @ 60 s Min. operating temperature (static) 40 °C Max. operating temperature (static) 80 °C / 90 °C @ 10000 h Operation Operating temperature mix. (dynamic) 25 °C Operating temperature mix. (dynamic) 80 °C / 90 °C @ 10000 h Operation Poperating temperature mix. (dynamic) 80 °C / 90 °C @ 10000 h Opera	Material wire insulation	PP
Outer diameter tolerance core insulation ± 5 % Shore hardness wire insulation 70 ± 5 Shore D Ingredient freeness wire insulation lead-free, cadmium-free, CFC-free, halogen-free, silicone-free Amount stands (wire) 42 Diameter of single wires 0,1 mm Conductor wire Stranded copper wire, bare Conductor type (wire) strand class 6 Traversing distance (C-track) 10 m @ 25 °C horizontal Nominal voltage AC max. 300 V Current load capacity (standard) to DIN VDE 0298-4 Current load capacity (standard) to DIN VDE 098-4 Electrical resistance line constant wire 4.8 A AC withstand voltage (wire - wire) 2.5 kV @ 60 s Power frequency withstand voltage (wire - siackt) 2.5 kV @ 60 s Min. operating temperature (fixed) 80 °C / 90 °C @ 10000 h Operation Operating temperature (fixed) 80 °C / 90 °C @ 10000 h Operation Operating temperature max. (dynamic) 25 °C Operating temperature max. (dynamic) 80 °C / 90 °C @ 10000 h Operation Flame resistance Good. application-related testing Gasoline resistance Good.	Amount wires	4
Outer diameter tolerance core insulation ± 5 % Shore hardness wire insulation 70 ± 5 Shore D Ingredient freeness wire insulation lead-free, cadmium-free, CFC-free, halogen-free, silicone-free Amount strands (wire) 42 Diameter of single wires 0,1 mm Conductor crosssection (wire) 0,34 mm² Material conductor wire Stranded copper wire, bare Conductor type (wire) strand class 6 Traversing distance (C-track) 10 m @ 25 °C horizontal Nominal voltage AC max. 300 V Current load capacity (standard) to DIN VDE 0298-4 Current load capacity min. wire 4,8 A Electrical resistance line constant wire 57 Ω/km @ 20 °C AC withstand voltage (wire - wire) 2,5 kV @ 60 s Power frequency withstand voltage (wire - aickt) 40 °C Max. operating temperature (static) -40 °C Max. operating temperature (static) 80 °C / 90 °C @ 10000 h Operation Operating temperature max. (dynamic) 80 °C / 90 °C @ 10000 h Operation Flame resistance IEC 60332-2-2 UL 1581 § 1900 UL 1581 § 1100 FT2 chemical resistance Good, applica	Outer diameter insulation	1,25 mm
Ingredient freeness wire insulation Amount strands (wire) 42 Diameter of single wires 0,1 mm Conductor crosssection (wire) 0,34 mm² Material conductor wire Stranded copper wire, bare Conductor type (wire) strand class 6 Traversing distance (C-track) 10 m @ 25 °C horizontal Nominal voltage AC max. 300 V Current load capacity (standard) Current load capacity (standard) Ciurent load capacity win- wire Electrical resistance line constant wire AC withstand voltage (wire - wire) 2,5 kV @ 60 s Power frequency withstand voltage (wire - acket) Min. operating temperature (static) Min. operating temperature (static) A0 °C Max. operating temperature (mixed) 80 °C / 90 °C @ 10000 h Operation Flame resistance IEC 60332-2-2 UL 1581 § 1090 UL 1581 § 1100 FT2 chemical resistance Good, application-related testing Oil resistance Good, application-related testing Gasoline resistance Good, application-related testing Gasoline resistance Good, application-related testing Flanding radius (fixed) 5 × Outer diameter Travel speed (C-track) 10 Nio. @ 25 °C No. of torsion cycles 2 Min. Torsion stress ± 180 °/m	Outer diameter tolerance core insulation	± 5 %
Amount strands (wire) 42 Diameter of single wires 0.1 mm Conductor crosssection (wire) 0.34 mm² Material conductor wire Stranded copper wire, bare Conductor type (wire) strand class 6 Traversing distance (C-track) 10 m @ 25 °C horizontal Nominal voltage AC max. 300 V Current load capacity (standard) to DIN VDE 0298-4 Current load capacity min. wire 4,8 A Electrical resistance line constant wire 57 Ω/km @ 20 °C AC withstand voltage (wire - wire) 2,5 kV @ 60 s Power frequency withstand voltage (wire - acket) 2,5 kV @ 60 s Min. operating temperature (fixed) 80 °C / 90 °C @ 10000 h Operation Max. operating temperature (fixed) 80 °C / 90 °C @ 10000 h Operation Flame resistance IEC 60332-2-2 UL 1581 § 1090 UL 1581 § 1100 FT2 chemical resistance Good, application-related testing Gasoline resistance Good, application-related testing Oil resistance Good, application-related testing DIN EN 60811-404 Bending radius (fixed) 5 x Outer diameter Bending radius (dynamic) 10 x Outer diameter<	Shore hardness wire insulation	70 ± 5 Shore D
Diameter of single wires 0,1 mm Conductor crosssection (wire) 0,34 mm² Material conductor wire Stranded copper wire, bare Conductor type (wire) strand class 6 Traversing distance (C-track) 10 m @ 25° C horizontal Nominal voltage AC max. 300 V Current load capacity (standard) to DIN VDE 0298-4 Current load capacity min. wire 4,8 A Electrical resistance line constant wire 57 Ω/km @ 20 °C AC withstand voltage (wire - wire) 2,5 kV @ 60 s Power frequency withstand voltage (wire - glacket) 2,5 kV @ 60 s Min. operating temperature (static) -40 °C Max. operating temperature (fixed) 80 °C / 90 °C @ 10000 h Operation Operating temperature min. (dynamic) -25 °C Operating temperature max. (dynamic) 80 °C / 90 °C @ 10000 h Operation Flame resistance IEC 60332-2-2 UL 1581 § 1990 UL 1581 § 1100 FT2 chemical resistance Good, application-related testing Oil resistance Good, application-related testing DIN EN 60811-404 Bending radius (fixed) 5 × Outer diameter Bending radius (dynamic) 10 x Ou	Ingredient freeness wire insulation	lead-free, cadmium-free, CFC-free, halogen-free, silicone-free
Conductor crossection (wire) 0,34 mm² Material conductor wire Stranded copper wire, bare Conductor type (wire) strand class 6 Traversing distance (C-track) 10 m @ 25 °C horizontal Nominal voltage AC max. 300 V Current load capacity (standard) to DIN VDE 0298-4 Current load capacity min. wire 4.8 A Electrical resistance line constant wire 57 Ω/km @ 20 °C AC withstand voltage (wire - wire) 2,5 kV @ 60 s Power frequency withstand voltage (wire - iacket) 40 °C Max. operating temperature (static) -40 °C Max. operating temperature (fixed) 80 °C / 90 °C @ 10000 h Operation Operating temperature max. (dynamic) -25 °C Operating temperature max. (dynamic) 80 °C / 90 °C @ 10000 h Operation Flame resistance Good, application-related testing Gasoline resistance Good, application-related testing Oil resistance Good, application-related testing Oil resistance Good, application-related testing Bending radius (fixed) 5 × Outer diameter Travel speed (C-track) 10 Mio. @ 25 °C	Amount strands (wire)	42
Material conductor wire Stranded copper wire, bare Conductor type (wire) strand class 6 Traversing distance (C-track) 10 m @ 25 °C horizontal Nominal voltage AC max. 300 V Current load capacity (standard) to DIN VDE 0298-4 Current load capacity min. wire 4,8 A Electrical resistance line constant wire 57 °D/km @ 20 °C AC withstand voltage (wire - wire) 2,5 kV @ 60 s Power frequency withstand voltage (wire - iacket) 40 °C Max. operating temperature (static) 40 °C Max. operating temperature (fixed) 80 °C / 90 °C @ 10000 h Operation Operating temperature max. (dynamic) 25 °C Operating temperature max. (dynamic) 80 °C / 90 °C @ 10000 h Operation Flame resistance IEC 60332-2-2 UL 1581 § 1090 UL 1581 § 1100 FT2 chemical resistance Gasoline resistance Good, application-related testing Gasoline resistance Good, application-related testing Bending radius (fixed) 5 × Outer diameter Travel speed (C-track) 10 Mio. @ 25 °C No. of torsion cycles ± 180 °/m	Diameter of single wires	0,1 mm
Conductor type (wire) strand class 6 Traversing distance (C-track) 10 m @ 25 °C horizontal Nominal voltage AC max. 300 V Current load capacity (standard) to DIN VDE 0298-4 Current load capacity min. wire 4,8 A Electrical resistance line constant wire 57 \(\textit{ D/km} \) @ 20 °C AC withstand voltage (wire - wire) 2,5 kV \(\textit{ 60 s} \) 8 Power frequency withstand voltage (wire - alack) 40 °C Max. operating temperature (static) 40 °C Max. operating temperature (fixed) 80 °C / 90 °C @ 10000 h Operation Operating temperature max. (dynamic) 25 °C Operating temperature max. (dynamic) 80 °C / 90 °C @ 10000 h Operation Electrical resistance IEC 60332-2-2 UL 1581 § 1090 UL 1581 § 1100 FT2 chemical resistance Good, application-related testing Oil resistance Good, application-related testing Oil resistance Good, application-related testing Din Ending radius (fixed) 5 × Outer diameter Bending radius (dynamic) 10 × Outer diameter Travel speed (C-track) 10 Mio. @ 25 °C No. of torsion cycles 2 Mio. Torsion stress ± 180 °/m	Conductor crosssection (wire)	0,34 mm ²
Traversing distance (C-track) 10 m @ 25 °C horizontal Nominal voltage AC max. 300 V Current load capacity (standard) to DIN VDE 0298-4 Current load capacity min. wire 4,8 A Electrical resistance line constant wire 57 Ω/km @ 20 °C AC withstand voltage (wire - wire) 2,5 kV @ 60 s Power frequency withstand voltage (wire - alacket) Min. operating temperature (static) 40 °C Max. operating temperature (fixed) 80 °C / 90 °C @ 10000 h Operation Operating temperature min. (dynamic) 25 °C Operating temperature max. (dynamic) 80 °C / 90 °C @ 10000 h Operation Flame resistance IEC 60332-2-2 UL 1581 § 1090 UL 1581 § 1100 FT2 chemical resistance Good, application-related testing Oil resistance Good, application-related testing Oil resistance Good, application-related testing Oil resistance Good, application-related testing DIN EN 60811-404 Bending radius (fixed) 5 x Outer diameter Bending radius (dynamic) 10 x Outer diameter Travel speed (C-track) 10 Mio. @ 25 °C No. of torsion cycles 2 Mio. Torsion stress ± 180 °/m	Material conductor wire	Stranded copper wire, bare
Nominal voltage AC max. 300 V Current load capacity (standard) to DIN VDE 0298-4 Current load capacity min. wire 4,8 A Electrical resistance line constant wire 57 Ω/km @ 20 °C AC withstand voltage (wire - wire) 2,5 kV @ 60 s Power frequency withstand voltage (wire - acket) min. operating temperature (static) 40 °C Max. operating temperature (fixed) 80 °C / 90 °C @ 10000 h Operation Operating temperature min. (dynamic) Operating temperature max. (dynamic) Bending resistance Elec 60332-2-2 UL 1581 § 1090 UL 1581 § 1100 FT2 chemical resistance Good, application-related testing Oil resistance Good, application-related testing Oil resistance Good, application-related testing Ending radius (fixed) 5 x Outer diameter Bending radius (dynamic) 10 x Outer diameter Travel speed (C-track) 10 Mio. @ 25 °C No. of torsion cycles ± 180 °/m	Conductor type (wire)	strand class 6
Current load capacity (standard) Current load capacity min. wire 4.8 A Electrical resistance line constant wire 57 Ω/km @ 20 °C AC withstand voltage (wire - wire) 2,5 kV @ 60 s Power frequency withstand voltage (wire - lacket) Min. operating temperature (static) 40 °C Max. operating temperature (fixed) 80 °C / 90 °C @ 10000 h Operation Operating temperature min. (dynamic) Operating temperature max. (dynamic) Elec 60332-2-2 UL 1581 § 1090 UL 1581 § 1100 FT2 chemical resistance Good, application-related testing Gasoline resistance Good, application-related testing Oil resistance Good, application-related testing Bending radius (fixed) 5 x Outer diameter Travel speed (C-track) No. of torsion cycles ± 180 °/m	Traversing distance (C-track)	10 m @ 25 °C horizontal
Current load capacity min. wire 4,8 A Electrical resistance line constant wire 57 Ω/km @ 20 °C AC withstand voltage (wire - wire) 2,5 kV @ 60 s Power frequency withstand voltage (wire - iacket) Min. operating temperature (static) 40 °C Max. operating temperature (fixed) 80 °C / 90 °C @ 10000 h Operation Operating temperature min. (dynamic) 25 °C Operating temperature max. (dynamic) 80 °C / 90 °C @ 10000 h Operation Flame resistance IEC 60332-2-2 UL 1581 § 1090 UL 1581 § 1100 FT2 chemical resistance Good, application-related testing Gasoline resistance Good, application-related testing Oil resistance Good, application-related testing DIN EN 60811-404 Bending radius (fixed) 5 x Outer diameter Flamel radius (dynamic) 10 x Outer diameter Travel speed (C-track) No. of torsion cycles ± 180 °/m	Nominal voltage AC max.	300 V
Electrical resistance line constant wire 57 Ω/km @ 20 °C AC withstand voltage (wire - wire) 2.5 kV @ 60 s Power frequency withstand voltage (wire - iacket) 2.5 kV @ 60 s Min. operating temperature (static) -40 °C Max. operating temperature (fixed) 80 °C / 90 °C @ 10000 h Operation Operating temperature min. (dynamic) -25 °C Operating temperature max. (dynamic) 80 °C / 90 °C @ 10000 h Operation Flame resistance IEC 60332-2-2 UL 1581 § 1090 UL 1581 § 1100 FT2 chemical resistance Good, application-related testing Gasoline resistance Good, application-related testing Oil resistance Good, application-related testing DIN EN 60811-404 Bending radius (fixed) 5 x Outer diameter Bending radius (dynamic) 10 x Outer diameter Travel speed (C-track) 10 Mio. @ 25 °C No. of torsion cycles 2 Mio. Torsion stress ± 180 °/m	Current load capacity (standard)	to DIN VDE 0298-4
AC withstand voltage (wire - wire) 2,5 kV @ 60 s Power frequency withstand voltage (wire - iacket) Min. operating temperature (static) 40 °C Max. operating temperature (fixed) 80 °C / 90 °C @ 10000 h Operation Operating temperature min. (dynamic) -25 °C Operating temperature max. (dynamic) 80 °C / 90 °C @ 10000 h Operation Flame resistance IEC 60332-2-2 UL 1581 § 1090 UL 1581 § 1100 FT2 chemical resistance Good, application-related testing Gasoline resistance Good, application-related testing Oil resistance Good, application-related testing DIN EN 60811-404 Bending radius (fixed) 5 x Outer diameter Bending radius (dynamic) 10 x Outer diameter Travel speed (C-track) 10 Mio. @ 25 °C No. of torsion cycles ± 180 °/m	Current load capacity min. wire	4,8 A
Power frequency withstand voltage (wire - jacket) Min. operating temperature (static) Max. operating temperature (fixed) More of temperature min. (dynamic) Operating temperature min. (dynamic) Operating temperature max. (dynamic) Operating temperature max. (dynamic) Bo °C / 90 °C @ 10000 h Operation Flame resistance IEC 60332-2-2 UL 1581 § 1090 UL 1581 § 1100 FT2 Chemical resistance Good, application-related testing Gasoline resistance Good, application-related testing Oil resistance Good, application-related testing DIN EN 60811-404 Bending radius (fixed) 5 × Outer diameter Bending radius (dynamic) 10 × Outer diameter Travel speed (C-track) 10 Mio. @ 25 °C No. of torsion cycles ± 180 °/m	Electrical resistance line constant wire	57 Ω/km @ 20 °C
Min. operating temperature (static) Max. operating temperature (fixed) Max. operation (fixed) Max.	AC withstand voltage (wire - wire)	2,5 kV @ 60 s
Max. operating temperature (fixed) Operating temperature min. (dynamic) -25 °C Operating temperature max. (dynamic) 80 °C / 90 °C @ 10000 h Operation Flame resistance IEC 60332-2-2 UL 1581 § 1090 UL 1581 § 1100 FT2 Chemical resistance Good, application-related testing Gasoline resistance Good, application-related testing Oil resistance Good, application-related testing DIN EN 60811-404 Bending radius (fixed) 5 x Outer diameter Bending radius (dynamic) 10 x Outer diameter Travel speed (C-track) No. of torsion cycles ± 180 °/m	Power frequency withstand voltage (wire - jacket)	2,5 kV @ 60 s
Operating temperature min. (dynamic) Operating temperature max. (dynamic) 80 °C / 90 °C @ 10000 h Operation Flame resistance IEC 60332-2-2 UL 1581 § 1090 UL 1581 § 1100 FT2 chemical resistance Good, application-related testing Gasoline resistance Good, application-related testing Oil resistance Good, application-related testing DIN EN 60811-404 Bending radius (fixed) 5 x Outer diameter Bending radius (dynamic) 10 x Outer diameter Travel speed (C-track) 10 Mio. @ 25 °C No. of torsion cycles ± 180 °/m	Min. operating temperature (static)	-40 °C
Operating temperature max. (dynamic) 80 °C / 90 °C @ 10000 h Operation Flame resistance IEC 60332-2-2 UL 1581 § 1090 UL 1581 § 1100 FT2 chemical resistance Good, application-related testing Gasoline resistance Good, application-related testing Oil resistance Good, application-related testing DIN EN 60811-404 Bending radius (fixed) 5 x Outer diameter Bending radius (dynamic) 10 x Outer diameter Travel speed (C-track) 10 Mio. @ 25 °C No. of torsion cycles ± 180 °/m	Max. operating temperature (fixed)	80 °C / 90 °C @ 10000 h Operation
Flame resistance IEC 60332-2-2 UL 1581 § 1090 UL 1581 § 1100 FT2 chemical resistance Good, application-related testing Gasoline resistance Good, application-related testing Oil resistance Good, application-related testing Oil resistance Good, application-related testing DIN EN 60811-404 Bending radius (fixed) 5 x Outer diameter Bending radius (dynamic) 10 x Outer diameter Travel speed (C-track) 10 Mio. @ 25 °C No. of torsion cycles 2 Mio. Torsion stress ± 180 °/m	Operating temperature min. (dynamic)	-25 °C
Chemical resistance Good, application-related testing Gasoline resistance Good, application-related testing Oil resistance Good, application-related testing DIN EN 60811-404 Bending radius (fixed) 5 x Outer diameter Bending radius (dynamic) 10 x Outer diameter Travel speed (C-track) 10 Mio. @ 25 °C No. of torsion cycles 2 Mio. Torsion stress ± 180 °/m	Operating temperature max. (dynamic)	80 °C / 90 °C @ 10000 h Operation
Gasoline resistance Good, application-related testing Oil resistance Good, application-related testing DIN EN 60811-404 Bending radius (fixed) 5 x Outer diameter Bending radius (dynamic) 10 x Outer diameter Travel speed (C-track) 10 Mio. @ 25 °C No. of torsion cycles 2 Mio. Torsion stress ± 180 °/m	Flame resistance	IEC 60332-2-2 UL 1581 § 1090 UL 1581 § 1100 FT2
Oil resistance Good, application-related testing DIN EN 60811-404 Bending radius (fixed) 5 x Outer diameter Bending radius (dynamic) 10 x Outer diameter Travel speed (C-track) 10 Mio. @ 25 °C No. of torsion cycles 2 Mio. Torsion stress ± 180 °/m	chemical resistance	Good, application-related testing
Bending radius (fixed) 5 x Outer diameter Bending radius (dynamic) 10 x Outer diameter Travel speed (C-track) 10 Mio. @ 25 °C No. of torsion cycles 2 Mio. Torsion stress ± 180 °/m	Gasoline resistance	Good, application-related testing
Bending radius (dynamic) 10 x Outer diameter Travel speed (C-track) 10 Mio. @ 25 °C No. of torsion cycles 2 Mio. Torsion stress ± 180 °/m	Oil resistance	Good, application-related testing DIN EN 60811-404
Travel speed (C-track) 10 Mio. @ 25 °C No. of torsion cycles 2 Mio. Torsion stress ± 180 °/m	Bending radius (fixed)	5 x Outer diameter
No. of torsion cycles 2 Mio. Torsion stress ± 180 °/m	Bending radius (dynamic)	10 x Outer diameter
Torsion stress ± 180 °/m	Travel speed (C-track)	10 Mio. @ 25 °C
	No. of torsion cycles	2 Mio.
Torsion speed 35 cycles/min	Torsion stress	± 180 °/m
	Torsion speed	35 cycles/min