

M8 female 0° A-cod. with cable

PUR 4x0.25 bk UL/CSA 25m

⚠ NOTICE ⚠ PRODUCT IS DISCONTINUED. PLEASE HAVE A LOOK AT THE ALTERNATIVE PRODUCTS.

Female straight

M8, 4-pole

Art-No. 7005 - M8 Lite - (plastic hexagonal screw) on request

with cable sleeves

Plastic housings with good resistance against chemicals and oils.

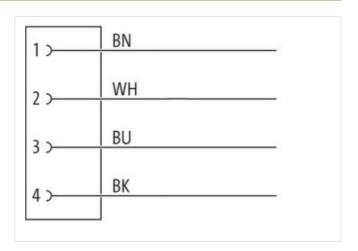
The resistance to aggressive media should be individually tested for your application. Further details on request.

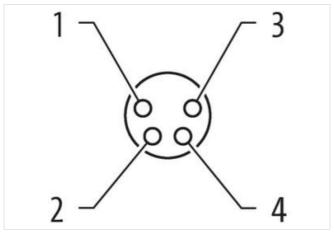
Further cable lengths on request.

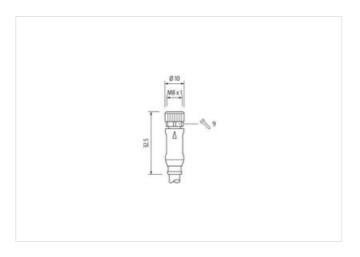
Link to Product

Illustration









Product may differ from Image













stay connected

Cable length	25 m
Side 1	
Tightening torque	0,4 Nm
Mounting method	inserted, screwed
Coating contact	gold plated
Family construction form	M8
Thread	M8 x 1
suitable for corrugated tube (internal Ø)	6,5 mm
Material contact	Copper alloy
Material	PUR
No. of poles	4
Width across flats	SW9
Degree of protection (EN IEC 60529)	IP65, IP66K, IP67
Side 2	
Stripping length (jacket)	20 mm
Coating contact	gold plated
Commercial data	
ECLASS-6.0	27279218
ECLASS-6.1	27279218
ECLASS-0.1	27279218
ECLASS-8.0	27279218
ECLASS-9.0	27060311
ECLASS-10.1	27060311
ECLASS-11.1	27060311
ECLASS-12.0	27060311
ETIM-5.0	EC001855
customs tariff number	85444290
GTIN	4048879327367
Packaging unit	1
Electrical data Supply	
Electrical data Supply	1 50 V
Electrical data Supply Operating voltage AC max.	
Electrical data Supply	50 V
Coperating voltage AC max. Operating voltage DC max.	50 V 60 V
Electrical data Supply Operating voltage AC max. Operating voltage DC max. Operating voltage AC (UL-listed)	50 V 60 V 30 V
Coperating voltage AC max. Operating voltage DC max. Operating voltage AC (UL-listed) Operating voltage DC (UL-listed)	50 V 60 V 30 V 30 V
Electrical data Supply Operating voltage AC max. Operating voltage DC max. Operating voltage AC (UL-listed) Operating voltage DC (UL-listed) Current operating per contact max. Diagnostics	50 V 60 V 30 V 30 V 4 A
Electrical data Supply Operating voltage AC max. Operating voltage DC max. Operating voltage AC (UL-listed) Operating voltage DC (UL-listed) Current operating per contact max. Diagnostics Status indication LED	50 V 60 V 30 V 30 V
Electrical data Supply Operating voltage AC max. Operating voltage DC max. Operating voltage AC (UL-listed) Operating voltage DC (UL-listed) Current operating per contact max. Diagnostics Status indication LED Installation Connection	50 V 60 V 30 V 30 V 4 A
Electrical data Supply Operating voltage AC max. Operating voltage DC max. Operating voltage AC (UL-listed) Operating voltage DC (UL-listed) Current operating per contact max. Diagnostics Status indication LED Installation Connection Stripping length (jacket)	50 V 60 V 30 V 30 V 4 A
Electrical data Supply Operating voltage AC max. Operating voltage DC max. Operating voltage AC (UL-listed) Operating voltage DC (UL-listed) Current operating per contact max. Diagnostics Status indication LED Installation Connection Stripping length (jacket) Mounting set	50 V 60 V 30 V 30 V 4 A
Electrical data Supply Operating voltage AC max. Operating voltage DC max. Operating voltage AC (UL-listed) Operating voltage DC (UL-listed) Current operating per contact max. Diagnostics Status indication LED Installation Connection Stripping length (jacket) Mounting set Device protection Electrical	50 V 60 V 30 V 30 V 4 A no 20 mm M8 x 1
Electrical data Supply Operating voltage AC max. Operating voltage DC max. Operating voltage AC (UL-listed) Operating voltage DC (UL-listed) Current operating per contact max. Diagnostics Status indication LED Installation Connection Stripping length (jacket) Mounting set Device protection Electrical Additional condition protection degree	50 V 60 V 30 V 30 V 4 A no 20 mm M8 x 1
Electrical data Supply Operating voltage AC max. Operating voltage DC max. Operating voltage AC (UL-listed) Operating voltage DC (UL-listed) Current operating per contact max. Diagnostics Status indication LED Installation Connection Stripping length (jacket) Mounting set Device protection Electrical Additional condition protection degree Pollution Degree	50 V 60 V 30 V 30 V 4 A no 20 mm M8 x 1 inserted, screwed 3
Electrical data Supply Operating voltage AC max. Operating voltage DC max. Operating voltage AC (UL-listed) Operating voltage DC (UL-listed) Current operating per contact max. Diagnostics Status indication LED Installation Connection Stripping length (jacket) Mounting set Device protection Electrical Additional condition protection degree Pollution Degree Rated surge voltage	50 V 60 V 30 V 30 V 4 A no 20 mm M8 x 1 inserted, screwed 3 1,5 kV
Electrical data Supply Operating voltage AC max. Operating voltage DC max. Operating voltage AC (UL-listed) Operating voltage DC (UL-listed) Current operating per contact max. Diagnostics Status indication LED Installation Connection Stripping length (jacket) Mounting set Device protection Electrical Additional condition protection degree Pollution Degree Rated surge voltage Material group (IEC 60664-1)	50 V 60 V 30 V 30 V 4 A no 20 mm M8 x 1 inserted, screwed 3
Electrical data Supply Operating voltage AC max. Operating voltage DC max. Operating voltage AC (UL-listed) Operating voltage DC (UL-listed) Current operating per contact max. Diagnostics Status indication LED Installation Connection Stripping length (jacket) Mounting set Device protection Electrical Additional condition protection degree Pollution Degree Rated surge voltage Material group (IEC 60664-1) Mechanical data Material data	50 V 60 V 30 V 30 V 4 A no 20 mm M8 x 1 inserted, screwed 3 1,5 kV
Electrical data Supply Operating voltage AC max. Operating voltage DC max. Operating voltage DC (UL-listed) Operating voltage DC (UL-listed) Current operating per contact max. Diagnostics Status indication LED Installation Connection Stripping length (jacket) Mounting set Device protection Electrical Additional condition protection degree Pollution Degree Rated surge voltage Material group (IEC 60664-1) Mechanical data Material data Coating locking	50 V 60 V 30 V 30 V 4 A no 20 mm M8 x 1 inserted, screwed 3 1,5 kV I
Electrical data Supply Operating voltage AC max. Operating voltage DC max. Operating voltage DC (UL-listed) Operating voltage DC (UL-listed) Current operating per contact max. Diagnostics Status indication LED Installation Connection Stripping length (jacket) Mounting set Device protection Electrical Additional condition protection degree Pollution Degree Rated surge voltage Material group (IEC 60664-1) Mechanical data Material data Coating locking Coating of fitting	50 V 60 V 30 V 30 V 4 A no 20 mm M8 x 1 inserted, screwed 3 1,5 kV I
Electrical data Supply Operating voltage AC max. Operating voltage DC max. Operating voltage DC (UL-listed) Operating voltage DC (UL-listed) Current operating per contact max. Diagnostics Status indication LED Installation Connection Stripping length (jacket) Mounting set Device protection Electrical Additional condition protection degree Pollution Degree Rated surge voltage Material group (IEC 60664-1) Mechanical data Material data Coating locking Coating of fitting Material gasket	50 V 60 V 30 V 30 V 4 A no 20 mm M8 x 1 inserted, screwed 3 1,5 kV I Nickeled nickel plated FKM
Electrical data Supply Operating voltage AC max. Operating voltage DC max. Operating voltage DC (UL-listed) Operating voltage DC (UL-listed) Current operating per contact max. Diagnostics Status indication LED Installation Connection Stripping length (jacket) Mounting set Device protection Electrical Additional condition protection degree Pollution Degree Rated surge voltage Material group (IEC 60664-1) Mechanical data Material data Coating locking Coating of fitting	50 V 60 V 30 V 30 V 4 A no 20 mm M8 x 1 inserted, screwed 3 1,5 kV I

The information in this Product-PDF has been compiled with the utmost care. Liability for the correctness completeness and topicality of the information is restricted to gross negligence. Version: 2024-05-20



stay connected

Mechanical data Mounting data	
Mounting method	inserted, screwed, Shaking protection
Environmental characteristics Climatic	
·	-25 °C
Operating temperature min.	
Operating temperature max.	85 °C
Additional condition temperature range	depending on cable quality
Conformity	
Product standard	DIN EN 61076-2-114 (M8)
Installation Cable	
Cable identification	621
Cable Type	2
Jacket Color	black
Type of Certificate	cURus
Amount stranding	1
Stranding	4 wires twisted
wire arrangement	brown, black, blue, white
Cable weigth	32,01 g/m
Material jacket	PUR
Shore hardness jacket	85 ± 5 Shore A
Freedom from ingredients (jacket)	lead-free, cadmium-free, CFC-free, silicone-free
Outer-diameter (jacket)	4,6 mm
Tolerance outer diameter (sheath)	±5%
Material wire insulation	PVC
Amount wires	4
Outer diameter insulation	1,25 mm
Outer diameter tolerance core insulation	±5%
Shore hardness wire insulation	43 ± 5 Shore D
Material properties wire insulation	good machinability
Ingredient freeness wire insulation	lead-free, cadmium-free, CFC-free, silicone-free
Amount strands (wire)	32
Diameter of single wires	0.1 mm
Conductor crosssection (wire)	0,25 mm ²
Material conductor wire	Stranded copper wire, bare
Conductor type (wire)	strand class 6
Traversing distance (C-track)	5 m @ 25 °C horizontal
Travel speed (C-track)	2 Mio. @ 25 °C
Nominal voltage AC max.	300 V
Current load capacity (standard)	to DIN VDE 0298-4
Current load capacity min. wire	3,6 A
Electrical resistance line constant wire	79 Ω/km @ 20 °C
AC withstand voltage (wire - wire)	2 kV @ 60 s
Power frequency withstand voltage (wire -	
jacket)	2 kV @ 60 s
Min. operating temperature (static)	-30 °C
Max. operating temperature (fixed)	80 °C
Operating temperature min. (dynamic)	-5 °C
Operating temperature max. (dynamic)	80 °C
UV resistance	DIN EN ISO 4892-2 A
Flame resistance	IEC 60332-2-2 UL 1581 § 1090 UL 1581 § 1100 FT2
chemical resistance	Good, application-related testing
Gasoline resistance	Good, application-related testing
Oil resistance	Good, application-related testing DIN EN 60811-404



Bending radius (fixed) 10 x Outer diameter

Bending radius (dynamic) 15 x Outer diameter