

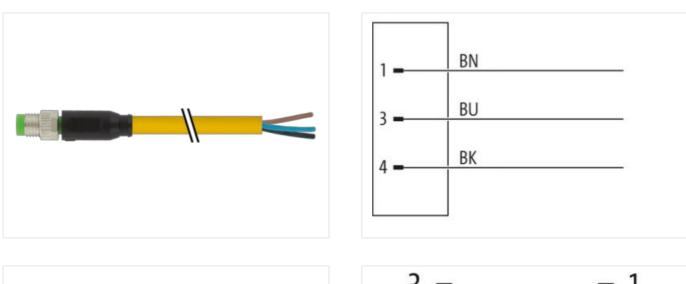
M8 male 0° A-cod. with cable

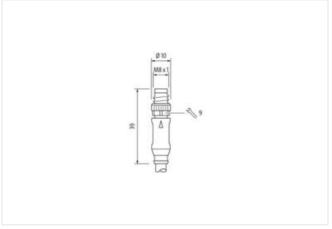
PVC 3x0.25 ye UL/CSA 6.3m

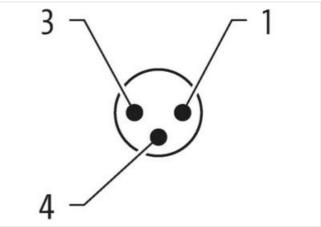
Male straight M8, 3-pole Art-No. 7005 - M8 Lite - (plastic hexagonal screw) on request with cable sleeves Plastic housings with good resistance against chemicals and oils. The resistance to aggressive media should be individually tested for your application. Further details on request. Further cable lengths on request.

Link to Product









Product may differ from Image



6,3 m

0,4 Nm

Cable length

Side 1 Tightening torque

The information in this Product-PDF has been compiled with the utmost care. Liability for the correctness completeness and topicality of the information is restricted to gross negligence. Version: 2024-05-19



| Coating contact | gold plated |
|---|-------------------|
| Family construction form | M8 |
| Thread | M8 x 1 |
| suitable for corrugated tube (internal \emptyset) | 6,5 mm |
| Cable outlet | straight |
| Coding | A |
| Material contact | Copper alloy |
| Material | PUR |
| No. of poles | 3 |
| Width across flats | SW9 |
| Degree of protection (EN IEC 60529) | IP65, IP66K, IP67 |
| Side 2 | |
| Stripping length (jacket) | 20 mm |
| Coating contact | gold plated |
| Family construction form | free cable end |
| Commercial data | |
| ECLASS-6.0 | 27061801 |
| ECLASS-6.1 | 27279218 |
| ECLASS-0.1 ECLASS-7.0 | 27279218 |
| ECLASS-8.0 | 27279218 |
| ECLASS-9.0 | 27060311 |
| ECLASS-10.1 | 27060311 |
| ECLASS-11.1 | 27060311 |
| ECLASS-12.0 | 27060311 |
| ETIM-5.0 | EC001855 |
| customs tariff number | 85444290 |
| GTIN | 4048879906050 |
| Packaging unit | 1 |
| Electrical data Supply | |
| | 50 V |
| Operating voltage AC max. | 50 V 60 V |
| Operating voltage DC max. Operating voltage AC (UL-listed) | 30 V |
| Operating voltage DC (UL-listed) | 30 V |
| Current operating per contact max. | 4 A |
| | 47 |
| Diagnostics | |
| Status indication LED | no |
| Installation Connection | |
| Stripping length (jacket) | 20 mm |
| Mounting set | M8 x 1 |
| Device protection Electrical | |
| Additional condition protection degree | inserted, screwed |
| Pollution Degree | 3 |
| Rated surge voltage | 1,5 kV |
| Material group (IEC 60664-1) | |
| | · |
| Mechanical data Material data | |
| Coating locking | Nickeled |
| Coating of fitting | nickel plated |
| Locking material | Zinc die-casting |
| Material screw connection | Brass |
| Mechanical data Mounting data | |



inserted, screwed, Shaking protection Mounting method Environmental characteristics | Climatic Operating temperature min. -25 °C 85 °C Operating temperature max. Additional condition temperature range depending on cable quality Important installation notes Note on strain relief Protect the connectors by suitable measures from mechanical loads, e.g. by the usage of cable ties. Attention: Observe the permissible bending radii when laying cables, as the IP protection class can be Note on bending radius endangered by excessive bending forces. Conformity Product standard DIN EN 61076-2-104 (M8) Installation | Cable wire arrangement brown, black, blue Cable identification 010 Cable Type 1 Jacket Color yellow Type of Certificate cURus Amount stranding 1 Stranding 3 wires twisted wire arrangement brown, black, blue Cable weigth 29,37 g/m Material jacket PVC Shore hardness jacket 85 ± 5 Shore A Freedom from ingredients (jacket) lead-free, cadmium-free, CFC-free, silicone-free Outer-diameter (jacket) 4.5 mm Tolerance outer diameter (sheath) ±5% Material wire insulation PVC Amount wires 3 1,25 mm Outer diameter insulation Outer diameter tolerance core insulation ±5% Shore hardness wire insulation 45 ± 5 Shore D Material properties wire insulation good machinability Ingredient freeness wire insulation lead-free, cadmium-free, CFC-free, silicone-free Amount strands (wire) 14 Diameter of single wires 0,15 mm Conductor crosssection (wire) 0,25 mm² Material conductor wire Stranded copper wire, bare Conductor type (wire) Strand class 5 Nominal voltage AC max. 300 V Current load capacity (standard) to DIN VDE 0298-4 Current load capacity min. wire 45A Electrical resistance line constant wire 79 Ω/km @ 20 °C AC withstand voltage (wire - wire) 2 kV @ 60 s Power frequency withstand voltage (wire -2 kV @ 60 s jacket) Min. operating temperature (static) -30 °C Max. operating temperature (fixed) 80 °C Operating temperature min. (dynamic) -5 °C Operating temperature max. (dynamic) 80 °C UL 1581 § 1100 FT2 | IEC 60332-2-2 | UL 1581 § 1090 Flame resistance chemical resistance Good, application-related testing Gasoline resistance Good, application-related testing Oil resistance Good, application-related testing | DIN EN 60811-404

The information in this Product-PDF has been compiled with the utmost care.

Liability for the correctness completeness and topicality of the information is restricted to gross negligence. Version: 2024-05-19



Bending radius (fixed) Bending radius (dynamic) 5 x Outer diameter

10 x Outer diameter

The information in this Product-PDF has been compiled with the utmost care. Liability for the correctness completeness and topicality of the information is restricted to gross negligence. Version: 2024-05-19