

M12 male 0° / M8 female 0° A-cod.

PUR 4x0.25 ye UL/CSA+drag ch. 2m

Male straight - female straight

M12 - M8, 4-pole

Art-No. 7005 - M12/M8 Lite - (plastic hexagonal screw) on request

with cable sleeves


Plastic housings with good resistance against chemicals and oils.

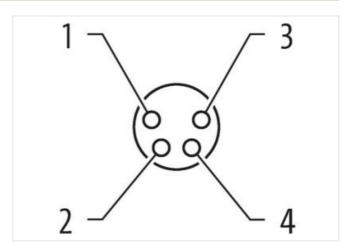
The resistance to aggressive media should be individually tested for your application. Further details on request.

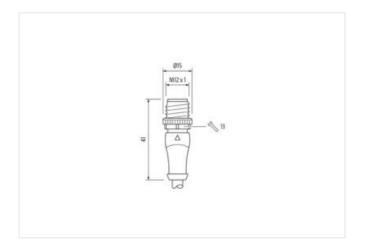
Further cable lengths on request.

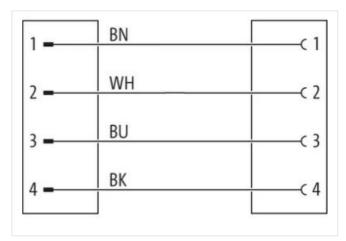
Link to Product

Illustration





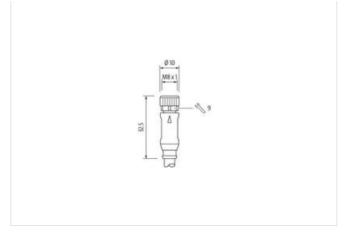






stay connected





Product may differ from Image











Cable length	2 m
Side 1	
Tightening torque	0,6 Nm
Mounting method	inserted, screwed
Family construction form	M12
Thread	M12 x 1
suitable for corrugated tube (internal Ø)	10 mm
Gender	male
Cable outlet	straight
Coding	A
Material contact	Copper alloy
Material	PUR
No. of poles	4
Width across flats	SW13
Degree of protection (EN IEC 60529)	IP65, IP66K, IP67
Side 2	
Tightening torque	0,4 Nm
Mounting method	inserted, screwed
Family construction form	M8
Thread	M8 x 1
Gender	female
suitable for corrugated tube (internal Ø)	6,5 mm
Cable outlet	straight
Coding	Α
Material contact	Copper alloy
Material	PUR
No. of poles	4
Width across flats	SW9
Degree of protection (EN IEC 60529)	IP65, IP66K, IP67
Commercial data	
ECLASS-6.0	27279218
ECLASS-7.0	27279218
ECLASS-8.0	27279218

The information in this Product-PDF has been compiled with the utmost care. Liability for the correctness completeness and topicality of the information is restricted to gross negligence. Version: 2024-06-22



ECLASS-9.0 27060311 ECLASS-10.1 27060311 ECLASS-11.1 27060311 ECLASS-12.0 27060311 ETIM-5.0 EC001855 customs tariff number 85444290 GTIN 4048879162630 Packaging unit Electrical data | Supply Operating voltage AC max. 50 V 60 V Operating voltage DC max. Operating voltage AC (UL-listed) 30 V Operating voltage DC (UL-listed) 30 V Current operating per contact max. 4 A **Diagnostics** Status indication LED no Device protection | Electrical Additional condition protection degree inserted, screwed Pollution Degree 1,5 kV Rated surge voltage Material group (IEC 60664-1) ī Mechanical data | Material data Coating locking Nickeled Coating of fitting nickel plated Material gasket FKM Zinc die-casting Locking material Material screw connection Zinc die-casting Mechanical data | Mounting data Mounting method inserted, screwed, Shaking protection Environmental characteristics | Climatic -25 °C Operating temperature min. 85 °C Operating temperature max. Additional condition temperature range depending on cable quality Important installation notes Note on strain relief Protect the connectors by suitable measures from mechanical loads, e.g. by the usage of cable ties. Attention: Observe the permissible bending radii when laying cables, as the IP protection class can be Note on bending radius endangered by excessive bending forces. Conformity Product standard DIN EN 61076-2-101 (M12), DIN EN 61076-2-104 (M8) Installation | Cable brown, black, blue, white wire arrangement Cable identification 031 Cable Type 3 Jacket Color yellow Type of Certificate cURus Amount stranding Stranding 4 wires twisted brown, black, blue, white wire arrangement Cable weigth 33 g/m

Material jacket

Shore hardness jacket

The information in this Product-PDF has been compiled with the utmost care.

Liability for the correctness completeness and topicality of the information is restricted to gross negligence. Version: 2024-06-22

PUR

90 ± 5 Shore A

Gasoline resistance

Bending radius (fixed)

Travel speed (C-track)

No. of torsion cycles

Torsion stress

Torsion speed

Bending radius (dynamic)

No. of bending cycles (C-track)

Traversing distance (C-track)

Oil resistance



Freedom from ingredients (jacket)	lead-free, cadmium-free, CFC-free, halogen-free, silicone-free	
Outer-diameter (jacket)	4,5 mm	
Tolerance outer diameter (sheath)	±5%	
Material wire insulation	PP	
Amount wires	4	
Outer diameter insulation	1,25 mm	
Outer diameter tolerance core insulation	±5%	
Shore hardness wire insulation	70 ± 5 Shore D	
Ingredient freeness wire insulation	lead-free, cadmium-free, CFC-free, halogen-free, silicone-free	
Amount strands (wire)	32	
Diameter of single wires	0,1 mm	
Conductor crosssection (wire)	0,25 mm²	
Material conductor wire	Stranded copper wire, bare	
Conductor type (wire)	strand class 6	
Nominal voltage AC max.	300 V	
Current load capacity (standard)	to DIN VDE 0298-4	
Current load capacity min. wire	3,6 A	
Electrical resistance line constant wire	79 Ω/km @ 20 °C	
AC withstand voltage (wire - wire)	2,5 kV @ 60 s	
Power frequency withstand voltage (wire - jacket)	2,5 kV @ 60 s	
Min. operating temperature (static)	-40 °C	
Max. operating temperature (fixed)	80 °C / 90 °C @ 10000 h Operation	
Operating temperature min. (dynamic)	-25 °C	
Operating temperature max. (dynamic)	80 °C / 90 °C @ 10000 h Operation	
Flame resistance	UL 1581 § 1100 FT2 IEC 60332-2-2 UL 1581 § 1090	
chemical resistance	Good, application-related testing	

Good, application-related testing

5 x Outer diameter

10 x Outer diameter

10 m @ 25 °C | horizontal

10 Mio. @ 25 °C

3 m/s @ 25 °C

2 Mio.

 \pm 180 °/m

35 cycles/min

Good, application-related testing | DIN EN 60811-404