

MSUD valve plug A-18mm with cable

PUR 3x0.75 bk UL/CSA+drag ch. 3m

MSUD Form A (18 mm) 110 V AC/DC ±10% LED and suppression

Further cable lengths on request.

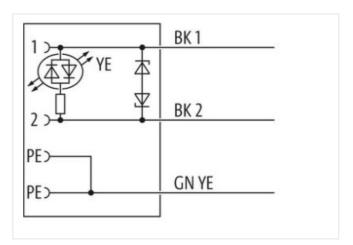
Plastic housings with good resistance against chemicals and oils.

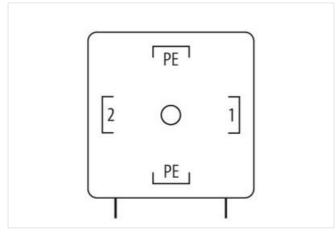
The resistance to aggressive media should be individually tested for your application. Further details on request.

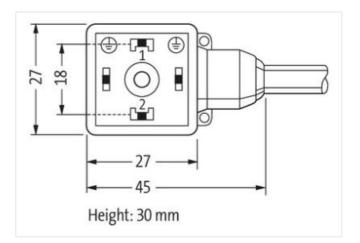
Link to Product

Illustration









Product may differ from Image











Cable length

3 m

Side 1

Tightening torque

0,4 Nm

The information in this Product-PDF has been compiled with the utmost care.

Liability for the correctness completeness and topicality of the information is restricted to gross negligence. Version: 2024-06-23



Mounting method inserted, screwed Family construction form MSUD A Thread МЗ Material PBT Degree of protection (EN IEC 60529) IP67 Commercial data ECLASS-6.0 27279218 ECLASS-7.0 27279218 ECLASS-8.0 27279218 ECLASS-9.0 27060311 ECLASS-10.1 27060312 ECLASS-11.1 27060312 ECLASS-12.0 27060312 ETIM-5.0 EC001855 85444290 customs tariff number GTIN 4048879192927 Packaging unit Electrical data Drop-out delay time max. 20 ms Electrical data | Supply Operating voltage AC 110 V 99 V Operating voltage AC min. Operating voltage AC max. 121 V Operating voltage DC 110 V Operating voltage DC min. 99 V Operating voltage DC max. 121 V Cut-off peak voltage max. 250 V Current operating per contact max. 4 A Installation | Connection МЗ Mounting set Device protection | Electrical Additional condition protection degree inserted, screwed Pollution Degree 3 Mechanical data | Material data Coating of fitting verzinkt Color housing black Material housing Plastic Material screw connection Steel Mechanical data | Mounting data Mounting method inserted, screwed **Environmental characteristics | Climatic** Operating temperature min. -25 °C 85 °C Operating temperature max. Additional condition temperature range depending on cable quality Important installation notes Protect the connectors by suitable measures from mechanical loads, e.g. by the usage of cable ties. Note on strain relief Attention: Observe the permissible bending radii when laying cables, as the IP protection class can be Note on bending radius endangered by excessive bending forces. Installation | Cable wire arrangement black 1, black 2, green-yellow

Cable identification

The information in this Product-PDF has been compiled with the utmost care.

Liability for the correctness completeness and topicality of the information is restricted to gross negligence. Version: 2024-06-23

636



stay connected

3
white (isolation black)
black
cURus
1
3 wires twisted
black 1, black 2, green-yellow
56,1 g/m
PUR
90 ± 5 Shore A
lead-free, cadmium-free, CFC-free, halogen-free, silicone-free
5,9 mm
±5%
PP
3
1,85 mm
±5%
70 ± 5 Shore D
lead-free, cadmium-free, CFC-free, halogen-free, silicone-free
white (isolation black)
42
0,15 mm
0,75 mm²
Stranded copper wire, bare
strand class 6
300 V
to DIN VDE 0298-4
12 A
26 Ω/km @ 20 °C
2,5 kV @ 60 s
2,5 kV @ 60 s
-40 °C
80 °C / 90 °C @ 10000 h Operation
-25 °C
80 °C / 90 °C @ 10000 h Operation
DIN EN ISO 4892-2 A
IEC 60332-2-2 UL 1581 § 1100 FT2 UL 1581 § 1090
Good, application-related testing
Good, application-related testing
Good, application-related testing DIN EN 60811-404
5 x Outer diameter
10 x Outer diameter
10 Mio. @ 25 °C
10 m @ 25 °C horizontal
3 m/s @ 25 °C
2 Mio.
± 180 °/m